

VOTERS IN THE 2020 ELECTION NATIONAL SURVEY RESULTS

About the Survey

Total N=15,200 registered voters (+/- 0.8%)

- Representative samples: Latino, African American, AAPI, Native American and White voters
- State samples: AZ, CA, CO, FL, GA, MI, NC, NV, OH, PA, TX, WI

Field Dates: October 23 - November 2, 2020

- Screen already voted, certain voted
- Blended sample, 68% online, 32% live telephone interviews
- Language according to respondent preference: English, Spanish, Chinese Mandarin, Chinese Cantonese, Korean, Tagalog, Vietnamese, Hmong

Full Methods Statement on ElectionEve2020.com

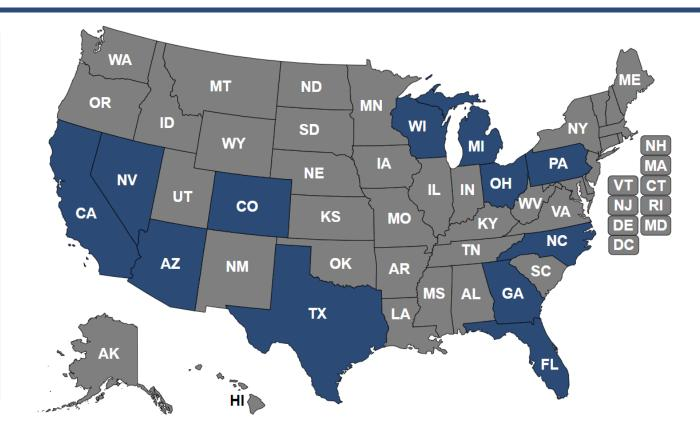


National Survey and State Oversamples

National 50-State Total

Total n=15,200 (+ 0.8%)

- Latino n=5,300 (± 1.4%)
- Black n=4,100 (<u>+</u> 1.5%)
- AAPI n=1,700 (<u>+</u> 2.4%)
- American Indian n=1,300 (<u>+</u> 2.7%)
- White n=2,800 (+ 1.9%)





Battleground States Oversampled

12 State Samples		Latino	Black	AAPI	American Indian	White
Total n=10,300	State Samples Total N	4,800	3,600		300	1,500
10tai 11=10,300	State Samples MOE	+/- 4.9%	+/- 4.9%		+/- 5.6%	+/- 5.6%
National samples were	Arizona	400			300	
collected in states not	California	400				
represented in the state	Colorado	400				
by state data collection.	Florida	800	400			300
.,		(+/- 3.5%)				
C	Georgia	400	400			300
State samples of n=400	Ohio		400			
carry +/- 4.9% margin of	Michigan	400	400			
error for each group,	North Carolina	400	400			300
while samples of 300 in	Nevada	400	400			
a state have a margin of	Pennsylvania	400	400			300
error of +/- 5.6%.	Texas	400	400			300

400

400



Wisconsin

What can we say about the current state of play?

If Vote-Counting stopped at this moment, VP Joseph Biden would become president-elect. Naturally, all votes can and must be counted.

Further counting may flip either/both Georgia and North Carolina to Biden, or Nevada to Trump, though our focus is on the upper Midwest.

If current counts hold, Pennsylvania becomes non-determinative.

VP Joe Biden will win the popular vote, with a margin likely to be significantly larger than Secretary Clinton's four years ago.



Where did voters-of-color make a difference?

- Normally--We share the states where minority voters may have provided the margin of victory:
 - Meaning, had that group merely voted 50/50, the outcome would be reversed;

Arizona (Pres and Senate), Colorado (Pres and Senate), Florida, Michigan, New Mexico (Senate), Nevada, Wisconsin;

Potentially Pennsylvania, Georgia, North Carolina;



POC Voter Growth by State:

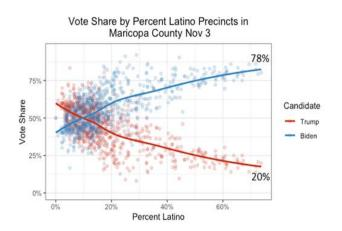
- Nevada:
- Latino 246,000
- Black 133,000
- AAPI 105,000
- American Indian: 9,000
- Arizona:
- Latino 697,000
- Black 149,000
- American Indian 61,000
- AAPI 30,000

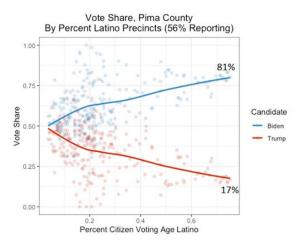
- Wisconsin:
- Latino: 135,000
- Black: 130,000
- > AAPI: 60,000
- American Indian: 12,000
- Michigan:
- Latino: 120,000
- Black: 615,000
- > AAPI: 60,000
- American Indian: 10,000



Litigating the Size and Two-Party Vote

- In the coming weeks, precinct-level analysis will provide us a better estimate of actual two-party vote and impact.
- A quick glance at Arizona suggests profound impact of Latinos on those key races.



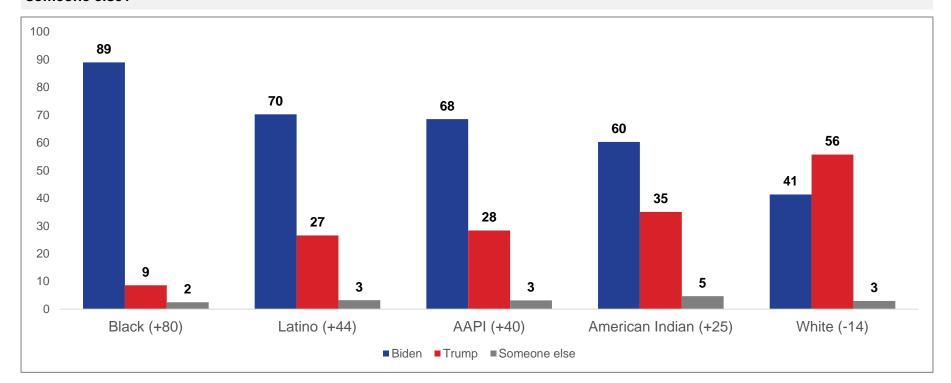




2020 VOTE CHOICE

Presidential Vote by Race

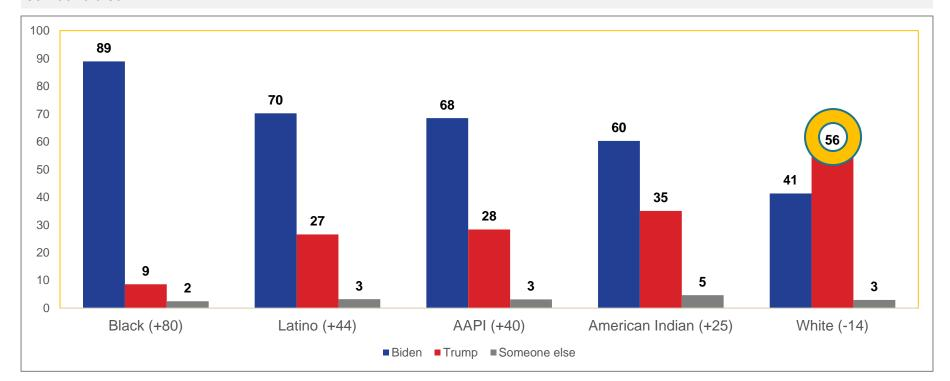
In the election for President, did you vote for the Democratic candidate Joe Biden, Republican candidate Donald Trump or someone else?





Presidential Vote by Race

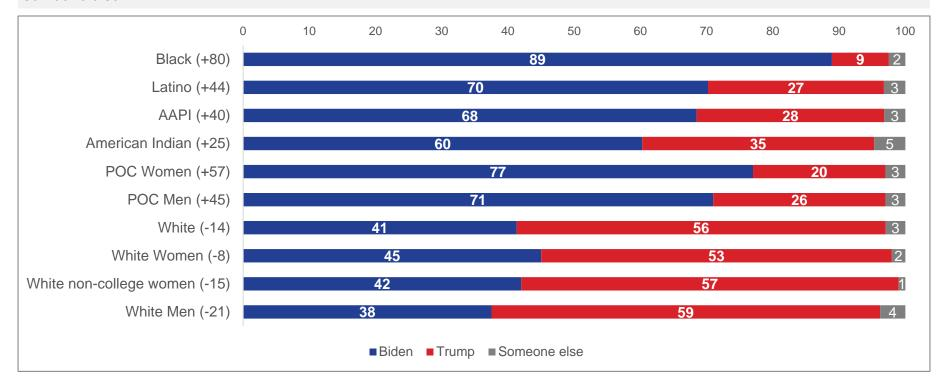
In the election for President, did you vote for the Democratic candidate Joe Biden, Republican candidate Donald Trump or someone else?





Presidential Vote by Group

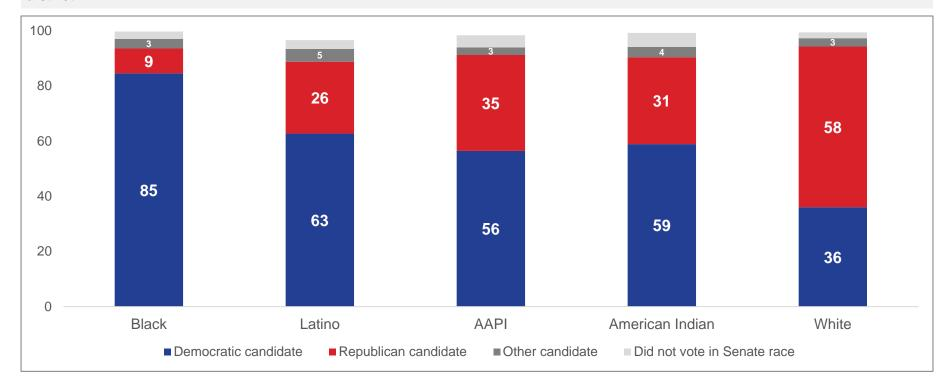
In the election for President, did you vote for the Democratic candidate Joe Biden, Republican candidate Donald Trump or someone else?





House Vote by Race

In the election for U.S. House of Representatives, did you vote for the Democratic candidate or the Republican candidate in your district?



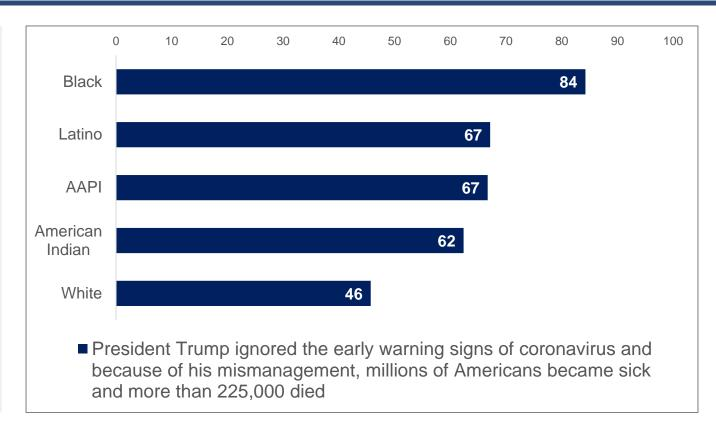


REFERENDUM ON TRUMP

Referendum on Donald Trump - COVID

Overwhelmingly, voters say that Trump ignored the early warning signs of Coronavirus.

67% of voters see COVID a threat and support a national mandate to wear masks in public.

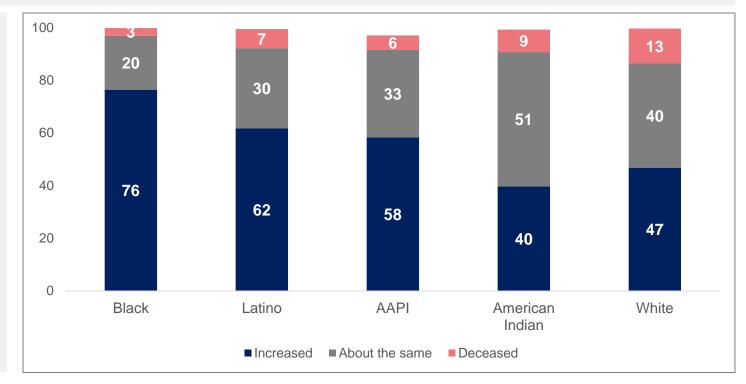




Racial Division

Over the past four years, do you think racism and discrimination against your community/racial and ethnic minorites has increased, stayed about the same, or decreased?

82% of voters see the rise of violent white supremacist groups as a real threat to their communities.





Issue Priorities

Across racial groups, there is broad agreement on most important issues.

	Latino	Black	AAPI	American Indian	White
Coronavirus pandemic	55	55	58	45	48
Jobs and economy	41	34	44	37	40
Health care costs	32	26	37	27	28
Discrimination and racial justice	19	37	16	21	11
5 th ranked issue	Police brutality/ Police reform 18	Police brutality/ police reform 30	Medicare and Social Security 14	Medicare and Social Security 19	Medicare and Social Security 23

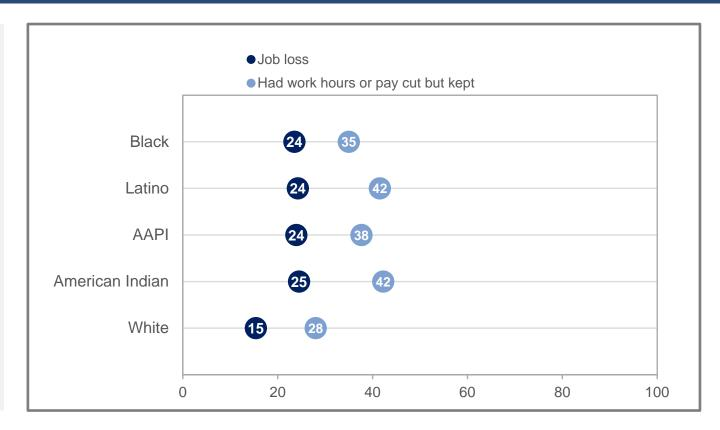


2020 ELECTION AMID THE COVID CRISIS

COVID Economic Impact

Mass economic loss:

- * POC households have been primarily impacted due to lost work or income (lay off, pay cut, closing their business) as a result of the pandemic.
- * Nearly 1 on 4 voters are currently unemployed and looking for work



Prevalence and Proximity to COVID

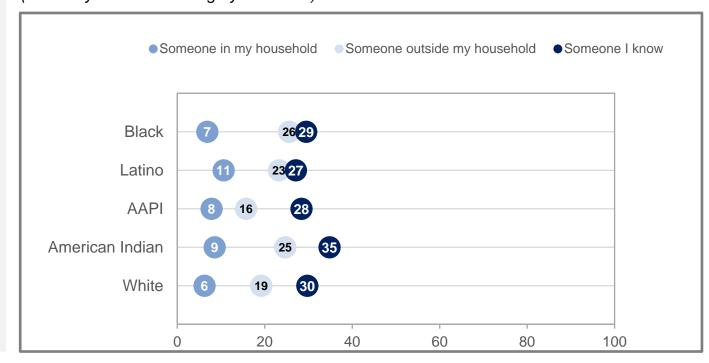
About one in ten of households report at *least* one person in the home contracted coronavirus.

One in four have one or more friends or acquaintances who have/had it.

One in five have family members, outside the household, who have gotten coronavirus.

Note: these are not mutually exclusive categories.

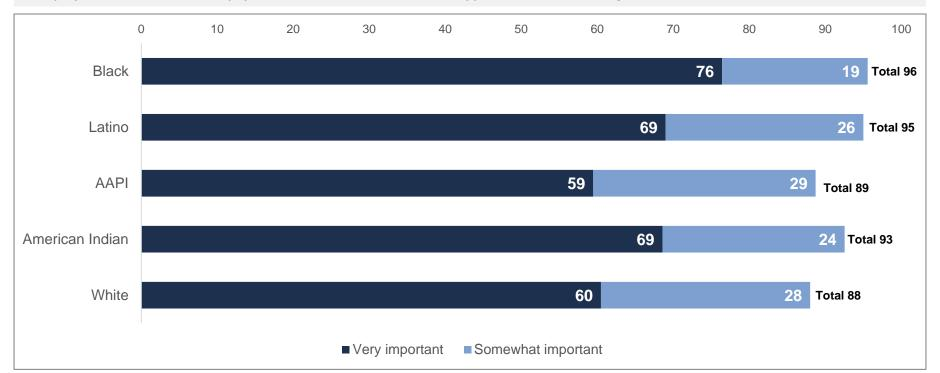
Have you or a family member or friend become ill due to the coronavirus? (Percent yes for each category illustrated)





Strong Support for Economic Stimulus

How important is it to you that the next Congress pass a comprehensive stimulus bill with over 2 trillion dollars in additional funding for unemployment benefits, stimulus payments, small business loans, and support for state and local government.

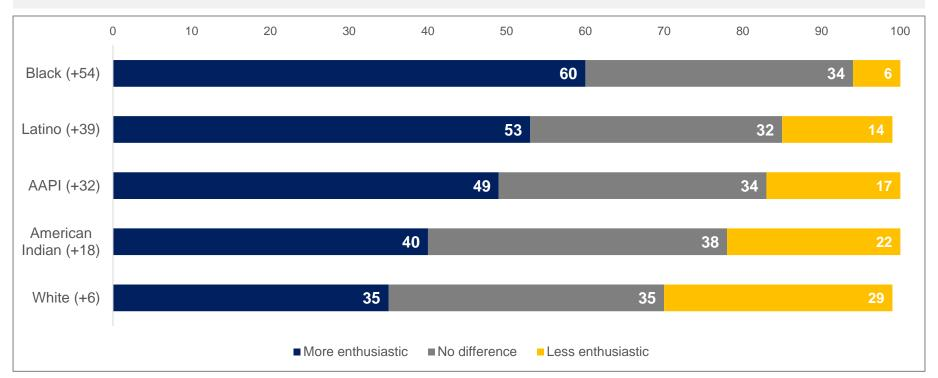




TURNOUT AND MOBILIZATION

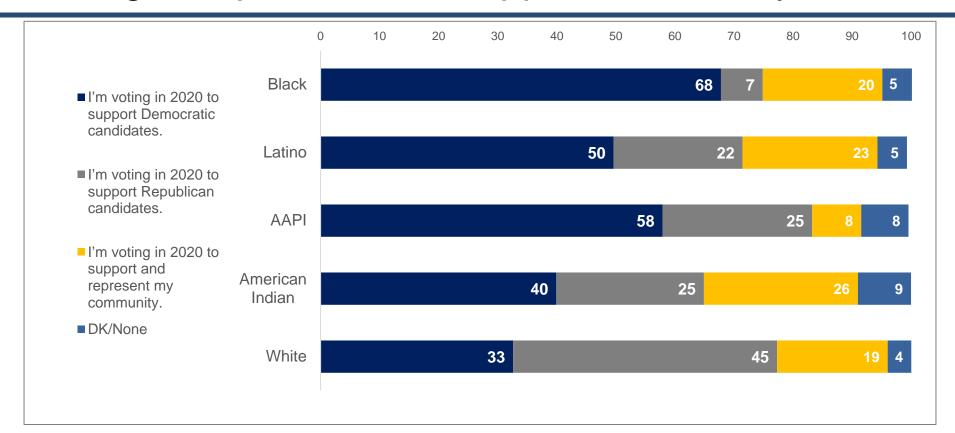
Enthusiasm over Woman of Color as VP

Did Joe Biden's selection of Kamala Harris as his running mate make you more or less enthusiastic about voting for him, or did it not make a difference?





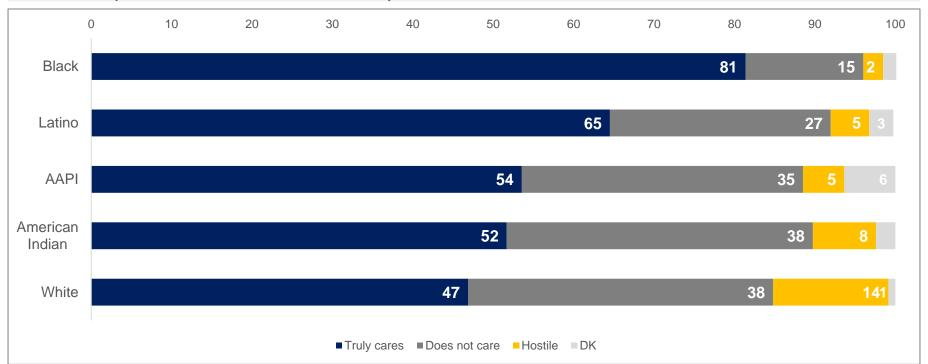
Voting to represent and support community





Perceptions of Candidates

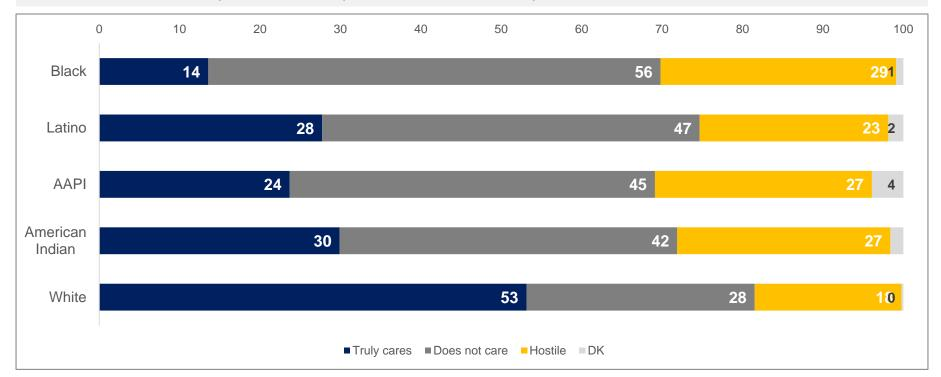
Thinking about the 2020 presidential campaign, would you say that Joe Biden truly cares about voters like you, that Joe Biden does not care too much about voters like you, or Joe Biden is hostile towards voters like you?





Perceptions of Candidates

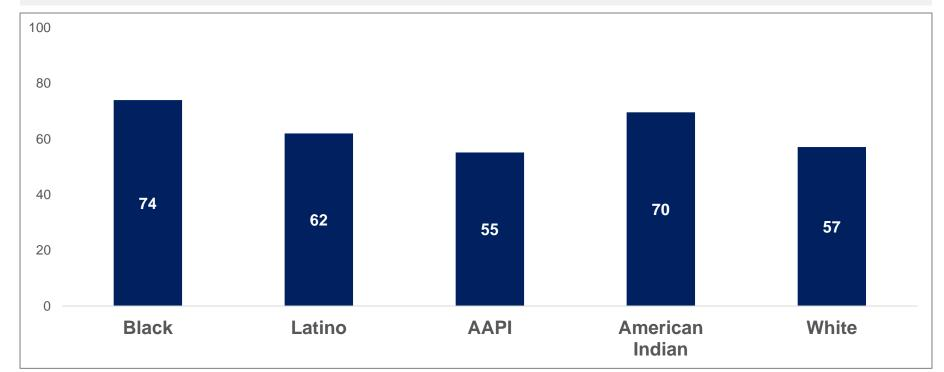
Thinking about the 2020 presidential campaign, would you say that Donald Trump truly cares about voters like you, that Donald Trump does not care too much about voters like you, or Donald Trump is hostile towards voters like you?





Self mobilization

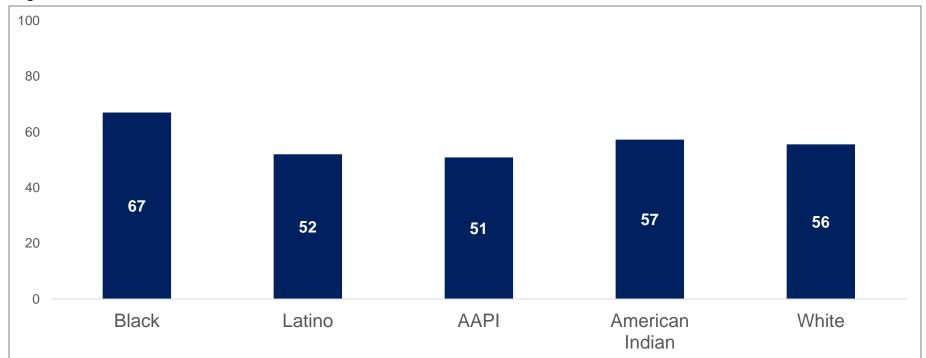
Encourage your friends or family to register or vote





Voter Outreach and Contact

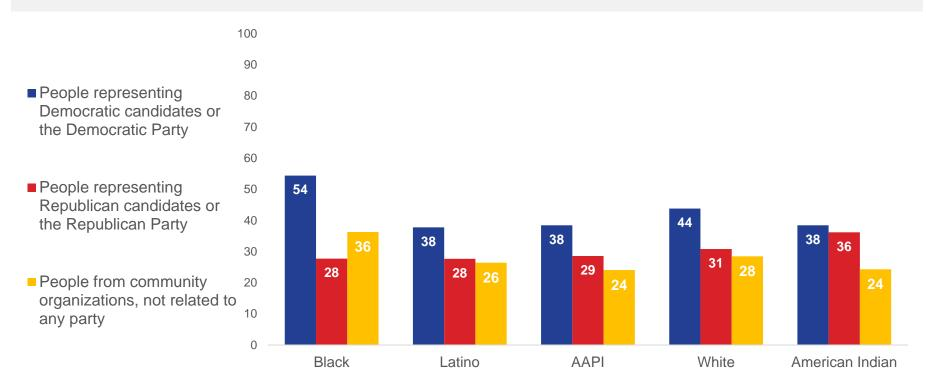
Over the past few months, did anyone from a campaign, political party, or a community organization contact you to ask you to vote, or register to vote?





Voter Outreach and Contact

Who was it that asked you to vote, or to register and vote?

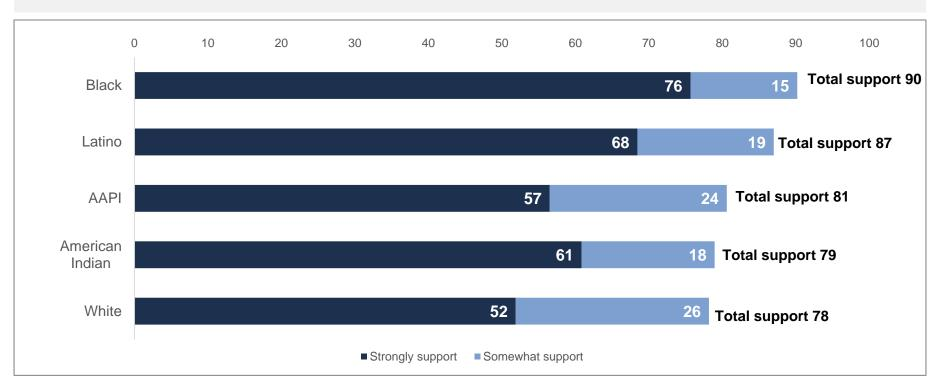




2021 AGENDA

Immediate Action – End Family Separations

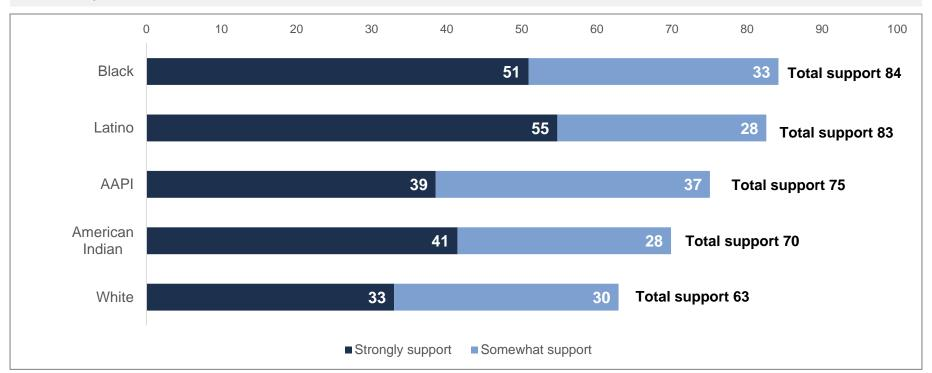
We should end the policy of separating immigrant children from their parents at the border.





Support for Path to Citizenship Holds Strong

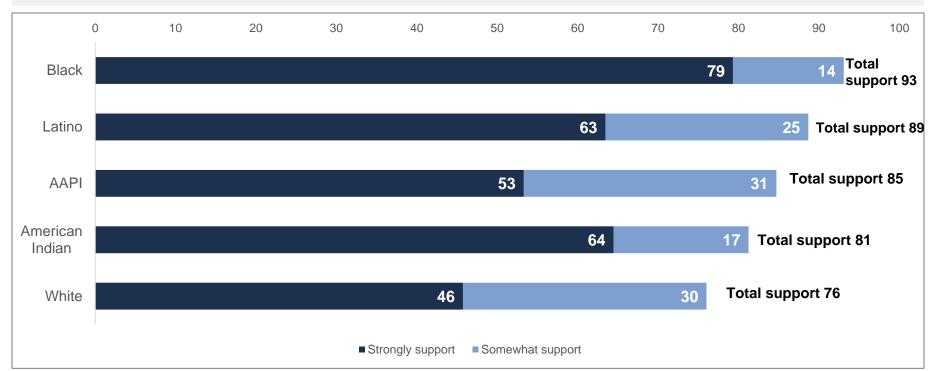
We should reward undocumented immigrants who have risked their lives as essential workers during the pandemic with the opportunity to apply for citizenship in America.





Strong Support for Police Reform

Police need to be held accountable for their actions when they kill or abuse people. We should get rid of laws that make it hard to prosecute police officers, so they face justice like everyone else.





Takeaways

1. Incredible consensus on national priorities

COVID dominates as top-of-mind issue, as does health care and the economic impact of the pandemic.


2. Clear racial polarization of the electorate.

That polarization notwithstanding, oddly high levels of white agreement on key issues

3. COVID continues to disproportionately impact communities of color.


- 4. The white vote has not moved from four years ago.
- White women are not a Democratic constituency group
- 5. Gender, geography, and national origin complicate our understanding of minority voters
- Miami is 3.1% of the national Latino vote.
- Arizona is 3.8% of the national Latino vote





ElectionEve2020.com

African American Discussion:
Henry Fernandez,
African American Research Collaborative

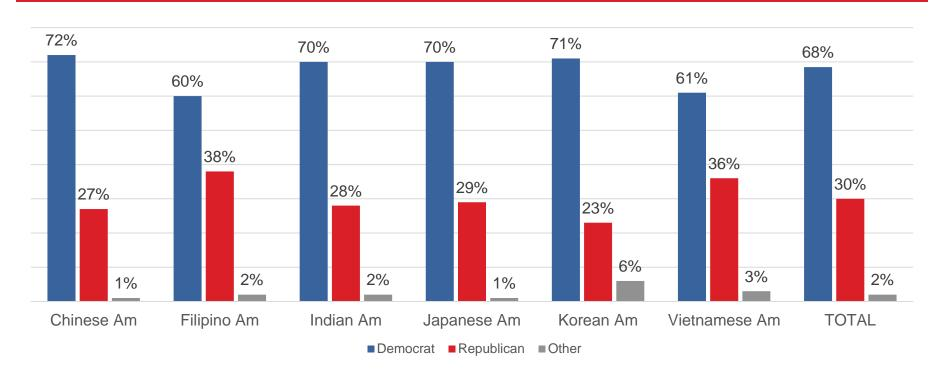


ElectionEve2020.com

Asian American Discussion: Taeku Lee, PhD., Asian American Decisions

AAPI Presidential Vote

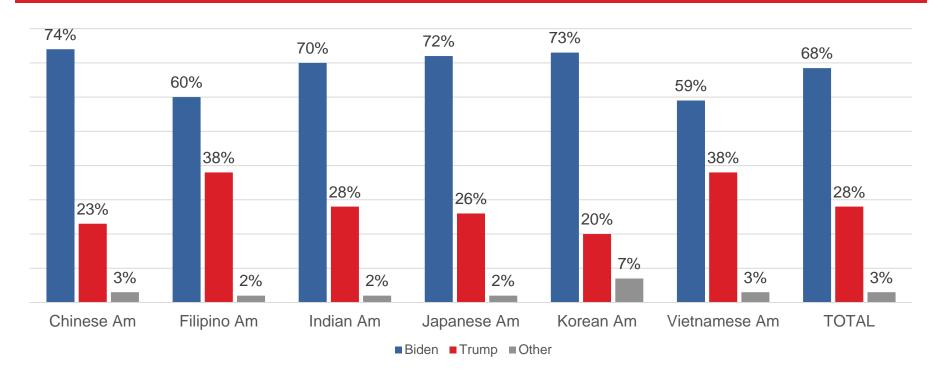
In the election for President, did you vote for the Democratic candidate Joe Biden, Republican candidate Donald Trump or someone else?





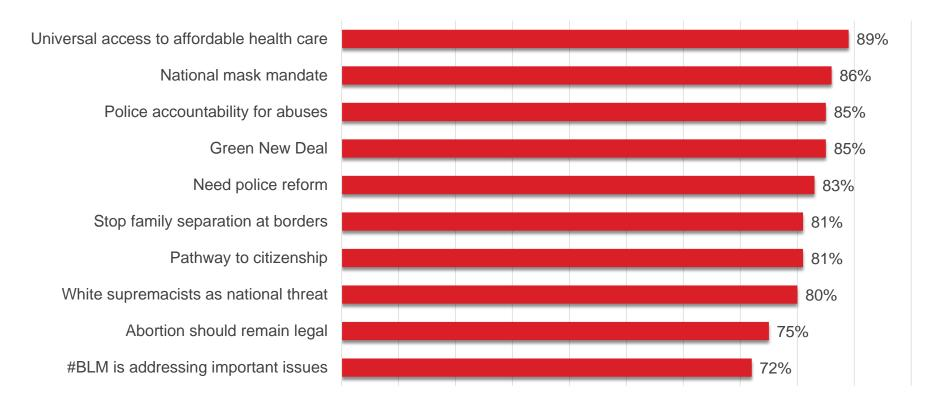
AAPI House Vote

In the election for U.S House of Representatives, did you vote for the Democratic candidate or the Republican candidate in your district?





Progressive on Issues





N=1,716 +/-2.4% (Oct 23-Nov 2, 2020)

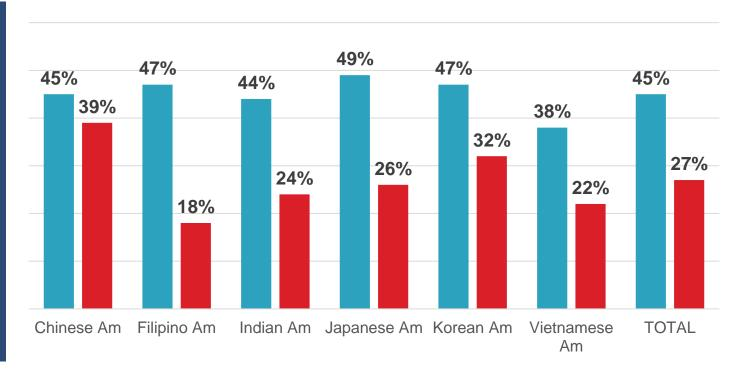
39

AAPIs See Trump as Hostile and Uncaring

Would you say Donald Trump truly cares about AAPI voters, does not care much, or is hostile toward AAPI voters?

72% of Asian
American voters
say Trump either
does not care or is
hostile toward
them.

Chinese and Korean Americans especially likely to say Trump is hostile.



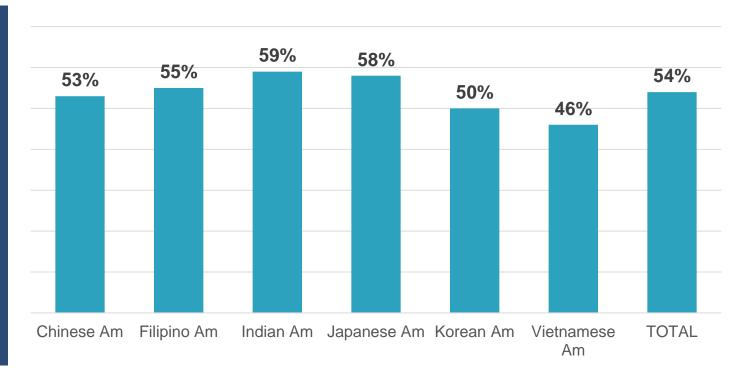


AAPIs See Biden as Truly Caring

Would you say Joe Biden truly cares about AAPI voters, does not care much, or is hostile toward AAPI voters?

A majority of Asian American voters say Joe Biden truly cares about AAPIs.

Vietnamese Americans are least likely to see Biden as caring.



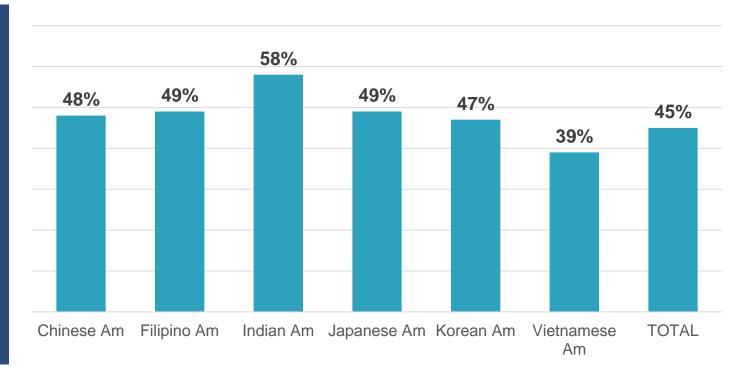


AAPIs Enthusiastic About Harris

Did Joe Biden's selection of Kamala Harris as his running mate make you more enthusiastic about voting for him?

Nearly 1 in 2
Asian American
voters were either
"somewhat" or
"much more"
enthusiastic about
voting for Biden
because of Harris.

Asian Indians were more enthused by the selection.



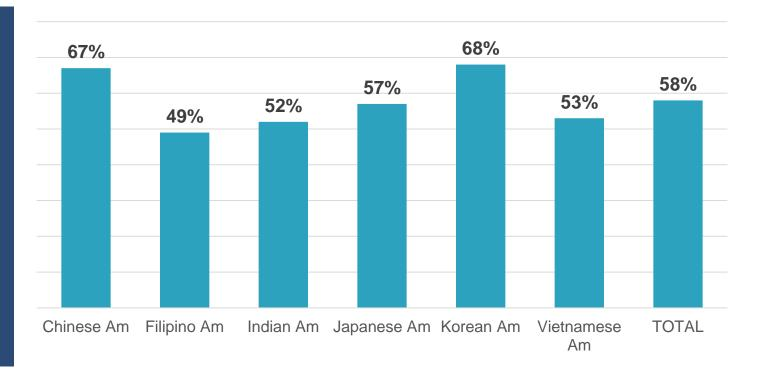


AAPIs See Racial Division under Trump

Over the past four years, do you think racism and discrimination against your community has increased, stayed about the same, or decreased?

A majority of voters agree that anti-AAPI discrimination has increased.

Chinese- and Korean-Americans are especially likely to agree.





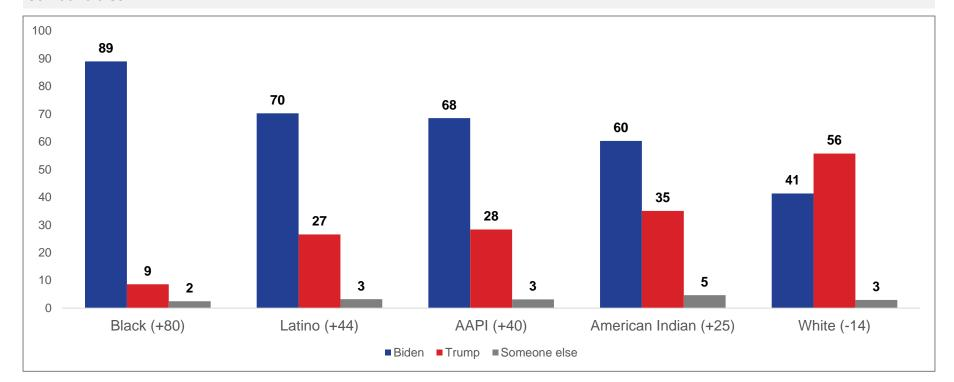


ElectionEve2020.com

American Indian Discussion:
Yvette Roubideaux
VP of Research,
National Congress of American Indians

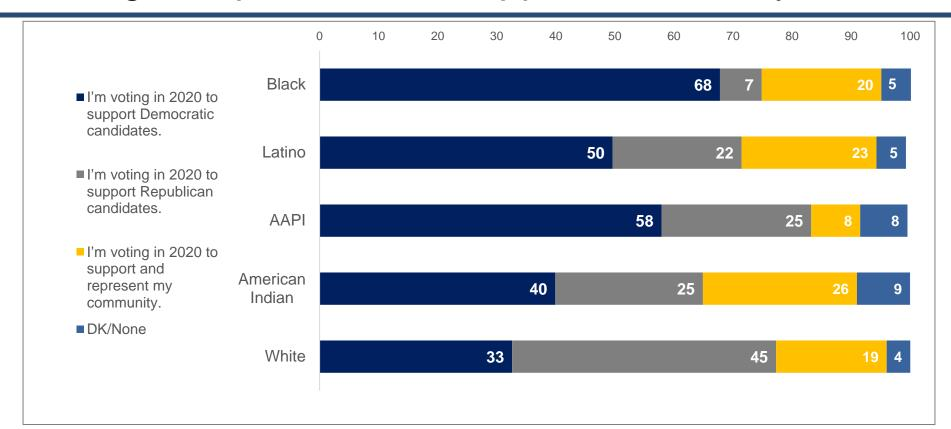
Presidential Vote by Race

In the election for President, did you vote for the Democratic candidate Joe Biden, Republican candidate Donald Trump or someone else?





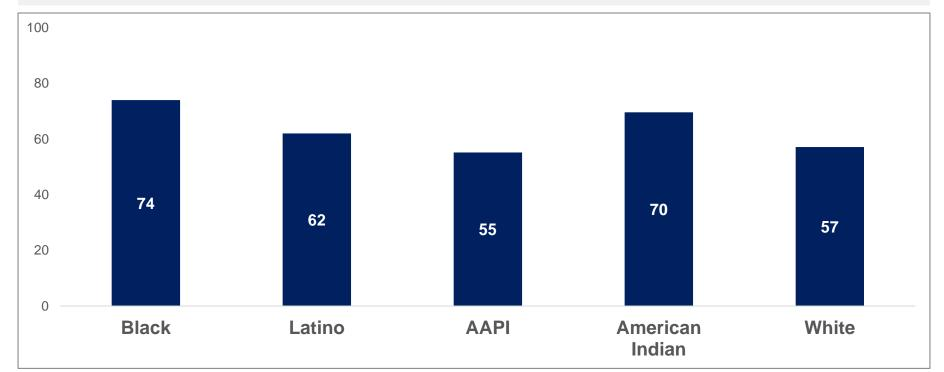
Voting to represent and support community





Self mobilization

Encourage your friends or family to register or vote





Prevalence and Proximity to COVID

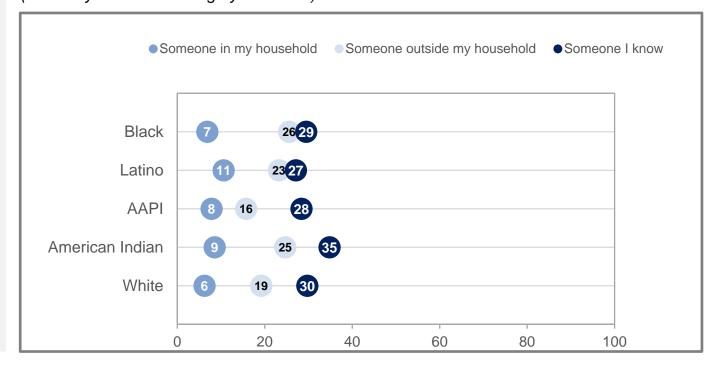
About one in ten of households report at *least* one person in the home contracted coronavirus.

One in four have one or more friends or acquaintances who have/had it.

One in five have family members, outside the household, who have gotten coronavirus.

Note: these are not mutually exclusive categories.

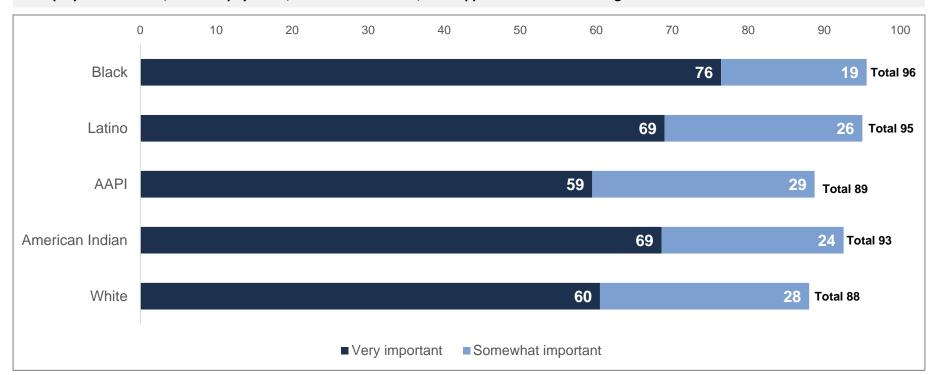
Have you or a family member or friend become ill due to the coronavirus? (Percent yes for each category illustrated)





Strong Support for Economic Stimulus

How important is it to you that the next Congress pass a comprehensive stimulus bill with over 2 trillion dollars in additional funding for unemployment benefits, stimulus payments, small business loans, and support for state and local government.





AMERICA'S VOICE

NAACP UNIDSUS MOMENTO LATINO NOW IS THE TIME TO UNITE OUR TO UNITE OUR








































ElectionEve2020.com