





Q1. Thinking ahead to the November 2020 Presidential election, what would you say the chances are that you will vote in the presidential election and other state offices...

	Latino												Voted	Nvr	18-	30-	
	National	Vote	Intv	Intv	Gen	Gen	Gen	ма1е	Female	Dem	Rep	oth	GOP	GOP	29	49	50+
Almost certain you will vote	73%	100%	70%	74%	74%	70%	77%	71%	74%	65%	78%	50%	73%	73%	59%	76%	81%
You probably WILL vote	15%	-	21%	13%	15%	17%	12%	18%	13%	18%	14%	14%	15%	16%	23%	10%	13%
The chances are 50-50	9%	_	6%	10%	7%	10%	7%	8%	10%	13%	5%	29%	10%	7%	16%	9%	3%
Probably will NOT vote	1%	-	3%	1%	2%	1%	1%	2%	1%	3%	-	5%	*%	2%	1%	2%	1%
you will NOT vote in 2020	2%	-	*%	3%	2%	2%	2%	2%	2%	1%	4%	3%	2%	2%	2%	3%	1%

Q1. Thinking ahead to the November 2020 Presidential election, what would you say the chances are that you will vote in the presidential election and other state offices...

	Latino National	MX	PR	Cuba	DR	South Amer				Eng Media	<hs< th=""><th>HS Grad</th><th>Some Coll</th><th>Coll</th><th></th><th></th><th>Knows Undoc</th></hs<>	HS Grad	Some Coll	Coll			Knows Undoc
Almost certain you will vote	73%	77%	70%	81%	49%	59%	61%	68%	72%	74%	61%	71%	75%	78%	78%	57%	71%
You probably WILL vote	15%	13%	15%	13%	33%	22%	18%	25%	16%	13%	25%	13%	15%	12%	13%	20%	15%
Yhe chances are 50-50	9%	7%	8%	4%	12%	13%	20%	3%	8%	10%	7%	13%	6%	7%	6%	17%	11%
Probably will NOT vote	1%	1%	2%	-	5%	2%	*%	4%	1%	1%	5%	1%	1%	1%	1%	2%	1%
you will NOT vote in 2020	2%	1%	5%	3%	1%	3%	1%	1%	2%	3%	2%	2%	3%	2%	2%	3%	2%







Q2. On the whole, what are the most important issues facing your community that you think Congress and the President should address?

	Latino				1st	2nd	3rd	маТа	Fomal o	Dom	Don	Ind/	Voted	Nvr	18- 29	30- 49	ΕΛ.
	National	vote	TIICA	TII CA	Gen	Gen		ма ге	Female	Dem	Rep	Oth	GOP	GOP	29 	49	50+
Lowering the costs of health care	18%	19%	21%	18%	17%	20%	19%	19%	18%	21%	15%	16%	15%	21%	13%	15%	26%
Improving wages and incomes	13%	11%	11%	13%	11%	14%	10%	15%	10%	14%	20%	16%	15%	11%	10%	14%	11%
Creating more jobs	11%	10%	11%	10%	12%	10%	10%	12%	9%	8%	7%	7%	13%	9%	10%	12%	9%
Protecting immigrant rights	17%	18%	26%	14%	21%	19%	9%	17%	17%	15%	8%	20%	13%	21%		17%	14%
Border security to control immig	9%	9%	7%	10%	12%	7%	11%	12%	7%	9%	28%	8%	15%	4%		8%	10%
Stopping racism ag immig & Latinos	16%	19%	20%	15%	21%	16%	11%	16%	16%	18%	-	17%	8%	23%		17%	16%
Improving K-12 education	6%	5%	7%	5%	4%	6%	6%	3%	8%	8%	6%	3%	5%	6%		7%	2%
Lowering taxes	10%	10%	10%	10%	8%	11%	11%	9%	11%	8%	31%	11%	11%	9%		10%	12%
Decrease government spending	4%	4%	3%	4%	4%	4%	4%	5%	3%	4%	4%	3%	6 %	2%	3%	3%	6%
Combating climate change	9%	12%	9%	10%	12%	9%	7%	9%	10%	9%	3%	4%	7%	12%		11%	8%
Creating more affordable housing	7% 13%	6%	5%	7%	4%	9%	7%	6%	7%	11%	4%	9%	8%	6%	10%	7%	5%
Addressing mass shootings and guns	13%	15%	11%	14%	15%	9%	17%	11%	15%	17%	3%	13%	14%	12%			15%
Lowering the cost of college	5%	4%	6% *%	5%	5%	5%	6%	3% *%	8%	8% 3%	12%	6%	5% 2%	5%		4%	4% 1%
Protecting women's reprod hith	3%	3% 1%		3% 2%	1% 3%	2%	5%		5%	3% 2%	_	5%		3%		2%	1%
Limiting abortion	2%	1% 5%	3% 1%	2% 5%	3% 3%	1% 4%	2%	2% 6%	2%		110/	1%	3%	1%		3%	1% 6%
Stopping Pelosi and the Dem agenda	4%	-,-					7% 1.7%		2%	120/	11%	2%	8%	1%		4%	
Stopping Trump and the GOP agenda	17%	20% 3%	11%	19%	16%	18%	17% 6%	17%	16%	13%	3%	11% 5%	12% 5%	21% 3%		17% 4%	
Combating terrorism and ISIS	4%	3% 2%	3% *%	4%	3%	4% 4%		5% 2%	3% 3%	1%						4% 3%	4% 1%
Criminal justice and police reform	3%			4%	1%	4% 7%	4% 6%			4% 7%	6% 7%	1%	3%	3%			
Reducing crime Other	7% 3%	6% 2%	12% 3%	5% 3%	7% 2%	7% 3%	6% 2%	8% 2%	6% 4%	7% 3%	7% 2%	8% 7%	6% 2%	8% 4%	6% 3%	7% 3%	8% 3%
Utilei	3/0	2/0	3/0	3/0	2/0	3/0	Z/0	Z/0	4/0	3/0	Z/0	1/0	Z/0	4/0	3/0	3/0	3/0

Q2. On the whole, what are the most important issues facing your community that you think Congress and the President should address?

	Latino			- بارو		South			Both	Eng		HS	Some	0-11		<=Imp	
	National	MX	PR	Cuba	DR	Amer	Amer	меата	меата	Meďia	<hs< th=""><th>Grad</th><th>Co11</th><th>COII</th><th>2020</th><th>2020</th><th>Undoc</th></hs<>	Grad	Co11	COII	2020	2020	Undoc
Lowering the costs of health care	18%	19%	20%	25%	10%	11%	17%	11%	19%	20%	25%	19%	16%	18%	19%	18%	13%
Improving wages and incomes	13%	13%	13%	9%	6%	15%	7%	13%	12%	13%	10%	15%	13%	10%	12%	14%	13%
Creating more jobs	11%	11%	10%	2%	8%	15%	5%	13%	9%	11%	10%	7%	14%	11%	10%	13%	10%
Protecting immigrant rights	17%	21%	6%	9%	15%	16%	26%	30%	22%	12%	19%	20%	14%	16%	19%	13%	21%
Border security to control immig	9%	10%	4%	16%	10%	9%	6%	4%	7%	12%	12%	8%	9%	11%	9%	10%	8%
Stopping racism ag immig & Latinos	16%	18%	18%	10%	30%	8%	9%	26%	21%	12%	20%	18%		11%	18%	12%	19%
Improving K-12 education	6%	5%	8%	2%	7%	4%	15%	11%	4%	5%	11%	4%	5%	5%	6%	5%	7%
Lowering taxes	10%	9%	6%	10%	7%	17%	9%	2%	15%	9%	9%	12%	11%	7%	11%	8%	10%
Decrease government spending	4%	4%	6%	10%	3%	2%	3%	-	3%	5%	1%	5%	3%	5%	4%	3%	5%
Combating climate change	9%	8%	10%	20%	11%	13%	8%	8%	9%	10%	8%	5%	10%	15%	11%	6%	8%
Creating more affordable housing	7%	6%	8%	6%	9%	9%	8%	7%	8%	6%	7%	6%	9%	5%	7%	7%	8%
Addressing mass shootings and guns	13%	11%	14%	23%	15%	16%	7%	12%	10%	15%	10%	10%	14%	18%	15%	8%	12%
Lowering the cost of college	5%	5%	4%	-	9%	8%	8%	8%	6%	4%	5%	5%	7%	4%	5%	6%	5%
Protecting women's reproductive	3%	2%	3%	6%	7%	2%	1%	10/	1%	4%	1%	3%	1%	5%	2%	3%	3%
Limiting abortion	2%	1%	2%	1 20/	1%	5%	6%	1%	3%	2%	3%	1%	3%	2%	2%	3%	2%
Stopping Pelosi and the Dem agenda	4%	4%	3%	13%	1.00/	3%	3%	*%	3%	6%	2%	3%	6%	5%	4%	5%	3%
Stopping Trump and the GOP agenda	17%	17%	24%	13%	19%	8%	19%	12%		19%	6% 2%	17%	18%	22%	18%	13%	
Combating terrorism and ISIS	4% 3%	4% 3%	3% 5%	9% 1%	4% 3%	6% 1%	2% 3%	3% *%	5% 3%	4% 3%	2% 1%	4% 4%	4% 3%	5% 2%	3% 3%	6% 3%	4% 4%
Criminal justice and police reform	3% 7%	3% 7%	5%	1% 7%	2%	13%	10%	9%	3% 9%	5% 6%	1% 8%	4% 8%	5%	2 <i>%</i> 8%	5% 6%	3% 8%	4% 7%
Reducing crime Other	7% 3%	7% 2%	5% 5%	1%	۷/۵	3%	6%	9% 6%	3%	2%	6%	6% 4%	3% 1%	0% 1%	2%	6%	7% 3%
Other	3/0	2/0	3/0	1/0	_	3/0	0/0	0/0	3/0	2/0	0/0	4/0	1/0	1/0	2/0	0/0	3/0







Q3. Overall, do you approve or disapprove of the way Donald Trump is handling his job as President?

	Latino					2nd						Ind/	Voted	Nvr	18-	30-	
	National	Vote	Intv	Intv	Gen	Gen	Gen	ма1е	Female	Dem	Rep	Oth	GOP	GOP	29	49	50+
C+ was all a same was a	1.40/	1 50/		1 50/	110/	1 20/	1.00/	170/	100/	20/	4.00/	120/	2.50/	40/	1 20/	1 50/	1 50/
Strongly approve	14%	⊥5 %	9%	15%	11%	1 2%	18%	17%	10%	2%	46%	12%	25%	4%	12%	15%	15%
Somewhat approve	8%	6%	6%	9%	8%	8%	10%	9%	7%	4%	25%	8%	13%	4%	7%	9%	8%
Somewhat disapprove	25%	19%	29%	24%	30%	22%	24%	26%	24%	37%	15%	39%	29%	22%	30%	25%	22%
Strongly disapprove	53%	59%	56%	52%	51%	58%	48%	47%	59%	57%	14%	42%	33%	71%	52%	51%	55%
TOTAL APPROVE	22%	21%	15%	24%	19%	20%	28%	26%	17%	6%	71%	19%	38%	7%	18%	24%	23%
TOTAL DISAPPROVE	78%	79%	85%	76%	81%	80%	72%	74%	83%	94%	29%	81%	62%	93%	82%	76%	77%

Q3. Overall, do you approve or disapprove of the way Donald Trump is handling his job as President?

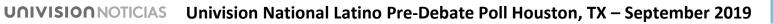
	Latino National	MX	PR	Cuba	DR	South Amer			Both Media	Eng Media	<hs< th=""><th>HS Grad</th><th>Some Coll</th><th>Co11</th><th></th><th></th><th>Knows Undoc</th></hs<>	HS Grad	Some Coll	Co11			Knows Undoc
Strongly approve Somewhat approve Somewhat disapprove Strongly disapprove TOTAL APPROVE TOTAL DISAPPROVE	14% 8% 25% 53% 22% 78%	12% 6% 26% 56% 18% 82%	15% 5% 21% 59% 21% 79%	28% 4% 23% 44% 33% 67%	1% 10% 36% 52% 11% 89%		5% 9% 38% 47% 14% 86%	9% 3% 27% 62% 12% 88%	12% 8% 24% 56% 20% 80%	15% 9% 26% 50% 25% 75%	12% 6% 26% 56% 18% 82%	11% 8% 27% 54% 19% 81%	15% 9% 25% 51% 24% 76%	52% 25%	21%	12% 12% 36% 40% 24% 76%	26% 52% 22%

Q4. Do you have a favorable or unfavorable impression of: Former Vice President Joe Biden

	Latino National					2nd Gen		маје	Female	Dem	Rep	Ind/ Oth	Voted GOP	Nvr GOP	18- 29	30- 49	50+
Very favorable Somewhat favorable Somewhat unfavorable Very unfavorable TOTAL FAVORABLE TOTAL UNFAVORABLE No opinion	29% 35% 11% 10% 64% 21%	35% 35% 11% 10% 70% 21%	30% 41% 6% 4% 72% 10%	29% 32% 12% 13% 61% 25%	32% 33% 9% 11% 65% 19%	28% 37% 12% 10% 65% 21% 8%	29% 34% 12% 12% 64% 23% 9%	31% 35% 12% 11% 66% 23%		25% 45% 9% 7% 71% 16%	8% 27% 34% 22% 35% 56% 4%	20% 25% 9% 15% 45% 25% 20%	30% 32% 11% 13% 63% 24%	28% 37% 10% 8% 65% 18% 9%	12% 8% 60%	10% 13% 62% 23%	35% 34% 10% 10% 69% 20% 6%
Haven't heard enough to say	5%	3%	9%	4%	5%	6%	4%	3%	7%	7 %	5%	10%	3%	7%		4%	4%

Q4. Do you have a favorable or unfavorable impression of: Former Vice President Joe Biden

	Latino National	MX	PR	Cuba	DR	South Amer	Cent Amer	Span Media	Both Media	Eng Media	<hs< th=""><th>HS Grad</th><th>Some Coll</th><th>Co11</th><th></th><th></th><th>Knows Undoc</th></hs<>	HS Grad	Some Coll	Co11			Knows Undoc
Very favorable Somewhat favorable Somewhat unfavorable Very unfavorable TOTAL FAVORABLE TOTAL UNFAVORABLE No opinion Haven't heard enough to say	29% 35% 11% 10% 64% 2 1% 10%	29% 36% 11% 9% 66% 21% 8% 6%	31% 29% 10% 7% 60% 16% 18%	23% 22% 12% 30% 45% 41% 12% 2%	31% 39% 4% 8% 70% 12% 11% 8%	33% 35% 12% 10% 69% 22% 7%	30% 37% 10% 10% 66% 20% 10%	30% 38% 9% 3% 68% 12% 13%	35% 27% 9% 10% 61% 19% 12%	26% 38% 12% 12% 65% 24% 8%	33% 31% 4% 4% 64% 8% 13% 15%	33% 32% 12% 7% 65% 19% 12% 4%	26% 35% 11% 15% 61% 2 6% 10% 3%	26% 40% 13% 12% 66% 2 5% 5%	33% 37% 10% 9% 69% 19% 7% 4%	20% 29% 13% 13% 50% 26% 16%	32% 35% 11% 8% 67% 19% 8%







Q5. Do you have a favorable or unfavorable impression of: Vermont Senator Bernie Sanders

	Latino	Lkly	Span	Eng	1st	2nd	3rd					Ind/	Voted	Nvr	18-	30-	
	National	Vote	Intv	Intv	Gen	Gen	Gen	Male	Female	Dem	Rep	Oth	GOP	GOP	29	49	50+
Very favorable	34%	39%	35%	33%	29%	36%	37%	37%	31%	38%	2%	26%	29%	38%	37%	33%	31%
Somewhat favorable	33%	32%				34%				36%		30%		37%			
Somewhat unfavorable	8%	7%	9%	8%	10%	8%	6%	9%		12%	5%	10%	12%	5%	9%	9%	
Very unfavorable	11%	12%	_5%	14%	12%	10%	14%	12%	10%	_5%	47%	10%	18%	_5%	7%	10%	16%
TOTAL FAVORABLE	67%	71%	72%			70%					33%			75%			
TOTAL UNFAVORABLE	19%	18%	13%		22%			21%		17%	52%		30%	10%			
No opinion	8%	7%	7%	9%	8%	9%	6%	5%	11%	7%	4%	14%	8%	8%	9%	8%	7%
Haven't heard enough to say	5%	4%	8%	4%	6%	4%	5%	3%	7%	2%	11%	10%	4%	6%	7%	5%	4%

Q5. Do you have a favorable or unfavorable impression of: Vermont Senator Bernie Sanders


	Latino National	MX	PR	Cuba	DR	South Amer				Eng Media	<hs< th=""><th>HS Grad</th><th>Some Coll</th><th></th><th></th><th></th><th>Knows Undoc</th></hs<>	HS Grad	Some Coll				Knows Undoc
Very favorable Somewhat favorable Somewhat unfavorable Very unfavorable TOTAL FAVORABLE TOTAL UNFAVORABLE No opinion Haven't heard enough to say	34% 33% 8% 11% 67% 19% 8%	35% 37% 7% 9% 71% 16% 8%	37% 24% 10% 9% 61% 15% 6%	26% 11% 16% 33% 37% 49% 7%	43% 28% 5% 4% 71% 9% 13% 6%	29% 37% 14% 12% 67% 26% 2%	40% 40% 8% 7% 80% 15% 4% 1%	31% 42% 6% 2% 73% 8% 10%	37% 32% 7% 9% 69% 15% 10%		28% 33% 9% 6% 60% 14% 12% 13%	40% 32% 7% 8% 72% 15% 8% 5%	31% 34% 9% 14% 65% 23% 8% 3%	32% 35% 9% 16% 67% 24% 6% 3%	37% 33% 7% 11% 70% 18% 8% 4%	24% 35% 13% 11% 59% 24% 9%	72%

Q6. Do you have a favorable or unfavorable impression of: California Senator Kamala Harris

	Latino National			Eng Intv	1st Gen		3rd Gen	Male	Female	Dem	Rep	Ind/ Oth	Voted GOP	Nvr GOP	18- 29	30- 49	50+
Very favorable Somewhat favorable Somewhat unfavorable Very unfavorable TOTAL FAVORABLE TOTAL UNFAVORABLE No opinion	19% 31% 12% 13% 50% 24%	23% 33% 10% 13% 56% 24%	15% 7%	19% 27% 13% 15% 46% 28%	19% 33% 11% 12% 53% 23% 10%	20% 33% 11% 11% 53% 21% 13%	19% 25% 13% 16% 44% 29%	20% 32% 13% 16% 52% 29%	30% 11% 9% 48% 20% 15%	19% 42% 10% 6% 62% 15%	3% 11% 11% 41% 15% 52% 11%	14% 30% 30% 17%	21% 24% 12% 20% 45% 32% 11%	18% 36% 12% 6% 54% 18%	16% 9% 45% 25% 16%	15% 49% 25% 12%	19% 35% 9% 14% 54% 23% 10%
Somewhat unfavorable Very unfavorable TOTAL FAVORABLE TOTAL UNFAVORABLE	12% 13% 50% 24%	10% 13% 56% 24%	9% 6% 60% 15%	13% 15% 46% 28%	11% 12% 53% 23%	11% 11% 53% 21%	13% 16% 44% 29%	13% 16% 52% 29%	11% 9% 48% 20%	10% 6% 62% 15%	11% 41% 15% 52%	16% 14% 30% 30% 17%	12% 20% 45% 32%	12% 6% 54% 18%	16% 9% 45% 25%		11% 15% 49% 25%

Q6. Do you have a favorable or unfavorable impression of: California Senator Kamala Harris

	Latino National	MX	PR	Cuba	DR	South Amer	Cent Amer	Span Media	Both Media	Eng Media	<hs< th=""><th>HS Grad</th><th>Some Coll</th><th>Co11</th><th></th><th><=Imp 2020</th><th>Knows Undoc</th></hs<>	HS Grad	Some Coll	Co11		<=Imp 2020	Knows Undoc
Very favorable Somewhat favorable Somewhat unfavorable Very unfavorable TOTAL FAVORABLE TOTAL UNFAVORABLE No opinion Haven't heard enough to say	19% 31% 12% 13% 50% 24% 12%	20% 34% 11% 11% 53% 22% 11% 14%	18% 25% 14% 8% 42% 22% 18% 17%	21% 20% 11% 32% 42% 42% 9% 7%	16% 37% 12% - 54% 19% 14%	22% 28% 18% 13% 50% 32% 9% 10%	40% 17% 14%	13% 47% 7% 6% 60% 13% 11%	23% 28% 11% 9% 51% 20% 13%	18% 29% 13% 16% 47% 29% 12%	13% 34% 12% 5% 47% 12% 23%	22% 29% 8% 11% 52% 13% 17%	16% 29% 14% 17% 45% 31% 14%	22% 33% 14% 14% 55% 28% 9% 8%	21% 32% 11% 12% 53% 23% 11%		25% 12%







Q7. Do you have a favorable or unfavorable impression of: Massachusetts Senator Elizabeth Warren

	Latino									_	_	- /	Voted	Nvr	18-	30-	
	National	Vote	Intv	Intv	Gen	Gen	Gen	мате	Female	Dem	Rep	Oth	GOP	GOP	29	49	50+
very favorable	24%	30%	22%	24%	25%	23%	24%	25%	22%	20%	<u>6</u> %		21%		21%		23%
Somewhat favorable	29%	27%		27%		31%			29%	40%		23%	24%				
Somewhat unfavorable Very unfavorable	10%	8% 12%	8%	11% 13%	8% 11%		10%	11% 15%	8% 6%	11% 5%	3% 47%		12%	8% 3%		10% 12%	
TOTAL FAVORABLE	53%	57%	4% 5.8%	51%			13% 49%	54%				39%	19% 45%		6% 52%		52%
TOTAL UNFAVORABLE	20%	19%	12%	24%	19%	21%	23%	26%	15%	16%	50%	22%	31%	11%	19%	22%	21%
No opinion	13%	10%		13%					17%	12%	20%		14%	13%			
Haven't heard enough to say	13%	13%	16%	12%	13%	14%	11%	9%	17%	12%	16%	19%	10%	16%	15%	12%	14%

Q7. Do you have a favorable or unfavorable impression of: Massachusetts Senator Elizabeth Warren

	Latino National	MX	PR	Cuba	DR	South Amer			Both Media	Eng Media	<hs< th=""><th>HS Grad</th><th>Some Coll</th><th></th><th></th><th></th><th>Knows Undoc</th></hs<>	HS Grad	Some Coll				Knows Undoc
Very favorable	24%	22%	28%	31%	29%	21%	25%	23%	21%	25%	18%	23%	22%	29%	27%	14%	25%
Somewhat favorable	29%	30%	26%	11%	37%	35%	31%	37%	30%	27%	32%	30%	26%	31%	27%	34%	28%
Somewhat unfavorable	10%	10%	9%	5%	4%	15%	11%	3%	12%	10%	3%	7%	14%	13%	9%	11%	12%
Very unfavorable	11%	10%	9%	28%	5%	10%	7%	1%	10%	13%	1%	10%	13%	14%	11%	10%	10%
TOTAL FAVORABLE	53%	52%	54%	42%	67%	56%	57%	60%	51%	52%	50%	53%	48%	60%	55%	48%	53%
TOTAL UNFAVORABLE	20%	20%	18%	34%	9%	25%	18%	4%	22%	23%	4%	17%	27%	27%	20%	22%	22%
No opinion	13%	13%	14%	15%	18%	8%	20%	15%	12%	14%	23%	14%	13%	8%	12%	18%	12%
Haven't heard enough to say	13%	14%	14%	10%	7%	10%	6%	21%	14%	11%	24%	16%	12%	5%	13%	13%	13%

Q8. Do you have a favorable or unfavorable impression of: Former Texas Congressman Beto O'Rourke

	Latino National					2nd Gen			Female	Dem	Rep	Ind/ Oth	Voted GOP	Nvr GOP	18- 29	30- 49	50+
Very favorable Somewhat favorable Somewhat unfavorable Very unfavorable TOTAL FAVORABLE TOTAL UNFAVORABLE No opinion Haven't heard enough to say	17% 31% 13% 10% 48% 23% 15%	22% 31% 13% 10% 53% 23% 12% 11%	16% 36% 9% 4% 53% 14% 14%	17% 29% 14% 13% 46% 27% 15% 12%	18% 32% 9% 9% 49% 18% 17% 16%	10% 48% 24% 14%	21% 26% 18% 12% 47% 30% 12% 11%	13%	8% 44%	11% 43% 17% 4% 55% 21% 10% 15%	8% 10% 21% 41% 18% 62% 5% 14%	16% 23% 11% 13% 39% 24% 21% 16%	17% 28% 15% 16% 46% 31% 14%	17% 33% 12% 5% 50% 17% 15% 18%	28% 20% 7% 41% 27% 17%	31% 11% 12% 52% 23% 14%	10% 12%

Q8. Do you have a favorable or unfavorable impression of: Former Texas Congressman Beto O'Rourke

	Latino National	MX	PR	Cuba	DR	South Amer	Cent Amer	Span Media	Both Media	Eng Media	<hs< th=""><th></th><th>Some Coll</th><th></th><th></th><th></th><th>Knows Undoc</th></hs<>		Some Coll				Knows Undoc
Very favorable Somewhat favorable Somewhat unfavorable Very unfavorable TOTAL FAVORABLE TOTAL UNFAVORABLE No opinion Haven't heard enough to say	17% 31% 13% 10% 48% 23% 15%	18% 35% 12% 10% 53% 22% 13% 13%	14% 26% 10% 6% 40% 16% 19% 26%	10% 24% 16% 21% 34% 37% 18% 11%	14% 30% 29% - 44% 29% 15% 12%	15% 33% 13% 11% 48% 25% 16% 12%	8% 32% 27% 11% 41% 38% 12% 9%	15% 32% 9% 3% 48% 12% 20%	22% 29% 12% 10% 52% 22% 12%	15% 32% 15% 12% 46% 2 6% 15%	13% 27% 8% 4% 40% 12% 18% 30%	20% 30% 14% 8% 50% 22% 17% 10%	15% 32% 14% 13% 47% 27% 13% 14%	18% 33% 13% 14% 51% 27% 12% 9%	20% 31% 14% 9% 51% 2 3% 13% 12%	9% 31% 11% 13% 40% 2 4% 18%	18% 33% 16% 9% 51% 25% 12%







Q9. Do you have a favorable or unfavorable impression of: Former Housing Secretary Julian Castro

	Latino					2nd			_			- :	Voted	Nvr	18-	30-	
	National	Vote	Intv	Intv	Gen	Gen	Gen	Male	Female	Dem	Rep	Oth	GOP	GOP	29	49	50+
Vony favorable	21%	25%	210/	21%	20%	21%	24%	22%	20%	18%	8%	16%	23%	19%	20%	23%	20%
Very favorable Somewhat favorable	33%	32%	41%	30%	40%	32%	30%	22 <i>%</i> 37%	30%	38%	20%	28%	30%	36%	31%	34%	
Somewhat unfavorable	9%	8%	8%	10%	9%	10%	7%	11%	8%	11%	_ 	11%	9%	10%	15%	9%	5%
Very unfavorable	8%	8%	4%	10%	9%	7%	11%	10%	7%	1%	47%	5%	14%	3%	5%	7%	13%
TOTAL FAVORABLE	54%	57%	62%	51%	59%	53%			49%	56%	28%	44%	53%	55%	51%		
TOTAL UNFAVORABLE	18%	17%	12%	20%	18%	17%	18%	20%	15%	11%	47%	16%	23%	13%		16%	18%
No opinion	11%	9%	9%	11%	11%	9%	13%	8%	14%	9%	8%	18%	10%	12%	11%	10%	11%
Haven't heard enough to say	17%	17%	17%	17%	12%	21%	16%	12%	22%	23%	17%	22%	14%	20%	18%	17%	17%

Q9. Do you have a favorable or unfavorable impression of: Former Housing Secretary Julian Castro

	Latino National	MX	PR	Cuba	DR	South Amer			Both Media	Eng Media	<hs< th=""><th></th><th>Some Coll</th><th>Co11</th><th></th><th>Knows Undoc</th></hs<>		Some Coll	Co11		Knows Undoc
Very favorable Somewhat favorable Somewhat unfavorable Very unfavorable TOTAL FAVORABLE TOTAL UNFAVORABLE No opinion Haven't heard enough to say	21% 33% 9% 8% 54% 18% 11%	24% 34% 8% 7% 58% 15% 10% 17%	13% 31% 10% 7% 45% 17% 14% 24%	10% 18% 9% 30% 28% 39% 12% 21%	16% 38% 25% 2% 55% 26% 9% 10%	31% 31% 9% 9% 62% 19% 9%	8% 49% 10% 5% 57% 15% 10% 18%	14% 35% 10% 1% 49% 11% 17% 24%	16%	18% 33% 10% 10% 52% 20% 10% 18%	17% 35% 7% - 52% 7% 13% 28%	24% 34% 9% 7% 58% 16% 10%	13% 46%	23% 36% 9% 10% 59% 19% 9% 13%	14% 34% 10% 11% 48% 21% 13%	21% 34% 11% 8% 55% 18% 8%

Q10. Do you have a favorable or unfavorable impression of: South Bend, Indiana Mayor Pete Buttigieg

	Latino National				1st Gen			Male	Female	Dem	Rep	Ind/ Oth	Voted GOP	Nvr GOP	18- 29	30- 49	50+
Very favorable Somewhat favorable Somewhat unfavorable Very unfavorable TOTAL FAVORABLE TOTAL UNFAVORABLE No opinion Haven't heard enough to say	13% 24% 13% 9% 37% 22% 18% 23%	17% 23% 14% 9% 40% 23% 16% 21%	9% 31% 10% 6% 40% 16% 19% 25%	14% 22% 14% 10% 36% 24% 17% 22%	12% 25% 10% 11% 37% 21% 20% 22%	14% 25% 17% 6% 39% 23% 16% 22%	12% 24% 13% 11% 36% 24% 17% 23%	13% 28% 16% 10% 41% 25% 16%	11% 8% 33% 19%	13% 23% 20% 7% 36% 28% 18% 18%	1% 8% 22% 29% 9% 51% 7% 33%	12% 22% 13% 7% 34% 20% 21% 25%	15% 24% 16% 12% 40% 27% 13% 20%	11% 25% 11% 6% 35% 17% 22% 26%	16% 7% 38% 23% 16%	16% 9% 33% 25% 18%	13% 27% 7% 10% 40% 18% 20% 22%

Q10. Do you have a favorable or unfavorable impression of: South Bend, Indiana Mayor Pete Buttigieg

	Latino National	MX	PR	Cuba	DR	South Amer	Cent Amer	Span Media	Both Media	Eng Media	<hs< th=""><th>HS Grad</th><th>Some Coll</th><th></th><th></th><th><=Imp 2020</th><th>Knows Undoc</th></hs<>	HS Grad	Some Coll			<=Imp 2020	Knows Undoc
Very favorable Somewhat favorable Somewhat unfavorable Very unfavorable TOTAL FAVORABLE TOTAL UNFAVORABLE No opinion Haven't heard enough to say	13% 24% 13% 9% 37% 22% 18% 23%	14% 26% 12% 7% 40% 19% 17% 23%	12% 22% 12% 7% 34% 19% 18% 30%	4% 20% 14% 20% 24% 34% 25% 17%	13% 23% 14% 11% 36% 24% 16% 24%	13% 27% 20% 10% 41% 3 1% 12%	20% 26%		13% 25% 14% 10% 38% 24% 19%	14% 23% 14% 8% 37% 22% 16% 25%	6% 22% 8% 2% 28% 10% 25% 38%	14% 23% 16% 8% 37% 24% 18% 21%	8% 26% 15% 11% 34% 26% 18% 22%	22% 25% 11% 12% 46% 23% 13%	15% 24% 13% 9% 39% 22% 17% 22%	6% 26% 14% 8% 32% 21% 25%	9%







Q11. Do you have a favorable or unfavorable impression of: New Jersey Senator Cory Booker

	Latino National								Female	Dem	Rep		Voted GOP	Nvr GOP		30- 49	50+
Very favorable Somewhat favorable Somewhat unfavorable	12% 27% 11%	15% 28% 10%	11% 32% 10%	13% 24% 12%	10% 32% 12%	13% 26% 11%		15% 29% 13%	10% 24% 9%	5% 33% 14%	6% 6% 9%	9% 18% 10%	17% 25% 12%	9% 28% 11%	24%	15% 26% 10%	9% 29% 8%
Very unfavorable TOTAL FAVORABLE TOTAL UNFAVORABLE	12% 39% 23%	11% 43% 22%	6% 43%	14% 37%	11% 43%	10% 39%	15% 36%	15% 44%	9% 34%	7%	40% 12% 49%	13% 28%	17% 42% 28%	7%	10% 38%	12%	14% 37%
No opinion Haven't heard enough to say	17%	16% 20%	19%	17%		17%	18%	14% 15%	21%	15% 26%	10% 29%	29% 20%	14% 16%	20%	17%	18% 19%	17%

Q11. Do you have a favorable or unfavorable impression of: New Jersey Senator Cory Booker

	Latino National	MX	PR	Cuba	DR	South Amer		Both Media	Eng Media	<hs< th=""><th>HS Grad</th><th>Some Coll</th><th></th><th>>Imp 2020</th><th></th><th>Knows Undoc</th></hs<>	HS Grad	Some Coll		>Imp 2020		Knows Undoc
Very favorable Somewhat favorable Somewhat unfavorable Very unfavorable TOTAL FAVORABLE TOTAL UNFAVORABLE No opinion Haven't heard enough to say	12% 27% 11% 12% 39% 23% 17% 21%	10% 27% 10% 11% 37% 21% 18% 24%	13% 29% 8% 9% 42% 17% 20% 21%	10% 10% 11% 32% 20% 44% 21% 16%	20% 27% 26% 10% 47% 36% 11% 7%	20% 26% 17% 12% 46% 2 8% 14%	13% 23% 8% 9% 36% 17% 24% 22%		12% 27% 12% 13% 38% 24% 17% 21%	10% 28% 6% 3% 38% 10% 20% 33%	14% 20% 11% 12% 34% 23% 19% 24%	9% 26% 15% 12% 35% 27% 18% 20%	16% 35% 10% 15% 51% 25% 14% 11%	11% 11% 41%	7% 26% 11% 13% 33% 24% 21% 22%	13% 11% 42% 24%

Q12. Do you have a favorable or unfavorable impression of: Minnesota Senator Amy Klobuchar

	Latino National				1st Gen		3rd Gen	Male	Female	Dem	Rep	Ind/ Oth	Voted GOP	Nvr GOP	18- 29	30- 49	50+
Very favorable Somewhat favorable Somewhat unfavorable Very unfavorable TOTAL FAVORABLE TOTAL UNFAVORABLE No opinion Haven't heard enough to say	10% 24% 11% 10% 34% 21% 17% 27%	11% 26% 12% 11% 37% 23% 14% 26%	12% 30% 11% 5% 41% 1 6% 14% 29%	10% 22% 11% 12% 32% 23% 19% 26%	13% 28% 11% 11% 41% 22% 15% 21%	10% 26% 7% 10% 36% 17% 19% 28%	8% 17% 18% 12% 25% 29% 18% 28%	13% 30% 14% 10% 43% 24% 14%	10% 26% 19%	11% 32% 19% 7% 43% 27% 10% 20%	6% 26% - 43% 32% 43% 4% 22%	11% 11% 15% 8% 22% 24% 25% 29%	14% 21% 14% 14% 35% 28% 16% 21%	7% 26% 9% 7% 34% 16% 19% 32%	18% 16% 11% 30%	23% 13% 10% 37% 22% 13%	7% 26% 5% 12% 33% 17% 20% 30%

Q12. Do you have a favorable or unfavorable impression of: Minnesota Senator Amy Klobuchar

	Latino National	MX	PR	Cuba	DR	South Amer	Cent Amer	Span Media	Both Media	Eng Media	<hs< th=""><th>HS Grad</th><th>Some Coll</th><th>Co11</th><th></th><th><=Imp 2020</th><th>Knows Undoc</th></hs<>	HS Grad	Some Coll	Co11		<=Imp 2020	Knows Undoc
Very favorable Somewhat favorable Somewhat unfavorable Very unfavorable TOTAL FAVORABLE TOTAL UNFAVORABLE No opinion Haven't heard enough to say	10% 24% 11% 10% 34% 21% 17% 27%	8% 26% 11% 10% 34% 21% 15% 31%	11% 13% 8% 12% 24% 20% 21% 35%	19% 26% 9% 24% 45% 33% 13%	7% 34% 4% 9% 41% 13% 24% 21%	19% 22% 18% 11% 41% 29% 12%	4% 32% 5% 2% 37% 37% 19%	9% 32% 13% 6% 41% 19% 20%	11% 10%	8% 21% 11% 11% 29% 22% 18% 31%	4% 17% 4% 5% 20% 9% 27% 43%	10% 14%	6% 27% 12% 11% 34% 22% 18% 26%	18% 27% 15% 8% 45% 23% 10% 21%	10% 24% 11% 11% 34% 22% 15% 28%	11% 24% 11% 8% 34% 19% 23% 23%	12% 26% 11% 11% 38% 22% 15% 26%







Q13. Do you have a favorable or unfavorable impression of: New York Senator Kristin Gillibrand

	Latino National								Female	Dem	Rep	Ind/ Oth	Voted GOP	Nvr GOP		30- 49	50+
Very favorable Somewhat favorable Somewhat unfavorable	8% 19% 10%	9% 18% 10%	7% 19% 16%	9% 19% 7%	7% 20% 12%	6% 19% 8%	9% 18% 9%	11% 19% 8%	6% 19% 11%	4% 21% 10%	18%	18%	14% 21% 11%				3% 19% 6%
Very unfavorable TOTAL FAVORABLE TOTAL UNFAVORABLE	8% 27% 18%	8% 27% 18%	5% 27%	10% 27%	6% 27%	8%	13% 28%	10% 30%	7% 24%	12% 24% 21%	31%	13% 24%	12% 35% 22%	6% 21% 15%	10% 28%	6% 33%	9% 22% 16%
No opinion Haven't heard enough to say	23% 32%	22% 33%	18% 34%	24% 31%	22%		22%	25% 27%	20% 37%	16% 39%	11% 39%	17% 38%	16% 26%	28% 36%		18% 32%	30% 32%

Q13. Do you have a favorable or unfavorable impression of: New York Senator Kristin Gillibrand

	Latino National	MX	PR	Cuba	DR	South Amer			Both Media	Eng Media	<hs< th=""><th>HS Grad</th><th>Some Coll</th><th></th><th>>Imp 2020</th><th></th><th>Knows Undoc</th></hs<>	HS Grad	Some Coll		>Imp 2020		Knows Undoc
Very favorable	8%	9%	6%		20%	11%	5%	7%	9%	8%	8%	10%	8%	6%	9%	8%	10%
Somewhat favorable	19%	19%	17%	9%	14%	20%	32%	18%	25%	16%	13%	20%	15%	26%	18%	20%	21%
Somewhat unfavorable	10%	9%	5%	11%	18%	15%	12%	16%	10%	8%	8%	11%	12%	9%	11%	8%	11%
Very unfavorable	8%	7%	11%	14%	6%	8%	3%	8%	10%	8%	6%	6%	11%	10%	8%	9%	9%
TOTAL FAVORABLE	27%	27%	24%	9%	34%	31%	37%	25%	34%	24%	21%	29%	23%	32%	27%	28%	31%
TOTAL UNFAVORABLE	18%	16%	16%	25%	23%	23%		24%		16%	15%	17%	22%	18%	19%	17%	20%
No opinion	23%	24%	20%	25%	28%	17%	19%	22%	16%	26%	24%	21%	26%	20%	22%	24%	19%
Haven't heard enough to say	32%	33%	40%	41%	15%	28%	29%	28%	30%	34%	40%	33%	29%	30%	32%	31%	30%

Q14. Do you have a favorable or unfavorable impression of: Former U.S. Representative Joe Sestak

	Latino National	Lkly Vote	Span Intv	Eng Intv	1st Gen	2nd Gen	3rd Gen	Male	Female	Dem	Rep	- 1	Voted GOP	Nvr GOP	18- 29	30- 49	50+
Very favorable Somewhat favorable Somewhat unfavorable Very unfavorable TOTAL FAVORABLE TOTAL UNFAVORABLE No opinion Haven't heard enough to say	9% 24% 11% 11% 32% 2 2% 17% 29%	11% 22% 12% 12% 33% 24% 14% 29%	17% 11%		8% 28% 15% 12% 36% 27% 14% 23%	29% 21% 22%	12% 34%	14% 28% 11% 11% 42% 22% 14% 22%	11% 23%	12% 36% 15% - 48% 15% 13% 25%	3% 25% 7% 28% 28% 28% 34% 24% 13%	11% 20% 16% 10% 31% 25% 16% 28%	11% 25% 11% 15% 36% 26% 18% 20%	8%	11% 13% 31% 24% 18%	14% 9% 36% 24% 13%	7% 19% 8% 12% 26% 20% 21% 33%

Q14. Do you have a favorable or unfavorable impression of: Former U.S. Representative Joe Sestak

	Latino National	MX	PR	Cuba	DR	South Amer	Cent Amer	Span Media	Both Media	Eng Media	<hs< th=""><th>HS Grad</th><th>Some Coll</th><th>Co11</th><th></th><th><=Imp 2020</th><th>Knows Undoc</th></hs<>	HS Grad	Some Coll	Co11		<=Imp 2020	Knows Undoc
Very favorable Somewhat favorable Somewhat unfavorable Very unfavorable TOTAL FAVORABLE TOTAL UNFAVORABLE No opinion Haven't heard enough to say	9% 24% 11% 11% 32% 2 2% 17% 29%	8% 23% 9% 10% 31% 19% 17% 32%	7% 16% 8% 16% 23% 24% 16% 38%	2% 22% 13% 22% 25% 35% 19% 22%	5% 53% 9% 2% 58% 12% 24% 6%	9% 41%	31% 18% 8% 39%		14% 25% 9% 12% 39% 20% 14% 27%	7% 21% 11% 12% 28% 23% 19% 30%	2% 25% 5% 3% 27% 8% 18% 47%	10% 14% 12% 16% 23% 28% 20% 29%	11% 22% 11% 10% 33% 20% 21% 26%	9% 34% 13% 11% 43% 24% 9% 23%	11% 11% 31%	8% 29% 10% 10% 36% 20% 20% 23%	12%







Q15. Do you have a favorable or unfavorable impression of: Businessman Tom Steyer

	Latino	Lkly	Span	Eng	1st	2nd	3rd					Ind/	Voted	Nvr	18-	30-	
	National	Vote	Intv	Intv	Gen	Gen	Gen	Male	Female	Dem	Rep	Oth	GOP	GOP	29	49	50+
Very favorable	9%	12%	9%	9%	11%	6%	10%	13%	6%	4%	_	8%	17%	3%	10%	16%	3%
Somewhat favorable	19%	16%	25%	17%	22%	17%	19%	22%	16%	24%	-	24%	21%	18%	17%	22%	19%
Somewhat unfavorable	11%	9%	14%	10%	11%	15%	5%	10%	12%	13%	21%	9%	12%	10%	17%	10%	6%
Very unfavorable	8%	8%	2%	10%	4%	7%	14%	8%	7%	9%	38%	9%	8%	7%	10%	8%	6%
TOTAL FAVORABLE	28%	28%	34%	26%	33%	23%	29%	34%	22%	28%	_	32%	38%	20%	27%	38%	22%
TOTAL UNFAVORABLE	19%	17%	15%	20%	15%	22%	19%	19%	19%	22%	59%	19%	20%	17%	27%	18%	13%
No opinion	25%	26%	22%	26%	23%	30%	22%	25%	25%	27%	14%	26%	20%	30%	20%	23%	31%
Haven't heard enough to say	28%	29%	29%	27%	29%	24%	30%	22%	34%	23%	27%	23%	22%	33%	27%	21%	34%

Q15. Do you have a favorable or unfavorable impression of: Businessman Tom Steyer

	Latino National	MX	PR	Cuba	DR	South Amer			Both Media	Eng Media	<hs< th=""><th>HS Grad</th><th>Some Coll</th><th>Coll</th><th></th><th><=Imp 2020</th><th>Knows Undoc</th></hs<>	HS Grad	Some Coll	Coll		<=Imp 2020	Knows Undoc
Very favorable	9%	11%	8%		4%	13%	2%	11%	11%	8%	11%	10%	5%	11%	10%	8%	11%
Somewhat favorable	19%	19%	10%	11%	21%	24%	39%	25%	19%	18%	18%	13%	19%	28%	18%	23%	21%
Somewhat unfavorable	11%	10%	10%	15%	22%	18%	9%	12%	9%	12%	8%	10%	16%	9%	11%	11%	14%
Very unfavorable	8%	6%	8%	24%	9%	10%	7%	1%	10%	8%	_	8%	10%	9%	7%	9%	7%
TOTAL FAVORABLE	28%	30%	18%	11%	25%	37%	42%	36%	30%	26%	28%	22%	25%	39%	28%	30%	32%
TOTAL UNFAVORABLE	19%	16%	18%	38%	31%	28%	16%	13%	19%	20%	8%	18%	26%	18%	18%	20%	21%
No opinion	25%	23%	27%	17%	30%	18%	25%	26%	24%	25%	29%	27%	25%	22%	25%	26%	21%
Haven't heard enough to say	28%	31%	37%	34%	15%	17%	17%	24%	27%	29%	35%	32%	25%	21%	29%	24%	26%

Q16. Do you have a favorable or unfavorable impression of: Hawaii Congresswoman Tulsi Gabbard

	Latino National					2nd Gen			Female	Dem	Rep	Ind/ Oth	Voted GOP	Nvr GOP	18- 29	30- 49	50+
Very favorable Somewhat favorable Somewhat unfavorable Very unfavorable TOTAL FAVORABLE TOTAL UNFAVORABLE No opinion Haven't heard enough to say	9% 21% 10% 11% 29% 2 1% 19% 31%	10% 19% 12% 11% 29% 23% 16% 33%	13% 27% 9% 5% 39% 14% 13% 34%	7% 19% 11% 13% 26% 23% 21% 30%	13% 20% 11% 11% 33% 22% 17% 28%	7% 25% 10% 9% 32% 18% 18% 31%	5% 18% 11% 14% 23% 25% 20% 31%	17%	20%	8% 28% 11% 8% 36% 18% 19% 27%	- 16% 9% 36% 16% 45% 4% 36%	9% 15% 15% 13% 24% 28% 19% 30%	12% 20% 11% 12% 32% 23% 17% 28%	6% 22% 9% 9% 28% 19% 20% 34%	11% 13% 32% 24% 18%	19% 11% 11% 28% 22% 18%	

Q16. Do you have a favorable or unfavorable impression of: Hawaii Congresswoman Tulsi Gabbard

	Latino National	MX	PR	Cuba	DR	South Amer	Cent	Span Media	Both Media	Eng Media	<hs< th=""><th></th><th>Some Coll</th><th>Co11</th><th></th><th><=Imp 2020</th><th>Knows Undoc</th></hs<>		Some Coll	Co11		<=Imp 2020	Knows Undoc
Very favorable Somewhat favorable Somewhat unfavorable Very unfavorable TOTAL FAVORABLE TOTAL UNFAVORABLE No opinion Haven't heard enough to say	9% 21% 10% 11% 29% 21% 19% 31%	8% 23% 9% 10% 31% 18% 16% 35%	6% 16% 8% 10% 22% 18% 23% 37%	4% 12% 6% 26% 16% 32% 25% 27%	38% 17% - 38% 17% 24% 21%	21% 25% 9% 10% 45% 19% 13% 22%	1% 7% 26% 8% 8% 34% 27% 31%	10% 33% 9% 4% 43% 13% 16% 28%	8% 11% 38% 19% 17%	5% 18% 12% 12% 23% 20% 34%	2% 17% 4% 1% 19% 5% 31% 45%	13% 20% 10% 8% 33% 18% 18% 31%	4% 22% 11% 13% 26% 24% 18% 31%	13% 20% 12% 15% 33% 27% 15% 26%	10%	9% 22% 8% 12% 31% 21% 20% 28%	11% 9% 33% 20% 16%







Q17. Do you have a favorable or unfavorable impression of: U.S. Senator Michael Bennet

	Latino National								Female	Dem	Ren		Voted GOP	Nvr GOP	18- 29	30- 49	50+
Very favorable	9%	10%	9%	10%	7%	8%	12%	11%	7%	7%	_	6%	15%	4%	10%	14%	4%
Somewhat favorable	21%	18%	28%	19%	27%	20%	17%	26%	17%	27%	7%	21%	28%	16%	19%	23%	23%
Somewhat unfavorable	13%	15%	17%	11%	14%	11%	15%	12%	13%	11%	9%	16%	12%	13%	14%	14%	10%
Very unfavorable	6%	7%	3%	8%	7%	5%	9%	6%	7%	5%	25%	6%	7%	6%	5%	7%	7%
TOTAL FAVORABLE	31%	27%	37%	28%	35%	28%	29%	37%	25%	34%	7%	27%	43%	20%	29%	37%	27%
TOTAL UNFAVORABLE	19%	22%	20%		21%				20%	16%	34%	22%	19%	19%		21%	
No opinion	25%	28%	19%	27%	21%		23%	23%	27%	18%	17%	24%	19%	29%	25%	22%	27%
Haven't heard enough to say	25%	23%	23%	26%	23%	28%	24%	23%	28%	32%	43%	27%	18%	31%	27%	20%	29%

Q17. Do you have a favorable or unfavorable impression of: U.S. Senator Michael Bennet

	Latino National	MX	PR	Cuba	DR	South Amer			Both Media	Eng Media	<hs< th=""><th>HS Grad</th><th>Some Coll</th><th></th><th>>Imp 2020</th><th></th><th>Knows Undoc</th></hs<>	HS Grad	Some Coll		>Imp 2020		Knows Undoc
Very favorable Somewhat favorable Somewhat unfavorable Very unfavorable TOTAL FAVORABLE TOTAL UNFAVORABLE NO opinion Haven't heard enough to say	9% 21% 13% 6% 31% 1 9% 25% 25%	9% 25% 11% 5% 34% 17% 24% 26%	11% 10% 9% 12% 21% 22% 35%	12% 7% 16% 12% 23% 35% 29%	2% 15% 40% - 17% 40% 30% 13%	19% 19% 19% 6% 38% 25% 16% 21%	42% 13% 2% 42% 15% 15% 28%	16% 21% 8% 6% 37% 14% 27% 23%	9% 19% 16% 8% 28% 24% 23% 25%	8% 23% 12% 6% 31% 18% 25% 26%	5% 32% 13% 2% 37% 15% 19% 29%	12% 18% 12% 4% 30% 17% 28% 25%	6% 14% 17% 9% 20% 26% 27% 27%	11% 27% 8% 9% 38% 17% 23% 21%	10% 18% 14% 7% 28% 21% 26% 25%	6% 31% 8% 6% 37% 14% 22% 26%	24% 16% 5%

Q18. Do you have a favorable or unfavorable impression of: Former U.S. Representative John Delany

	Latino National				1st Gen	2nd Gen		Male	Female	Dem	Rep	Ind/ Oth	Voted GOP	Nvr GOP	18- 29	30- 49	50+
Very favorable Somewhat favorable Somewhat unfavorable Very unfavorable TOTAL FAVORABLE TOTAL UNFAVORABLE No opinion Haven't heard enough to say	11% 21% 13% 10% 32% 23% 19% 25%	13% 19% 12% 10% 32% 22% 20% 25%	11% 31% 14% 1% 42% 15% 18% 25%	11% 18% 13% 13% 29% 26% 20% 25%	11% 21% 12% 10% 32% 22% 23% 23%	12% 25% 15% 8% 37% 23% 15% 25%	9% 16% 13% 13% 26% 26% 20% 28%	10% 28% 16% 12% 38% 2 8% 17%		2% 22% 8% 10% 24% 18% 15% 43%	11% 9% 4% 25% 20% 29% 35% 15%	10% 13% 17% 12% 23% 29% 19% 29%	13% 16% 16% 15% 29% 30% 23% 18%	9% 26% 11% 6% 35% 17% 16% 32%	15% 7% 37% 23%	18% 15% 10% 30% 26% 20%	

Q18. Do you have a favorable or unfavorable impression of: Former U.S. Representative John Delany

	Latino National	MX	PR	Cuba	DR	South Amer	Cent	Span Media	Both Media	Eng Media	<hs< th=""><th>HS Grad</th><th>Some Coll</th><th>Co11</th><th><=Imp 2020</th><th>Knows Undoc</th></hs<>	HS Grad	Some Coll	Co11	<=Imp 2020	Knows Undoc
Very favorable Somewhat favorable Somewhat unfavorable Very unfavorable TOTAL FAVORABLE TOTAL UNFAVORABLE No opinion Haven't heard enough to say	11% 21% 13% 10% 32% 23% 19% 25%	12% 18% 14% 9% 30% 23% 18% 29%	8% 28% 10% 8% 36% 18% 16% 29%	14% - 10% 26% 14% 3 6% 29% 20%	27% 50% 10% - 77% 10% 5% 9%	14% 23% 19% 7% 38% 25% 19% 18%	16%		15% 6% 45% 21%	8% 16% 13% 13% 24% 26% 23% 27%	9% 19% 2% 2% 28% 4% 26% 42%	14% 23% 15% 6% 37% 21% 20% 22%			8% 25% 15% 10% 33% 25% 15% 28%	36% 23% 17%







Q19. Do you have a favorable or unfavorable impression of: Businessman Andrew Yang

	Latino									_	_	- 1	Voted	Nvr	18-	30-	
	National	Vote	Intv	Intv	Gen	Gen	Gen	мате	Female	Dem	Rep	Oth	GOP	GOP	29	49	50+
Very favorable	8%	6%	6%	8%	3%	9%	11%	6%	10%	9%	2%	10%	12%	4%	14%	7%	3%
Somewhat favorable	20%	16%	29%	17%	16%	25%	20%	24%	17%	25%	13%	22%	18%	23%	25%	13%	24%
Somewhat unfavorable	9%	10%	7%	10%	10%	11%	6%	12%	7%	9%	16%	6%	12%	7%	9%	14%	5%
Very unfavorable	7%	9%	1%	9%	7%	6%	6%	10%	4%	2%	13%	8%	11%	4%	5%	9%	7%
TOTAL FAVORABLE	28%	21%	34%	26%	18%	34%	31%	30%	27%	34%	15%	32%	30%	27%	39%	21%	27%
TOTAL UNFAVORABLE	16%	18%	8%	19%	17%	18%	12%	22%	12%	11%	28%	14%	23%	11%		22%	12%
No opinion	21%	23%	16%	22%	25%	18%	19%	20%	21%	19%	24%	20%	22%	20%	17%	22%	22%
Haven't heard enough to say	35%	37%	41%	33%	39%	30%	38%	29%	40%	37%	33%	33%	26%	42%	30%	35%	39%

Q19. Do you have a favorable or unfavorable impression of: Businessman Andrew Yang


	Latino National	MX	PR	Cuba	DR	South Amer				Eng Media	<hs< th=""><th>HS Grad</th><th>Some Coll</th><th></th><th>>Imp 2020</th><th></th><th>Knows Undoc</th></hs<>	HS Grad	Some Coll		>Imp 2020		Knows Undoc
Very favorable Somewhat favorable Somewhat unfavorable Very unfavorable TOTAL FAVORABLE TOTAL UNFAVORABLE NO opinion Haven't heard enough to say	8% 20% 9% 7% 28% 16% 21% 35%	8% 21% 11% 7% 28% 17% 19% 36%	7% 13% 8% 5% 20% 13% 22% 45%	2% 2% 8% 10% 4% 18% 35%	8% 45% 5% - 53% 5% 10% 32%	14% 23% 10% 8% 38% 18% 21% 23%	4% 37% 5% 7% 41% 12% 25% 22%	6% 19% 7% 1% 24% 8% 22% 46%	16%	7% 18% 10% 9% 25% 19% 23% 34%	3% 22% 9% 2% 25% 12% 14% 50%	9% 21% 10% 4% 29% 13% 26% 31%	7% 17% 8% 11% 24% 19% 18% 39%	9% 24% 11% 11% 33% 22% 22% 23%		7% 21% 10% 5% 28% 14% 19% 39%	9% 23% 12% 7% 32% 20% 18% 31%

Q20. Do you have a favorable or unfavorable impression of: Activist and Writer Marianne Williamson

	Latino National				1st Gen		3rd Gen	маје	Female	Dem	Rep	Ind/ Oth	Voted GOP	Nvr GOP	18- 29	30- 49	50+
Very favorable Somewhat favorable Somewhat unfavorable Very unfavorable TOTAL FAVORABLE TOTAL UNFAVORABLE No opinion Haven't heard enough to say	12% 22% 8% 9% 34% 1 7% 19% 29%	14% 20% 8% 9% 33% 17% 22% 28%	15% 32% 5% 4% 47% 8% 18% 27%	11% 19% 10% 10% 30% 20% 30%	14% 23% 9% 8% 37% 17% 24% 22%	11% 24% 9% 11% 35% 19% 15% 31%	14% 17% 8% 6% 31% 14% 20% 35%	13% 26% 9% 13% 39% 23% 15% 24%	11% 19% 7% 4% 30% 12% 24% 35%	7% 17% 11% 3% 24% 14% 21% 41%	11% 13% 13% 28% 24% 40% 17% 19%	10% 25% 2% 6% 35% 7% 20% 37%	16% 17% 8% 14% 33% 22% 19% 26%	8% 27% 9% 4% 35% 13% 19% 33%	14% 24% 12% 6% 39% 18% 15% 29%	15% 10% 12% 30%	8% 25% 2% 8% 32% 10% 21% 36%

Q20. Do you have a favorable or unfavorable impression of: Activist and Writer Marianne Williamson

	Latino National	MX	PR	Cuba	DR	South Amer			Both Media	Eng Media	<hs< th=""><th>HS Grad</th><th>Some Coll</th><th>Co11</th><th><=Imp 2020</th><th>Knows Undoc</th></hs<>	HS Grad	Some Coll	Co11	<=Imp 2020	Knows Undoc
Very favorable Somewhat favorable Somewhat unfavorable Very unfavorable TOTAL FAVORABLE TOTAL UNFAVORABLE No opinion Haven't heard enough to say	12% 22% 8% 9% 34% 17% 19% 29%	13% 22% 7% 9% 35% 16% 18% 31%	7% 20% 13% 8% 27% 21% 20% 31%	11% 2% 3% 14% 13% 1 7% 27% 44%	17% 32% 20% 6% 49% 26% 7% 17%	29% 18% 6% 11% 47% 17% 22% 15%	6% 12%	4% 37% 11% 1% 41% 12% 18% 29%		9% 17% 8% 10% 26% 18% 22% 34%	9% 18% 13% 2% 27% 15% 26% 33%	9% 41% 15% 18%	8% 21% 9% 11% 29% 20% 16% 35%	11% 22% 10% 8% 34% 18% 22% 26%	8% 29% 8% 8% 38% 16% 12% 34%	16% 21% 9% 10% 37% 19% 16% 27%







Q21. Do you have a favorable or unfavorable impression of: Montana Governor Steve Bullock

	Latino National					2nd Gen			Female	Dem	Rep		Voted GOP	Nvr GOP	18- 29	30- 49	50+
Very favorable	11%	11%	10%	11%	10%	9%	14%	12%	9%	12%	10%	10%	14%	8%	15%	13%	4%
Somewhat favorable	21%	21%	22%	21%	19%	25%	22%	26%	17%	22%	7%	24%	16%	26%	21%	19%	26%
Somewhat unfavorable	10%	10%	11%	10%	9%	11%	9%	13%	8%	-	4%	3%	14%	7%	12%	11%	7%
Very unfavorable	7%	8%	3%	9%	8%	7%	8%	6%	9%	13%	10%	6%	12%	4%	8%	7%	7%
TOTAL FAVORABLE	32%	32%	32%	32%	28%	34%	35%	38%	26%	34%	17%	34%	30%	33%		32%	30%
TOTAL UNFAVORABLE	18%	18%	15%	19%	17%	17%	18%	19%	16%	13%	13%	10%	26%	11%	21%	18%	14%
No opinion	20%	19%	17%	22%	21%	18%	22%	20%	21%	9%	32%	24%	20%	21%	16%	25%	19%
Haven't heard enough to say	30%	31%	37%	28%	34%	31%	24%	23%	37%	45%	38%	33%	23%	36%	28%	26%	37%

Q21. Do you have a favorable or unfavorable impression of: Montana Governor Steve Bullock

	Latino National	MX	PR	Cuba	DR	South Amer			Both Media	Eng Media	<hs< th=""><th>HS Grad</th><th>Some Coll</th><th></th><th>>Imp 2020</th><th></th><th>Knows Undoc</th></hs<>	HS Grad	Some Coll		>Imp 2020		Knows Undoc
Very favorable Somewhat favorable Somewhat unfavorable Very unfavorable TOTAL FAVORABLE TOTAL UNFAVORABLE No opinion Haven't heard enough to say	11% 21% 10% 7% 32% 18% 20% 30%	9% 21% 11% 7% 29% 18% 19% 34%	14% 21% 7% 4% 35% 11% 17% 37%	26% 29%	23% 44% 13% 67% 13% 8% 13%	17% 14% 20% 14% 31% 34% 19% 16%	38% 5% 9% 50%	15% 18% 4% 3% 33% 7% 19% 41%	12% 19% 17% 7% 31% 23% 16% 29%	9% 23% 8% 9% 32% 16% 23% 28%	9% 21% 8% 3% 30% 11% 48%	11% 23% 9% 5% 34% 14% 26% 27%	10% 14% 14% 10% 24% 21% 30%	10% 30% 9% 13% 40% 22% 17% 21%		9% 18% 9% 4% 27% 13% 24% 36%	14% 9% 34%

Q22. Do you have a favorable or unfavorable impression of: Ohio Representative Tim Ryan

	Latino National				1st Gen		3rd Gen	Male	Female	Dem	Rep	Ind/ Oth	Voted GOP	Nvr GOP	18- 29	30- 49	50+
Very favorable Somewhat favorable Somewhat unfavorable Very unfavorable TOTAL FAVORABLE TOTAL UNFAVORABLE No opinion Haven't heard enough to say	9% 22% 10% 7% 31% 21% 31%	9% 18% 8% 8% 27% 15% 24% 34%	12% 29% 8% 3% 40% 11% 18% 30%	8% 20% 10% 8% 28% 19% 22% 31%	6% 22% 7% 9% 28% 16% 26% 30%	10% 23% 11% 7% 34% 18% 19% 29%	12% 18% 12% 4% 30% 16% 21% 34%	8% 30% 11% 9% 38% 20% 18% 24%	25%	3% 19% 10% 3% 22% 13% 31% 34%	2% 10% 20% 13% 12% 33% 26% 29%	10% 15% 10% 4% 24% 14% 27% 35%	14% 21% 9% 10% 35% 19% 23% 23%	4% 23% 10% 5% 27% 15% 20% 38%	18% 13% 7% 35% 19% 18%	12% 9% 26% 21% 23%	6% 22% 4% 6% 28% 11% 24% 37%

Q22. Do you have a favorable or unfavorable impression of: Ohio Representative Tim Ryan

	Latino National	MX	PR	Cuba	DR	South Amer	Cent Amer	Span Media	Both Media	Eng Media	<hs< th=""><th>HS Grad</th><th>Some Coll</th><th>Co11</th><th></th><th><=Imp 2020</th><th>Knows Undoc</th></hs<>	HS Grad	Some Coll	Co11		<=Imp 2020	Knows Undoc
Very favorable Somewhat favorable Somewhat unfavorable Very unfavorable TOTAL FAVORABLE TOTAL UNFAVORABLE No opinion Haven't heard enough to say	9% 22% 10% 7% 31% 21% 31%	9% 22% 10% 7% 31% 18% 17% 34%	10% 15% 7% 7% 25% 13% 29% 33%	8% 7% 14% 8% 21% 36% 36%	9% 34% 13% - 43% 13% 3% 41%	22% 18% 11% 6% 41% 26% 16%	10%	27% 14% 2% 27% 16% 20% 37%	17% 16%	6% 19% 9% 8% 25% 16% 24% 34%	4% 28% 4% 2% 32% 6% 17% 44%	12% 22% 10% 5% 34% 15% 24% 27%	7% 18% 11% 11% 25% 22% 19% 34%	10% 7%	9% 8% 29%	6% 30% 11% 5% 36% 16% 18% 30%	11% 8% 32% 19%







Q23. Do you have a favorable or unfavorable impression of: New York City Mayor Bill de Blasio

	Latino					2nd				D	D =	- :	Voted	Nvr	18-	30-	ΓΟ.
	National	vote	TUTA	TUTA	Gen	Gen	Gen	мате	remare	Dem	Rep	Oth	GOP	GOP	29	49	50+
Very favorable	12%	12%	14%	11%	11%	12%	10%	13%	11%	6%	14%	9%	14%	10%	12%	16%	6%
Somewhat favorable	21%	19%	28%	19%	23%	21%	22%	28%	15%	25%	5%	25%	20%	23%	28%	14%	24%
Somewhat unfavorable	12%	10%	8%	13%	7%	15%	12%	14%	10%	7%	-	13%	15%	9%	13%	15%	7%
Very unfavorable	14%	16%	5%	17%	14%	11%	16%	16%	11%	4%	39%	14%	20%	9%	6%	19%	15%
TOTAL FAVORABLE	33%	31%	42%	30%	34%	33%	32%	41%	26%	30%	19%	34%	34%	33%	40%	30%	30%
TOTAL UNFAVORABLE	25%	27%	13%	30%	21%	26%	28%	29%	21%	11%	39%	27%	34%	18%	19%	33%	22%
No opinion	20%	19%	19%	20%	23%	19%	17%	16%	24%	31%	18%	21%	17%	23%	17%	20%	22%
Haven't heard enough to say	22%	23%	26%	20%	21%	22%	23%	14%	29%	28%	24%	19%	15%	27%	24%	16%	26%

Q23. Do you have a favorable or unfavorable impression of: New York City Mayor Bill de Blasio

	Latino National	MX	PR	Cuba	DR	South Amer			Both Media	Eng Media	<hs< th=""><th>HS Grad</th><th>Some Coll</th><th></th><th>>Imp 2020</th><th><=Imp 2020</th><th>Knows Undoc</th></hs<>	HS Grad	Some Coll		>Imp 2020	<=Imp 2020	Knows Undoc
Very favorable	12%	10%	15%	3%	28%	21%	5%	10%	20%	7%	12%	13%	6%	16%	12%	10%	15%
Somewhat favorable	21%	21%	20%	-	38%	27%	31%	27%	24%	19%	22%	22%	17%	25%	24%	15%	23%
Somewhat unfavorable	12%	10%	13%	14%	4%	23%	17%	_	12%	14%	5%	13%	13%	12%	11%	13%	13%
Very unfavorable	14%	11%	15%	28%	9%	17%	15%	10%	10%	17%	4%	10%	18%	21%	14%	11%	14%
TOTAL FAVORABLE	33%	31%	35%	3%	66%	48%	36%	37%	44%	26%	34%	35%	24%	41%	36%	25%	38%
TOTAL UNFAVORABLE	25%	21%	28%	42%	13%	39%	32%	10%	21%	31%	10%	24%	31%	34%	25%	25%	27%
No opinion	20%	21%	15%	37%	11%	7%	21%	19%	19%	21%	20%	24%	20%	13%	18%	26%	17%
Haven't heard enough to say	22%	27%	21%	18%	10%	6%	11%	34%	15%	23%	36%	17%	25%	13%	21%	24%	19%

Q24. Now thinking ahead to the 2020 election for President of the United States, do you plan to vote for (ROTATE: Donald Trump or the Democrat candidate)?

	Latino National	Lkly Vote	Span Intv	Eng Intv	1st Gen	2nd Gen	3rd Gen	Male	Female	Dem	Rep		Voted GOP	Nvr GOP	18- 29	30- 49	50+
Will vote for Donald Trump	11%	13%	6%	13%	12%	8%	15%	13%	9%	1%	37%	4%	22%	1%	8%	12%	13%
Undecided - leaning to Trump	5%	4%	3%	6%	4%	4%	7%	6%	3%	2%	17%	5%	8%	2%	4%	5%	5%
Will vote for the Democrat	62%	70%	72%	58%	64%	66%	53%	58%	66%	63%	29%	27%	44%	78%	56%	62%	65%
Undecided - leaning to Democrat	11%	9%	8%	13%	9%					23%	3%	16%	14%	9%	19%	9%	9%
TOTAL TRUMP	16%	17%	9%	18%	16%	13%	23%	19%	13%	3%	54%	9%	30%	4%			18%
TOTAL DEMOCRAT	73%	79%	80%	71%	73%	77%	68%	71%	75%	86%	32%	43%	57%	87%	75%	71%	74%
Undecided - don't know	11%	4%	11%	11%	12%	10%	9%	10%	12%	11%	14%	48%	13%	10%	13%	12%	8%

Q24. Now thinking ahead to the 2020 election for President of the United States, do you plan to vote for (ROTATE: Donald Trump or the Democrat candidate)?

	Latino National	MX	PR	Cuba	DR	South Amer	Cent Amer	Span Media	Both Media	Eng Media	<hs< th=""><th>HS Grad</th><th>Some Coll</th><th>Co11</th><th>>Imp 2020</th><th><=Imp 2020</th><th>Knows Undoc</th></hs<>	HS Grad	Some Coll	Co11	>Imp 2020	<=Imp 2020	Knows Undoc
Will vote for Donald Trump Undecided - leaning to Trump	11% 5%	10%	9% 4%	27% 1%	4% 8%	17% 7%	5% 5%	4% 4%	8% 4%	14%	3% 1%	8% 5%	14% 7%	16% 5%	12%	9% 9%	10% 4%
Will vote for the Democrat Undecided - leaning to Democrat TOTAL TRUMP	62% 11% 16%	67% 10% 14%	62% 10% 13%		72% 6% 12%	50% 19% 24%	59% 13% 11%	79% 7% 8%	10% 12%	56% 13% 19%	71% 8% 4%	61% 14% 13%		21%	15%	45% 14% 17%	64% 12% 14%
TOTAL DEMOCRAT Undecided - don't know	73% 11%	77% 10%	72% 15%	58% 14%	78% 10%	69% 6%	72% 18%	86% 6%	76% 12%	69% 11%	79% 17%	75% 12%	71% 8%	70% 10%		59% 24%	







Q25. Okay, which of the following three statements do you agree with most:

	Latino National	Lkly Vote	Span Intv	Eng Intv	1st Gen	2nd Gen	3rd Gen	Male	Female	Dem			Voted GOP				50+
I am voting in 2020 because I want to support the Democratic cand	51%	55%	41%	54%	47%	49%	58%	50%	51%	34%	13%	23%	44%	56%	51%	55%	46%
I am voting in 2020 because I want to support the Republican cand	13%	12%	5%	16%	11%	11%	17%	14%	12%	4%	43%	10%	25%	3%	11%	12%	16%
I am voting in 2020 because I want	32%	30%	47%	27%	35%	35%	25%	32%	33%	50%	34%	64%	26%	38%	34%	30%	33%
to support the Latino community Don't Know/Refused	4%	3%	6%	3%	7%	5%	-	3%	5%	12%	10%	3%	5%	3%	4%	3%	5%

Q25. Okay, which of the following three statements do you agree with most:

	Latino National	MX	PR	Cuba	DR	South Amer	Cent Amer	Span Media	Both Media	Eng Media	<hs< th=""><th>HS Grad</th><th>Some Coll</th><th>Co11</th><th>>Imp 2020</th><th><=Imp 2020</th><th>Knows Undoc</th></hs<>	HS Grad	Some Coll	Co11	>Imp 2020	<=Imp 2020	Knows Undoc
I am voting in 2020 because I want to support the Democratic cand	51%	50%	56%	47%	62%	48%	51%	41%	46%	55%	47%	47%	51%	57%	54%	40%	49%
I am voting in 2020 because I want to support the Republican cand	13%	11%	12%	31%	4%	15%	13%	3%	11%	16%	6%	9%	17%	17%	11%	19%	11%
I am voting in 2020 because I want to support the Latino community	32%	34%	31%	22%	29%	35%	33%	51%	40%	24%	40%	39%	29%	24%	31%	36%	35%
Don't Know/Refused	4%	6%	1%	-	5%	2%	2%	4%	3%	4%	8%	5%	3%	2%	4%	5%	5%

Q26. Okay, and what if the candidates for President are (ROTATE: Trump or Biden)?

	Latino National				Gen			ма1е	Female	Dem	Rep	Oth	GOP	NV GOP	18- 29	30- 49	50+
Will vote for Donald Trump	10%	12%	6%	11%	13%	6%	13%	13%	7%		63%	3%	19%	 2%	7%	6%	18%
Undecided - leaning to Trump	5%	2%	2%	6%	5%	5%	4%	6%	5%	1%	22%	4%	8%	2%	5%	7%	4%
Will vote for the Joe Biden	57%	66%	67%		62%	60%	50%	56%	58%	59%	_	29%	47%	65%	56%		58%
Undecided - leaning to Biden	14%	12%	13%	14%	11%	15%	17%	13%	14%	19%	-	12%	16%	12%	13%	14%	14%
TOTAL TRUMP	15%		8%	17%	18%	11%	17%			1%	86%	7%	27%	5%			22%
TOTAL BIDEN	71%		80%	69%	73%	74%	67%	70%	72%	78%	-	41%	63%	78%			
Undecided - don't know how I will vote	14%	9%	12%	14%	9%	15%	16%	12%	16%	21%	14%	52%	9%	18%	19%	18%	6%

Q26. Okay, and what if the candidates for President are (ROTATE: Trump or Biden)?

	Latino National	MX	PR	Cuba	DR	South			Both Media	Eng Media	<hs< th=""><th>HS Grad</th><th>Some Coll</th><th></th><th></th><th></th><th>Knows Undoc</th></hs<>	HS Grad	Some Coll				Knows Undoc
Will vote for Donald Trump	10%	10%	7%	23%	24%		3%	4%	8%	12%		3%	18%	13%	11%	7%	8%
Undecided - leaning to Trump	5%	1%	4%	6%	26%	6%	19%	3%	5%	6%	9%	2%	8%	4%	1%	14%	5%
Will vote for the Joe Biden	57%	62%	70%	38%	26%	51%	48%	62%	61%	54%	51%	63%	52%	59%	61%	47%	60%
Undecided - leaning to Biden	14%	15%	3%	8%	5%	25%	14%	12%	14%	14%	17%	15%	11%	13%	15%	12%	14%
TOTAL TRUMP	15%	11%	11%	30%	50%	14%	22%	8%	13%	18%	11%	4%	26%	17%	13%	21%	13%
TOTAL BIDEN	71%	78%	72%	46%	31%	76%	62%	74%	76%	68%	68%	78%	63%	72%	76%	59%	75%
Undecided - don't know how I will	14%	11%	17%	24%	19%	10%	17%	18%	12%	14%	21%	17%	11%	10%	11%	20%	12%
vote																	







Q27. Okay, and what if the candidates for President are (ROTATE: Trump or Sanders)?

	Latino											Ind/	Voted	Nvr	18-	30-	
	National	Vote	Intv	Intv	Gen	Gen	Gen	Male	Female	Dem	Rep	Oth	GOP	GOP	29	49	50+
Will vote for Donald Trump	15%	17%	5%	19%	12%	13%		19%	11%	9%	56%	7%	31%	1%	11%	20%	14%
Undecided - leaning to Trump	3%	2%	1%	4%	1%	5%	2%	4%	2%	3%	16%	-	4%	1%	3%	5%	*%
Will vote for the Bernie Sanders	59%	67%	71%	54%	65%	60%	51%	59%	59%	67%	13%	29%	39%	77%	51%	57%	65%
Undecided - leaning to Sanders	12%	7%	11%	13%	10%	13%	13%	12%	13%	16%	-	35%	12%	13%	22%	10%	7%
TOTAL TRUMP	18%	18%	6%	23%	13%	18%	26%	23%	13%	11%	72%	7%	35%	3%	14%	25%	14%
TOTAL SANDERS	71%	74%	82%	67%	75%	73%	64%	71%	72%	82%	13%	64%	51%	90%	73%	67%	72%
Undecided - don't know how I will vote	11%	8%	12%	11%	12%	9%	10%	6%	16%	7%	15%	29%	14%	8%	13%	8%	13%

Q27. Okay, and what if the candidates for President are (ROTATE: Trump or Sanders)?

	Latino National	MX	PR	Cuba	DR	South Amer				Eng Media	<hs< th=""><th>HS Grad</th><th>Some Coll</th><th></th><th>>Imp 2020</th><th></th><th>Knows Undoc</th></hs<>	HS Grad	Some Coll		>Imp 2020		Knows Undoc
Will vote for Donald Trump Undecided - leaning to Trump Will vote for the Bernie Sanders Undecided - leaning to Sanders TOTAL TRUMP TOTAL SANDERS Undecided - don't know how I will vote	15% 3% 59% 12% 18% 71% 11%	14% 4% 60% 12% 18% 72% 10%	15% - 58% 9% 15% 67% 18%	36% - 50% 2% 36% 52% 12%	78% 16% - 93% 7%	16% 7% 46% 27% 23% 73% 4%	12% - 85% - 12% 85% 3%	7% - 71% 16% 7% 87% 5%	12% 3% 56% 13% 16% 69% 15%	18% 3% 58% 11% 22% 69% 10%	5% 3% 66% 7% 9% 73% 18%	13% 2% 56% 19% 15% 75% 10%	15% 2% 64% 8% 18% 72% 10%	24% 5% 50% 13% 29% 63% 7%		18% 5% 36% 19% 23% 55% 22%	15% 3% 61% 14% 18% 75% 6%

Q28. Okay, and what if the candidates for President are (ROTATE: Trump or Warren)?

	Latino National	Lkly Vote	Span Intv	Eng Intv	1st Gen	2nd Gen			Female	Dem	Rep		Voted GOP	Nvr GOP	18- 29	30- 49	50+
Will vote for Donald Trump	15%	18%	13%	15%	17%	12%	17%	20%	9%	2%	43%	5%	29%	2%	7%	16%	20%
Undecided - leaning to Trump	5%	4%	4%	6%	2%	5%	8%	4%	6%	6%	-	7%	10%	1%	8%	3%	5%
Will vote for the Elizabeth Warren	55%	57%	57%	53%	56%	60%	40%	51%	58%	75%	36%	33%	39%	68%	53%	54%	54%
Undecided - leaning to Warren	10%	10%	16%	8%	13%	7%	13%	13%	7%	6%	_	18%	9%	11%	8%	12%	11%
TOTAL TRUMP	20%	21%	17%	21%	19%	17%	26%	24%	15%	8%	43%	12%	39%	3%	15%	19%	25%
TOTAL WARREN	65%	67%	73%	61%	68%	67%		64%		81%	36%	51%	48%	79%	62%	66%	65%
Undecided - don't know how I will	16%	12%	10%	18%	12%	15%	21%	12%	19%	10%	20%	37%	13%	17%	23%	15%	9%
vote																	

Q28. Okay, and what if the candidates for President are (ROTATE: Trump or Warren)?

Undecided - leaning to Trump 5% 3% 5% - 3% 8% 18% - 6% 5% 2% 5% 5% 7% 4% 9% 6		Latino National	MX	PR	Cuba	DR	South Amer	Cent Amer	Span Media	Both Media	Eng Media	<hs< th=""><th>HS Grad</th><th>Some Coll</th><th>Co11</th><th></th><th><=Imp 2020</th><th>Knows Undoc</th></hs<>	HS Grad	Some Coll	Co11		<=Imp 2020	Knows Undoc
Undecided - leaning to warren 10% 12% 12% - 15% 10% 4% 15% 11% 9% 15% 9% 11% 10% 12% 7% 6 TOTAL TRUMP 20% 16% 21% 26% 6% 29% 31% - 16% 25% 9% 23% 19% 22% 19% 22% 20 TOTAL WARREN 65% 70% 67% 50% 83% 50% 47% 93% 70% 58% 79% 65% 58% 63% 68% 57% 63	Undecided - leaning to Trump Will vote for the Elizabeth Warren Undecided - leaning to Warren TOTAL TRUMP TOTAL WARREN	5% 55% 10% 20% 65%	3% 58% 12% 16% 70%	5% 56% 12% 21% 67%	50% - 26% 50%	3% 69% 15% 6% 83%	8% 40% 10% 29% 50%	18% 44% 4% 31% 47%	78% 15% - 93%	6% 59% 11% 16% 70%	5% 48% 9% 25% 58%	2% 63% 15% 9% 79%	56% 9% 23% 65%	47% 11% 19% 58%	7% 53% 10% 22% 63%	4% 56% 12% 19% 68%	9% 50% 7% 22% 57%	







Q29. Okay, and what if the candidates for President are (ROTATE: Trump or Harris)?

	Latino National					2nd Gen			Female	Dem	Rep		Voted GOP	Nvr GOP	18- 29	30- 49	50+
Will vote for Donald Trump Undecided - leaning to Trump Will vote for the Kamala Harris Undecided - leaning to Harris TOTAL TRUMP TOTAL HARRIS Undecided - don't know how I will vote	11% 5% 52% 14% 16% 65% 19%	12% 3% 61% 9% 15% 71%	7% 4% 60% 15% 10% 75% 15%	12% 5% 50% 13% 17% 63% 20%	15% 5% 57% 9% 20% 66% 15%	7% 2% 58% 16% 9% 74% 18%	14% 8% 38% 16% 22% 54% 24%	14% 5% 47% 16% 19% 63% 18%	8% 4% 57% 11% 13% 68% 19%	61% 16% - 77% 23%	63% 6% - - 70% - 30%	3% 3% 28% 14% 6% 43% 51%	21% 6% 44% 14% 28% 58% 14%	2% 3% 59% 13% 6% 72% 23%		7% 4% 53% 15% 12% 68% 20%	18% 7% 54% 10% 25% 64% 12%

Q29. Okay, and what if the candidates for President are (ROTATE: Trump or Harris)?

	Latino National	MX	PR	Cuba	DR	South			Both Media	Eng Media	<hs< th=""><th>HS Grad</th><th>Some Coll</th><th>Co11</th><th></th><th><=Imp 2020</th><th>Knows Undoc</th></hs<>	HS Grad	Some Coll	Co11		<=Imp 2020	Knows Undoc
Will vote for Donald Trump	11%	10%	8%	23%	24%	14%	3%	7%	8%	13%	2%	3%	20%	14%	12%	9%	10%
Undecided - leaning to Trump	5%	3%	3%	6%	26%	7%	3%	3%	5%	5%	17%	2%	6%	2%	3%	9%	3%
Will vote for the Kamala Harris	52%	57%	51%	32%	16%	55%	47%	65%	61%	45%	49%	51%	48%	59%	58%	38%	56%
Undecided - leaning to Harris	14%	16%	16%	5%	_	16%	12%	5%	13%	16%	12%	16%	9%	18%	13%	15%	15%
TOTAL TRUMP	16%	13%	11%	30%	50%	21%	6%	10%	14%	18%	18%	5%	26%	16%	15%	18%	13%
TOTAL HARRIS	65%	73%	66%	37%	16%	71%	59%	70%	73%	60%	61%	67%	57%	77%	71%	53%	71%
Undecided - don't know how I will	19%	14%	23%	33%	33%	8%	35%	20%	13%	22%	21%	28%	17%	7%	15%	29%	16%
vote																	

Q30. Okay, and what if the candidates for President are (ROTATE: Trump or Castro)?

	Latino National			Eng Intv	1st Gen	2nd Gen	3rd Gen	Male	Female	Dem	Rep		Voted GOP	Nvr GOP	18- 29	30- 49	50+
Will yote for Donald Trump	14%	16%	3%		9%		24%	18%		5%	56%	6%	29%	2%			12%
Undecided - leaning to Trump Will vote for the Julian Castro	4% 51%	2% 58%	2% 61%	5% 46%	3% 54%	5% 52%	3% 46%			7% 48%	15% 8%	2% 31%	7% 36%	1% 64%	3% 40%		2% 60%
Undecided - leaning to Castro TOTAL TRUMP	15% 18%	12% 18%	16% 5%		15% 12%	18%		15% 25%		23% 12%	- 71%	21% 9%	10% 36%	19% 3%			8% 14%
TOTAL CASTRO	66%	70%	78%	61%	69%	70%	56%	64%	68%	70%	8%	52%	46%	83%	66%	62%	69%
Undecided - don't know how I will	16%	12%	17%	15%	19%	11%	17%	11%	21%	18%	21%	39%	18%	14%	20%	11%	17%

Q30. Okay, and what if the candidates for President are (ROTATE: Trump or Castro)?

National MX PR Cuba DR Amer Amer Media Media Media <hs 2020="" 2020<="" coll="" grad="" th=""><th></th><th></th></hs>		
Undecided - leaning to Trump	6% 13% 8% 5% 44% 53% 6% 17% 24% 18% 60% 70%	







Q31. Okay, and what if the candidates for President are (ROTATE: Trump or Booker)?

	Latino	Lkly	Span	Eng	1st	2nd	3rd					Ind/	Voted	Nvr	18-	30-	
	National	Vote	Intv	Intv	Gen	Gen	Gen	Male	Female	Dem	Rep	Oth	GOP	GOP	29	49	50+
Will vote for Donald Trump Undecided - leaning to Trump	16% 5%	19% 3%	16% 4%	16% 5%	17% 5%	13% 4%	19% 6%	21% 5%	11% 4%	2% 5%	35% 17%	10% 8%	31% 8%	3% 2%	10% 4%	17% 3%	22% 8%
Will vote for the Cory Booker	49%	54%	46%	50%	47%	57 %	35%	43%	55%	48%	27%	23%	32%	63%	48%	47%	49%
Undecided - leaning to Booker	17%	13%	23%	14%			25%	18%	15%	20%	21%	20%	16%	17%		20%	13%
TOTAL TRUMP	21%	22%	20%	21%	22%			25%	16%	7%	52%		39%	5%			30%
TOTAL BOOKER	65%	67%	69%	64%				61%	70%	67%	48%		49%	79%			
Undecided - don't know how I will vote	14%	10%	11%	15%	15%	13%	15%	13%	14%	25%	-	39%	12%	16%	23%	13%	8%

Q31. Okay, and what if the candidates for President are (ROTATE: Trump or Booker)?

												Undoc
9% 63% 22% 9% 84% 7%	6% 38% 13%	3% 21% 26% 27%	3% 55% 31% 3% 87% 11%	12% 2% 56% 13% 14% 70% 16%	21% 6% 44% 16% 27% 60% 13%	7% 2% 57% 21% 9% 79% 12%	19% 5% 45% 20% 24% 66% 10%	15% 20%	12% 23%			17% 5% 51% 14% 22% 65% 13%
	9% 63% 22% 9% 84%	9% 6% 63% 38% 22% 13% 9% 35% 84% 52%	9% 6% 3% 63% 38% 21% 22% 13% 26% 9% 35% 27% 84% 52% 47%	9% 6% 3% 3% 63% 38% 21% 55% 22% 13% 26% 31% 9% 35% 27% 3% 84% 52% 47% 87%	9% 6% 3% 3% 2% 63% 38% 21% 55% 56% 22% 13% 26% 31% 13% 9% 35% 27% 3% 14% 84% 52% 47% 87% 70%	9% 6% 3% 3% 2% 6% 63% 38% 21% 55% 56% 44% 22% 13% 26% 31% 13% 16% 9% 35% 27% 3% 14% 27% 84% 52% 47% 87% 70% 60%	9% 6% 3% 3% 2% 6% 2% 63% 38% 21% 55% 56% 44% 57% 22% 13% 26% 31% 13% 16% 21% 9% 35% 27% 3% 14% 27% 9% 84% 52% 47% 87% 70% 60% 79%	9% 6% 3% 3% 2% 6% 2% 5% 63% 38% 21% 55% 56% 44% 57% 45% 22% 13% 26% 31% 13% 16% 21% 20% 9% 35% 27% 3% 14% 27% 9% 24% 84% 52% 47% 87% 70% 60% 79% 66%	9% 6% 3% 3% 2% 6% 2% 5% 6% 63% 38% 21% 55% 56% 44% 57% 45% 43% 22% 13% 26% 31% 13% 16% 21% 20% 15% 9% 35% 27% 3% 14% 27% 9% 24% 20% 84% 52% 47% 87% 70% 60% 79% 66% 58%	- 29% 24% - 12% 21% 7% 19% 15% 18% 9% 6% 3% 3% 2% 6% 2% 5% 6% 5% 63% 38% 21% 55% 56% 44% 57% 45% 43% 52% 22% 13% 26% 31% 13% 16% 21% 20% 15% 12% 9% 35% 27% 3% 14% 27% 9% 24% 20% 23% 84% 52% 47% 87% 70% 60% 79% 66% 58% 64%	- 29% 24% - 12% 21% 7% 19% 15% 18% 16% 9% 6% 3% 3% 2% 6% 2% 5% 6% 5% 3% 63% 38% 21% 55% 56% 44% 57% 45% 43% 52% 53% 22% 13% 26% 31% 13% 16% 21% 20% 15% 12% 16% 9% 35% 27% 3% 14% 27% 9% 24% 20% 23% 19% 84% 52% 47% 87% 70% 60% 79% 66% 58% 64% 69%	9% 6% 3% 3% 2% 6% 2% 5% 6% 5% 3% 10% 63% 38% 21% 55% 56% 44% 57% 45% 43% 52% 53% 38% 22% 13% 26% 31% 13% 16% 21% 20% 15% 12% 16% 17% 9% 35% 27% 3% 14% 27% 9% 24% 20% 23% 19% 26% 84% 52% 47% 87% 70% 60% 79% 66% 58% 64% 69% 55%

Q32. In what you have seen so far in the presidential primary campaign, would you say the Democratic candidates are currently doing a good job of reaching out to [Hispanic/Latinos], that they don't care too much about [Hispanic/Latinos], or that they are being hostile towards [Hispanic/Latinos]?

	Latino National						Male	Female	Dem	Rep		Voted GOP	Nvr GOP		30- 49	50+
Doing a good job Don't care too much Being hostile	56% 33% 11%	64% 27% 9%	60% 31% 9%	31%	33%	33%		55% 32% 13%		39%	52%	48% 41% 11%	26%	38%		60% 34% 7%

Q32. In what you have seen so far in the presidential primary campaign, would you say the Democratic candidates are currently doing a good job of reaching out to [Hispanic/Latinos], that they don't care too much about [Hispanic/Latinos], or that they are being hostile towards [Hispanic/Latinos]?

	Latino National	MX	PR	Cuba	DR	South Amer			Both Media	Eng Media	<hs< th=""><th>HS Grad</th><th>Some Coll</th><th>Co11</th><th></th><th></th><th>Knows Undoc</th></hs<>	HS Grad	Some Coll	Co11			Knows Undoc
Doing a good job	56%	58%	59%	45%	51%	52%	43%	65%	57%	53%	55%	56%	52%	61%	60%	44%	55%
Don't care too much	33%	30%	29%	44%	25%	39%	48%	29%	31%	35%	33%	30%	38%	30%	30%	41%	34%
Being hostile	11%	12%	12%	11%	24%	9%	9%	6%	12%	12%	12%	13%	11%	9%	10%	15%	11%







Q33. And how about Donald Trump and the Republicans? Would you say the Republican Party is currently doing a good job of reaching out to [Hispanic/Latinos], that they don't care too much about [Hispanic/Latinos], or that they are being hostile towards [Hispanic/Latinos]?

	Latino National	Lkly Vote	Span Intv	Eng Intv	1st Gen	2nd Gen	3rd Gen	Male	Female	Dem	Rep		Voted GOP	Nvr GOP			50+
Doing a good job Don't care too much Being hostile	20% 29% 50%	25%	38%	26%	33%	19% 29% 52%	24%	28%	31%	30%	50% 35% 16%	40%	38% 27% 35%		33%	30%	19% 24% 57%

033. And how about Donald Trump and the Republicans? Would you say the Republican Party is currently doing a good job of reaching out to [Hispanic/Latinos], that they don't care too much about [Hispanic/Latinos], or that they are being hostile towards [Hispanic/Latinos]?

	Latino National	MX	PR	Cuba	DR					Eng Media	<hs< th=""><th></th><th>Some Coll</th><th></th><th></th><th></th><th>Knows Undoc</th></hs<>		Some Coll				Knows Undoc
Doing a good job	20%	19%	17%	24%	15%	26%	21%	11%	18%	23%	16%	18%	20%	26%	27%	23%	22%
Don't care too much	29%	31%	20%	26%	38%	33%	36%	42%	33%	25%	44%	27%	29%	24%		36%	31%
Being hostile	50%	50%	63%	50%	48%	41%	43%	46%	50%	52%	40%	55%	51%	49%		40%	47%

Q34. Compared to the last presidential election 2016, do you think it is more important to vote in 2020, less important to vote in 2020, or has the same level of importance as last time?

	Latino Lkl National Vot						Female	Dem			Voted GOP	Nvr GOP		30- 49	50+
More important to vote in 2020 Less important to vote in 2020 Same level of importance as last time	Q /0	73% 73% 7% 20%	5%	6%	7%	6%		75% 3% 22%	15%	15%	69% 9% 23%		10%		3%

034. Compared to the last presidential election 2016, do you think it is more important to vote in 2020, less important to vote in 2020, or has the same level of importance as last time?

	Latino National	MX	PR	Cuba	DR			Both Media	Eng Media	<hs< th=""><th></th><th>Some Coll</th><th></th><th></th><th></th><th>Knows Undoc</th></hs<>		Some Coll				Knows Undoc
More important to vote in 2020 Less important to vote in 2020 Same level of importance as last time	73% 6% 20%	73% 5% 22%	79% 5% 17%	71% - 29%	80% 9% 11%	11%	72% 7% 21%	75% 5% 20%	72% 7% 21%	69% 5% 26%	8%	7%	76% 4% 20%	100%	23% 77%	74% 9% 17%

Q35. Please indicate if you agree or disagree with each of the following statements: Congress should pass a law expanding background checks to all gun sales and transfers

	Latino National				1st Gen	2nd Gen	3rd Gen	маје	Female	Dem	Rep	Ind/ Oth	Voted GOP	Nvr GOP	18- 29	30- 49	50+
Strongly agree	76%	84%	73%	77%	77%	76%	77%	73%	79%	72%	51%	70%	69%	82%	69%	77%	84%
Somewhat agree	16%	10%	19%	15%	16%	15%	15%	18%	14%	19%	28%	20%	21%	12%	21%	15%	10%
Somewhat disagree	5%	4%	7%	4%	5%	6%	4%	5%	5%	4%	14%	7%	5%	5%	8%	4%	2%
Strongly disagree	3%	3%	2%	3%	3%	2%	4%	4%	2%	4%	6%	4%	5%	1%	2%	3%	3%
TOTAL AGREE TOTAL DISAGREE	92%	94%	91%	92%	93%	92%	92%	91%	94%	92%	79%	89%	90%	94%	90%	92%	95%
	8%	6%	9%	8%	7%	8%	8%	9%	6%	8%	21%	11%	10%	6%	10%	8%	5%







Q35. Please indicate if you agree or disagree with each of the following statements: Congress should pass a law expanding background checks to all gun sales and transfers

	Latino National	MX	PR	Cuba	DR	South Amer			Both Media	Eng Media	<hs< th=""><th>HS Grad</th><th>Some Coll</th><th></th><th></th><th></th><th>Knows Undoc</th></hs<>	HS Grad	Some Coll				Knows Undoc
Strongly agree Somewhat agree	76% 16%	77% 15%	86% 11%	88% 9%	79% 16%	66% 23%		69% 24%	78% 14%	76% 16%	21%	80% 11%	77% 15%	73% 20%	82% 12%	61% 27%	75% 17%
Somewhat disagree Strongly disagree	5% 3%	5% 2%	3%	1% 1%	- 5%	7% 3%	10% 2%	5% 2%	6% 2%	4% 3%	4% 2%	6% 3%	5% 4%	5% 2%	4% 3%	9% 4%	5% 3%
TOTAL AGREE TOTAL DISAGREE	92% 8%	92% 8%	97% 3%	97% 3%	95% 5%		87% 13%	92% 8%	92% 8%	92% 8%	94% 6%	91% 9%		93% 7%	94% 6%	87% 13%	

Q36. Please indicate if you agree or disagree with each of the following statements: Congress should pass red flag laws that help law enforcement to temporarily remove guns from those deemed to pose an imminent danger to themselves or others

	Latino National	Lkly Vote	Span Intv	Eng Intv	1st Gen	2nd Gen	3rd Gen	Male	Female	Dem	Rep	- /	Voted GOP	Nvr GOP	18- 29	30- 49	50+
Strongly agree Somewhat agree Somewhat disagree Strongly disagree TOTAL AGREE TOTAL DISAGREE	69% 20% 8% 3% 89% 11%	78% 13% 6% 3% 91% 9%	74% 20% 5% 1% 94% 6%	68% 20% 9% 4% 87% 13%	76% 17% 5% 2% 93% 7%	67% 22% 9% 2% 89% 11%	67% 18% 10% 5% 85% 15%	64% 23% 9% 3% 88% 12%	74% 16% 7% 2% 91%	70% 23% 5% 2% 93% 7%	43% 27% 18% 12% 70% 30%	56% 21% 19% 4% 77% 23%	62% 24% 9% 5% 86% 14%	76% 16% 7% 1% 92% 8%	60% 26% 11% 3% 85% 15%	68% 22% 8% 2% 90% 10%	5% 4% 91%

Q36. Please indicate if you agree or disagree with each of the following statements: Congress should pass red flag laws that help law enforcement to temporarily remove guns from those deemed to pose an imminent danger to themselves or others

	Latino National	MX	PR	Cuba	DR	South Amer			Eng Media	<hs< th=""><th>HS Grad</th><th>Some Coll</th><th></th><th></th><th></th><th>Knows Undoc</th></hs<>	HS Grad	Some Coll				Knows Undoc
Strongly agree Somewhat agree Somewhat disagree Strongly disagree TOTAL AGREE TOTAL DISAGREE	69% 20% 8% 3% 89% 11%	68% 21% 8% 3% 89% 11%	82% 10% 6% 2% 93% 7%	74% 17% 6% 3% 91% 9%	79% 13% 5% 3% 92% 8%	68% 17% 11% 4% 86% 14%	52% 37% 10% 1% 89% 11%	73% 18% 7% 1% 92% 8%	67% 20% 8% 4% 88% 12%	68% 23% 8% 1% 91% 9%	68% 19% 10% 3% 86% 14%	69% 21% 7% 3% 89% 11%	75% 17% 5% 3% 92% 8%	16%	53% 31% 13% 3% 83% 17%	67% 21% 8% 3% 88% 12%

Q37. Please indicate if you agree or disagree with each of the following statements: Congress should ban the sale of assault weapons like the AR-15 rifle

	Latino National	Lkly Vote	Span Intv	Eng Intv	1st Gen	2nd Gen	3rd Gen	маје	Female	Dem	Rep	- /	Voted GOP	Nvr GOP	18- 29	30- 49	50+
Strongly agree Somewhat agree Somewhat disagree	65% 19% 9%	73% 13% 7%	75% 16% 7%	61% 20% 10%	71% 17% 7%	62% 22% 10%	63% 14% 12%	60% 21% 9%	70% 17% 10%	64% 21% 10%	44% 18% 27%	49% 28% 14%	56% 20% 11%	72% 17% 8%	53% 24% 14%	21%	79% 10% 7%
Strongly disagree TOTAL AGREE TOTAL DISAGREE	7% 84% 16%	7% 86% 14%	2% 91% 9%		5% 88% 12%	7% 84% 16%	11% 77% 23%	11% 80% 20%	3% 87% 13%	5% 85% 15%	11% 62% 38%	9% 77% 23%	12% 77% 23%	3% 90% 10%	9% 77% 23%	83%	4% 90% 10%







Q37. Please indicate if you agree or disagree with each of the following statements: Congress should ban the sale of assault weapons like the AR-15 rifle

	Latino National	MX	PR	Cuba	DR	South Amer			Both Media	Eng Media	<hs< th=""><th></th><th>Some Coll</th><th></th><th></th><th>Knows Undoc</th></hs<>		Some Coll			Knows Undoc
Strongly agree Somewhat agree Somewhat disagree Strongly disagree TOTAL AGREE TOTAL DISAGREE	65% 19% 9% 7% 84% 16%	64% 19% 9% 8% 83% 17%	75% 15% 8% 2% 90% 10%	66% 23% 3% 8% 89% 11%	70% 9% 17% 4% 79% 21%	66% 19% 10% 6% 85% 15%	67% 15% 11% 7% 82% 18%	74% 16% 5% 4% 91%	62% 24% 8% 6% 86% 14%	64% 16% 11% 8% 81% 19%	65% 21% 10% 3% 87% 13%	66% 17% 11% 7% 82% 18%	63% 19% 8% 10% 81% 19%	67% 19% 9% 6% 86% 14%	51% 28% 13% 8% 79% 21%	20% 9% 8% 83%

Q38. Please indicate if you agree or disagree with each of the following statements: White supremacist groups pose a threat to the United States today

	Latino National	Lkly Vote	Span Intv	Eng Intv	1st Gen	2nd Gen	3rd Gen	маlе	Female	Dem	Rep	Voted GOP	Nvr GOP	18- 29	30- 49	50+
Strongly agree Somewhat agree Somewhat disagree Strongly disagree TOTAL AGREE TOTAL DISAGREE	57% 27% 11% 5% 84% 16%	68% 20% 8% 4% 88% 12%	51% 29% 14% 6% 81% 19%	59% 26% 10% 5% 85% 15%	54% 26% 13% 6% 81% 19%	56% 29% 11% 4% 85% 15%	64% 24% 7% 5% 88% 12%	59% 24% 10% 6% 84% 16%	55% 29% 12% 4% 84% 16%	67% 24% 7% 2% 91%	18% 52% 15% 15% 70% 30%	49% 30% 14% 7% 79% 21%	64% 24% 9% 3% 88% 12%	6% 81%	7% 83%	25% 10% 2% 87%

Q38. Please indicate if you agree or disagree with each of the following statements: White supremacist groups pose a threat to the United States

	Latino National	MX	PR	Cuba	DR	South Amer			Both Media	Eng Media	<hs< th=""><th>HS Grad</th><th>Some Coll</th><th>Coll</th><th></th><th><=Imp 2020</th><th>Knows Undoc</th></hs<>	HS Grad	Some Coll	Coll		<=Imp 2020	Knows Undoc
Strongly agree Somewhat agree Somewhat disagree Strongly disagree	57% 27% 11% 5%	57% 27% 11% 6%	69% 21% 8% 2%	54% 22% 16% 8%	48% 37% 13% 3%	53% 24% 15% 7%	58% 29% 11% 2%	53% 30% 15% 1%	59% 24% 12% 6%	57% 27% 10% 6%	46% 35% 13% 6%	5%	60% 26% 9% 5%	56% 27% 11% 5%	23% 8% 4%	37% 36% 19% 8%	4%
TOTAL AGREE TOTAL DISAGREE	84% 16%	84% 16%	90% 10%	76% 24%	85% 15%	77% 23%	88% 12%	83% 17%	82% 18%	84% 16%	82% 18%	83% 17%	86% 14%	83% 17%	87% 13%	73% 27%	

Q39. Please indicate if you agree or disagree with each of the following statements: Foreign terrorist groups pose a threat to the United States today

	Latino National	Lkly Vote	Span Intv	Eng Intv	1st Gen	2nd Gen	3rd Gen	маlе	Female	Dem	Rep	Ind/ Oth	Voted GOP	Nvr GOP	18- 29	30- 49	50+
Strongly agree Somewhat agree Somewhat disagree	52% 34% 10%	58% 30% 9%	52% 33% 12%	52% 34% 10%	56% 31% 9%	49% 37% 10%	52% 31% 12%	54% 33% 10%	50% 34% 11%	42% 39% 16%	56% 40% 4%	46% 38% 11%	53% 34% 10%	50% 34% 11%	41% 36% 17%	52% 36% 8%	62% 28% 7%
Strongly disagree TOTAL AGREE TOTAL DISAGREE	4% 86% 14%	4% 88% 12%	4% 85% 15%	4% 86% 14%	4% 88% 12%	4% 85% 15%	4% 84% 16%	4% 87% 13%	5% 84% 16%	4% 80% 20%	96% 4%	5% 84% 16%	3% 87% 13%	5% 84% 16%	6% 77% 23%		3% 89% 11%







Q39. Please indicate if you agree or disagree with each of the following statements: Foreign terrorist groups pose a threat to the United States today

	Latino National	MX	PR	Cuba	DR	South Amer			Both Media	Eng Media	<hs< th=""><th>HS Grad</th><th>Some Coll</th><th>Co11</th><th>>Imp 2020</th><th></th><th>Knows Undoc</th></hs<>	HS Grad	Some Coll	Co11	>Imp 2020		Knows Undoc
Strongly agree Somewhat agree Somewhat disagree Strongly disagree TOTAL AGREE TOTAL DISAGREE	52% 34% 10% 4% 86% 14%	51% 34% 11% 4% 84% 16%	58% 32% 9% 1% 90% 10%	56% 30% 9% 5% 86% 14%	66% 24% 1% 8% 90% 10%	50% 35% 10% 5% 85% 15%	45% 41% 10% 4% 86% 14%	53% 31% 12% 4% 84% 16%	50% 34% 10% 7% 83% 17%	53% 35% 10% 3% 87% 13%	46% 39% 12% 2% 85% 15%	56% 30% 9% 5% 86% 14%	53% 34% 10% 3% 87% 13%	35% 12% 5% 83%	9% 4% 87%	44% 38% 13% 4% 83% 17%	50% 34% 11% 5% 84% 16%

Q40. How worried are you that the United States will experience another mass shooting or attack by white nationalists, targeting people based on their color or country of origin:

	Latino	Lkly	Span	Eng	1st	2nd	3rd			_		Ind/	Voted	Nvr	18-	30-	
	National	Vote	Intv	Intv	Gen	Gen	Gen	Male F	emale	Dem	Rep	Oth	GOP	GOP	29	49	50+
Very worried Fairly worried Only slightly worried Not really worried at all	20% 9%	19% 7%	19% 11%	67% 20% 9% 5%	20% 8%	22% 9%	16% 12%	22% 9%	17% 9%	19% 10%	31% 12%		23% 12%		16% 11%	20% 9%	21% 6%

Q40. How worried are you that the United States will experience another mass shooting or attack by white nationalists, targeting people based on their color or country of origin:

	Latino National	MX	PR	Cuba	DR	South Amer			Both Media	Eng Media	<hs< th=""><th>HS Grad</th><th>Some Coll</th><th>Co11</th><th></th><th></th><th>Knows Undoc</th></hs<>	HS Grad	Some Coll	Co11			Knows Undoc
Very worried Fairly worried Only slightly worried Not really worried at all	66% 20% 9% 5%	69% 17% 9% 5%	67% 22% 7% 4%	61% 22% 9% 8%	70% 19% 11%	60% 21% 14% 5%	63% 31% 5% 1%	67% 17% 12% 4%	66% 23% 10% 1%	66% 19% 9% 7%	64% 19% 9% 7%	71% 18% 7% 4%	65% 20% 8% 7%	62% 21% 14% 3%	71% 19% 7% 3%	54% 21% 14% 10%	65% 21% 10% 4%

Q41. What is your opinion with regard to race relations in the United States today? Would you say that since President Trump has assumed office race relations are better, about the same, or are worse?

	Latino National								Female	Dem			Voted GOP	Nvr GOP			50+
Race relations are better	12%	12%	9%	14%	12%	12%	16%	12%	13%	3%	17%	10%	21%	5%	17%	16%	5%
Race relations are about the same	24%	18%	19%	25%	24%	22%	25%	25%	22%	13%	43%	35%	35%	14%	28%	21%	23%
Race relations are worse	64%	70%	73%	61%	65%	67%	59%	63%	65%	84%	41%	55%	44%	82%	54%	63%	72%

Q41. What is your opinion with regard to race relations in the United States today? Would you say that since President Trump has assumed office race relations are better, about the same, or are worse?

	Latino National	MX	PR	Cuba		South Amer					<hs< th=""><th></th><th>Some Coll</th><th></th><th></th><th></th><th>Knows Undoc</th></hs<>		Some Coll				Knows Undoc
Race relations are better	12%	12%	9%	11%	24%	18%	10%	10%	13%	13%	11%	12%	12%	14%	12%	12%	14%
Race relations are about the same	24%	19%	24%	35%	19%	31%	24%	17%	25%	24%	25%	23%	22%	26%	18%	38%	23%
Race relations are worse	64%	69%	67%	54%	57%	51%	65%	73%	62%	64%	64%	66%	66%	60%	69%	50%	62%







Q42. How much responsibility — if any — each item might bear for the mass shootings that have taken place at a Walmart in El Paso, Texas: The lack of effective treatment for mental illness

	Latino National	Lkly Vote	Span Intv	Eng Intv	1st Gen	2nd Gen	3rd Gen	маlе	Female	Dem	Rep		Voted GOP	Nvr GOP		30- 49	50+
A great deal A good amount	46% 30%	50% 29%	42% 28%	47% 31%		42% 31%		46% 33%		45% 28%	46% 35%	42% 34%	46% 33%		38%		49% 27%
Not too much None at all	17% 7%	15% 5%	20% 10%		15%	20%		16% 5%	18% 9%	20% 7%	11% 8%	16% 8%	15% 6%	19% 8%	18%	15%	16%

Q42. How much responsibility — if any — each item might bear for the mass shootings that have taken place at a Walmart in El Paso, Texas: The lack of effective treatment for mental illness

	Latino National	MX	PR	Cuba	DR	South Amer				Eng Media	<hs< th=""><th></th><th>Some Coll</th><th>Co11</th><th></th><th></th><th>Knows Undoc</th></hs<>		Some Coll	Co11			Knows Undoc
A great deal	46%	44%	50%	55%	46%	40%	56%	48%	42%	47%	37%	49%	45%	48%	49%	38%	44%
A good amount	30%	31%	29%	25%	32%	39%	17%	28%	29%	31%	36%	26%	32%	30%	30%	30%	31%
Not too much	17%	17%	14%	15%	15%	16%	26%	18%	19%	15%	13%	18%	15%	19%	15%	21%	19%
None at all	7%	8%	7%	5%	8%	6%	1%	6%	9%	6%	14%	7%	8%	3%	6%	11%	6%

Q43. How much responsibility — if any — each item might bear for the mass shootings that have taken place at a Walmart in El Paso, Texas: The language President Trump uses in his speeches and on Twitter

	Latino National	Lkly Vote	Span Intv	Eng Intv	1st Gen	2nd Gen	3rd Gen	Male	Female	Dem	Rep		Nvr GOP		30- 49	50+
A great deal A good amount Not too much None at all	23% 17%		22% 17%		24% 14%		23% 17%	22% 18%	24% 16%	20% 16%		36% 25% 20% 19%	21% 14%	28% 21%	23% 16%	55% 17% 13% 14%

Q43. How much responsibility — if any — each item might bear for the mass shootings that have taken place at a Walmart in El Paso, Texas: The language President Trump uses in his speeches and on Twitter

	Latino National	MX	PR	Cuba	DR			Span Media		Eng Media	<hs< th=""><th></th><th></th><th></th><th></th><th></th><th>Knows Undoc</th></hs<>						Knows Undoc
A great deal A good amount Not too much None at all	46% 23% 17% 14%	49% 22% 16% 12%	45% 25% 15% 15%	46% 23% 15% 16%	44% 30% 16% 10%	39% 29% 18% 14%	32% 19% 27% 21%	50% 19% 18% 13%	45% 22% 18% 15%	46% 24% 16% 13%	49% 20% 14% 18%	21%	24%	47% 25% 17% 11%	52% 22% 14% 12%	31% 24% 25% 20%	45% 24% 17% 14%

Q44. How much responsibility — if any — each item might bear for the mass shootings that have taken place at a Walmart in El Paso, Texas: Assault and military-style firearms being legal to purchase

	Latino National								Female	Dem		Voted GOP			30- 49	50+
A great deal A good amount Not too much None at all	48% 26% 14% 12%	56% 23% 10% 11%	18%	46% 29% 13% 12%	20% 15%	16%	30% 9%	48% 28% 13% 12%	48% 24% 16% 12%		21%	41% 28% 17% 14%	24% 12%	32% 18%	47% 26% 14% 13%	21% 8%



UNIVISION NOTICIAS Univision National Latino Pre-Debate Poll Houston, TX – September 2019



Q44. How much responsibility — if any — each item might bear for the mass shootings that have taken place at a Walmart in El Paso, Texas: Assault and military-style firearms being legal to purchase

	Latino National	MX	PR	Cuba	DR				Both Media	Eng Media	<hs< th=""><th></th><th>Some Coll</th><th></th><th></th><th></th><th>Knows Undoc</th></hs<>		Some Coll				Knows Undoc
A great deal	48%	48%	48%	45%	51%	41%	45%	55%	43%	49%	50%	48%	42%	54%	53%	34%	47%
A good amount	26%	28%	22%	20%	17%	34%	23%	18%	30%	25%	19%	29%	27%	25%	25%	30%	28%
Not too much	14%	13%	11%	14%	15%	15%	22%	20%	15%	13%	17%	11%	18%	11%	12%	20%	15%
None at all	12%	11%	19%	21%	17%	9%	10%	8%	13%	13%	14%	12%	13%	10%	11%	16%	10%

Q45. How much responsibility — if any — each item might bear for the mass shootings that have taken place at a Walmart in El Paso, Texas: The rise of white supremacy and white nationalism

	Latino National							ма1е	Female	Dem	Rep		Voted GOP	Nvr GOP	18- 29	30- 49	50+
A great deal A good amount Not too much None at all	49% 25% 15% 11%	57% 24% 11% 8%	51% 23% 15% 11%	48% 26% 15% 11%	24%	47% 27% 17% 9%	26% 13%	50% 26% 14% 11%	25% 16%	48% 21% 18% 14%	17% 40% 30% 13%	40% 25% 19% 16%	39% 30% 17% 14%	21%	30%	17%	24% 12%

Q45. How much responsibility — if any — each item might bear for the mass shootings that have taken place at a Walmart in El Paso, Texas: The rise of white supremacy and white nationalism

	Latino National	MX	PR	Cuba	DR				Both Media	Eng Media	<hs< th=""><th></th><th>Some Coll</th><th>Co11</th><th></th><th></th><th>Knows Undoc</th></hs<>		Some Coll	Co11			Knows Undoc
A great deal	49%	49%	57%	43%	51%		48%	53%	48%	49%	47%		46%	51%	56%	31%	
A good amount	25%	26%	21%	29%	21%	29%	23%	24%	25%	26%	30%	23%	26%	25%	25%	26%	27%
Not too much	15%	15%	10%	16%	15%	14%	14%	15%	14%	15%	12%	14%	16%	14%	11%	26%	14%
None at all	11%	10%	12%	13%	13%	10%	15%	8%	13%	10%	11%	10%	12%	9%	9%	17%	11%

Q46. Which statement do you agree with more?

	Latino National							Male	Female	Dem	Rep	Ind/ Oth	Voted GOP	Nvr GOP	18- 29	30- 49	50+
The El Paso shooter was a lone individual who was a racist and he was not influenced by statements made by President Trump	31%	29%	25%	34%	32%	29%	36%	33%	29%	24%	59%	34%	51%	15%	32%	32%	32%
The El Paso shooter was a racist who was influenced by anti- immigrant and anti-Mexican statements made by President Trump	69%	71%	75%	66%	68%	71%	64%	67%	71%	76%	41%	66%	49%	85%	68%	68%	68%







Q46. Which statement do you agree with more?

	Latino National	MX	PR	Cuba	DR				Both Media	Eng Media	<hs< th=""><th></th><th>Some Coll</th><th></th><th></th><th><=Imp 2020</th><th></th></hs<>		Some Coll			<=Imp 2020	
The El Paso shooter was a lone individual who was a racist and he was not influenced by statements made by President Trump	31%	27%	30%	45%	33%	46%	29%	17%	30%	35%	22%	27%	35%	38%	29%	39%	34%
The El Paso shooter was a racist who was influenced by anti-immigrant and anti-Mexican statements made by President Trump	69%	73%	70%	55%	67%	54%	71%	83%	70%	65%	78%	73%	65%	62%	71%	61%	66%

Q47. About three weeks ago Immigration and Customs Enforcement, also called ICE, implemented a raid in Mississippi in which 680 immigrant workers were arrested while at work and detained by federal authorities. Which statement do you agree with more:

	Latino National							ма1е	Female	Dem	Rep	Ind/ Oth	Voted GOP		18- 29	30- 49	50+
Enforcement of America's immigration laws means full enforcement, Including deporting immigrants who have entered or stayed in the country illegally, even if only to work	35%	32%	28%	37%	40%	29%	39%	38%	32%	24%	28%	33%	47%	25%	37%	39%	28%
Enforcement of America's immigrations laws means targeted enforcement, Focused on border security and deporting immigrants who pose a public safety risk to citizens	65%	68%	72%	63%	60%	71%	61%	62%	68%	76%	72%	67%	53%	75%	63%	61%	72%

Q47. About three weeks ago Immigration and Customs Enforcement, also called ICE, implemented a raid in Mississippi in which 680 immigrant workers were arrested while at work and detained by federal authorities. Which statement do you agree with more:

	Latino National	MX	PR	Cuba	DR	South Amer			Both Media	Eng Media	<hs< th=""><th></th><th>Some Coll</th><th></th><th></th><th><=Imp 2020</th><th>Knows Undoc</th></hs<>		Some Coll			<=Imp 2020	Knows Undoc
Enforcement of America's immigration laws means full enforcement, Including deporting immigrants who have entered or stayed in the country illegally, even if only to work	35%	31%	33%	44%	46%	39%	37%	32%	31%	37%	31%	32%	36%	39%	33%	41%	36%
Enforcement of America's immigrations laws means targeted enforcement, Focused on border security and deporting immigrants who pose a public safety risk to citizens	65%	69%	67%	56%	54%	61%	63%	68%	69%	63%	69%	68%	64%	61%	67%	59%	64%







Q48. Regarding the immigration raid in Mississippi, President Trump has stated the raid was conducted because the immigrants were a threat to public safety. Do you agree or disagree that the immigrant workers were a threat to public safety?

		Lkly Vote	•	Eng Intv	1st Gen	2nd Gen	3rd Gen	ма1е	Female	Dem	Rep	Oth	Voted GOP	Nvr GOP	18- 29	30- 49	50+
Agree	23%	21%	11%	28%	18%	22%	31%	26%	21%	9%	47%	26%	40%	9%	32%	23%	17%
Disagree	77%	79%	89%	72%	82%	78%	69%	74%	79%	91%	53%	74%	60%	91%	68%	77%	83%

Q48. Regarding the immigration raid in Mississippi, President Trump has stated the raid was conducted because the immigrants were a threat to public safety. Do you agree or disagree that the immigrant workers were a threat to public safety?

	Latino National	MX	PR	Cuba	DR	South	Cent	Span Media	Both Media	Eng Media	<hs< th=""><th>HS Grad</th><th>Some Coll</th><th>Co11</th><th>>Imp 2020</th><th><=Imp 2020</th><th>Knows Undoc</th></hs<>	HS Grad	Some Coll	Co11	>Imp 2020	<=Imp 2020	Knows Undoc
Agree	23%	21%	21%	25%	12%	35%	17%	15%	22%	26%	24%	21%	23%	26%	20%	31%	27%
Disagree	77%	79%	79%	75%	88%	65%	83%	85%	78%	74%	76%	79%	77%	74%	80%	69%	73%

Q49. When you watch TV or online videos for news and current affairs, do you tend to watch...

	Latino National	Lkly Vote	Span Intv	Eng Intv	1st Gen	2nd Gen	3rd Gen	ма1е	Female	Dem	Rep		Voted GOP	Nvr GOP	18- 29	30- 49	50+
Mostly English language shows More English, but some Spanish Shows in both languages equally More Spanish, but some English Mostly Spanish language shows	31% 6%	37% 22% 31% 6% 5%	35% 16%	21% 29% 3%	34% 10%	23% 37%	18% 2%	37% 21% 31% 7% 4%	20%	33% 24% 34% 5% 4%	50% 16% 29% 5%	21%	43% 20% 29% 4% 4%		33% 25% 35% 5% 1%	20% 31% 6%	26%

Q49. When you watch TV or online videos for news and current affairs, do you tend to watch...

	Latino National	MX	PR	Cuba	DR	South Amer				Eng Media	<hs< th=""><th>HS Grad</th><th>Some Coll</th><th>Coll</th><th></th><th></th><th>Knows Undoc</th></hs<>	HS Grad	Some Coll	Coll			Knows Undoc
Mostly English language shows	37%	37%	41%	45%	15%	22%	30%	_	_	65%	34%	35%	41%	38%	35%	43%	31%
More English, but some Spanish	20%	20%	19%	16%	36%	25%	32%	-	-	35%	11%	22%	21%	23%	22%	17%	24%
Shows in both languages equally	31%	31%	32%	35%	32%	40%	20%	_	100%	-	22%	33%	32%	31%	32%	28%	34%
More Spanish, but some English	6%	7%	4%	-	1%	10%	7%	54%	-	-	12%	7%	4%	5%	6%	6%	6%
Mostly Spanish language shows	5%	5%	4%	4%	16%	3%	11%	46%	-	-	22%	3%	2%	3%	5%	6%	5%

Q50. Thinking about the news that you watch. Do you mostly watch:

	Latino National									Dem			Voted GOP			30- 49	50+
On my T.V. Online on the internet, major news outlets such as ABC, CNN or Univision	57% 24%	62% 23%	55% 30%	58% 22%	53% 31%			56% 24%	58% 24%	49% 26%	38% 26%	58% 19%	57% 25%	57% 23%	44% 27%	53% 26%	75% 17%
Online on the internet, other type of news on YouTube, Facebook, Twitter or other news websites	19%	15%	15%	20%	16%	21%	19%	19%	18%	25%	36%	24%	17%	20%	29%	21%	8%







Q50. Thinking about the news that you watch. Do you mostly watch:

	Latino National	MX	PR	Cuba	DR	South Amer	Cent Amer	Span Media	Both Media	Eng Media	<hs< th=""><th>HS Grad</th><th>Some Coll</th><th>Coll</th><th></th><th></th><th>Knows Undoc</th></hs<>	HS Grad	Some Coll	Coll			Knows Undoc
On my T.V. Online on the internet, major news outlets such as ABC, CNN or	57% 24%		61% 22%	57% 25%	65% 23%		45% 36%						55% 24%	56% 26%		54% 20%	
Univision Online on the internet, other type of news on YouTube, Facebook, Twitter or other news websites	19%	19%	17%	18%	12%	18%	19%	11%	17%	21%	17%	19%	20%	18%	16%	26%	20%

Q51. For Democrats, prior to the general election in November, there will be a series of state-by-state primary contests to select the nominee to face President Trump. A lot of people skip the primaries and just vote in the November general election. Thinking ahead to the 2020 Presidential primaries and caucuses, what would you say the chances are that you will participate and vote...

	Latino National	Lkly Vote	Span Intv	Eng Intv	1st Gen	2nd Gen	3rd Gen	Male	Female	Dem	Rep	Ind/ Oth	Voted GOP	Nvr GOP	18- 29	30- 49	50+
Almost certain you will vote You probably WILL vote	68% 19%	78% 12%	74% 18%	65% 19%	66% 18%	64% 20%	79% 15%	67% 21%	69% 16%	45% 30%	-	-	58% 26%	73% 15%	62% 18%		75% 16%
The chances are 50-50	11%	8%	5%	13%	13%	13%	4%	10%		22%	-	-	12%	10%			
Probably will NOT vote you will NOT vote in 2020	1%	1% 1%	1% 3%	2% 1%	1% 2%	2% 1%	1% 1%	*% 2%	2% 1%	1% 3%	-		3% 1%	1% 1%	2% 2%	2% 1%	*% 2%
you will not vote in 2020	1/0	⊥⁄₀	3/0	⊥⁄0	Z/0	1/0	⊥⁄0	Z/0	⊥⁄₀	3/0	_	_	1/0	⊥⁄₀	2/0	⊥⁄₀	2/0

Q51. For Democrats, prior to the general election in November, there will be a series of state-by-state primary contests to select the nominee to face President Trump. A lot of people skip the primaries and just vote in the November general election. Thinking ahead to the 2020 Presidential primaries and caucuses, what would you say the chances are that you will participate and vote...

	Latino National	MX	PR	Cuba	DR	South Amer			Both Media	Eng Media	<hs< th=""><th>HS Grad</th><th>Some Coll</th><th>Coll</th><th></th><th></th><th>Knows Undoc</th></hs<>	HS Grad	Some Coll	Coll			Knows Undoc
Almost certain you will vote	68%	70%	65%	65%	68%	54%	60%	69%	67%	68%	67%	66%	69%	67%	71%	56%	63%
You probably WILL vote	19%	18%	18%	24%	21%	24%	17%	20%	17%	19%	19%	17%	20%	21%	17%	24%	22%
The chances are 50-50	11%	10%	11%	11%	11%	16%	19%	9%	12%	11%	13%	14%	8%	9%	9%	17%	12%
Probably will NOT vote	1%	1%	3%	_	-	1%	3%	1%	2%	1%	_	3%	1%	1%	1%	1%	2%
you will NOT vote in 2020	1%	1%	2%	-	-	5%	2%	2%	1%	1%	_	*%	2%	2%	1%	2%	2%







Q52. Among the candidates running for President, who are you currently planning to vote for?

	Latino National				1st	2nd	3rd	маТа	Female	Dom	Bon	Ind/ Oth	Voted GOP	Nvr GOP	18- 29	30- 49	50+
	Nationai	voce	1116		Gen	Gen				Dem	Rep					49	JU +
Joe Biden	22%	24%	18%	24%	25%	19%	24%	23%	21%	13%	_	_	20%	23%	12%	20%	33%
Bernie Sanders	20%	21%	17%	22%	16%	23%	23%	22%	19%	20%	-	-	16%	23%	27%	19%	16%
Julian Castro	12%	12%	12%	12%	12%	11%	15%	12%	12%	14%	-	-	13%	12%		14%	9%
Elizabeth Warren	11%	11%	13%	10%	11%	11%	8%	9%	13%	7%	-	-	11%	11%		12%	9%
Kamala Harris	8%	8%	5%	9%	9%	9%	6%	7%	9%	13%	-	-	9%	8%	6%	9%	10%
Beto O'Rourke	6%	7%	5%	7%	2%	7%	11%	6%	7%	6% 2%	-	-	7%	6%	5%	7%	6%
Cory Booker	2% 1%	2% 2%	2% *%	2% 2%	2% 2%	3% 1%	10/	3% 1%	2% 2%	2% *%	_	_	2% *%	2% 2%	2% 1%	3% 2%	1% 1%
Pete Buttigieg Amy Klobuchar	1/0 *%	2/0	/0	1%	2/0	1%	1% 1%	1/ *%	2% 1%	1%	_	_	1%	2/ *%		2/0	1/0 *%
Kristin Gillibrand	1%	*%	2%	±/% */%	_	1%	1%	1%	*%	1/0	_	_	*%	1%		*%	70
Joe Sestak	*%	/o _	*%	70	*%		1/0		*%	_	_	_	*%	1/0	*%	/0 _	_
Tom Steyer	1%	1%	1%	2%	1%	1%	1%	*%	2%	1%	_	_	3%	1%		1%	_
Tulsi Gabbard	1%	1%		1%	*%	*%	1%	*%	1%	1%	_	_	1%	*%	1%	1%	*%
Michael Bennet	*%	1%	*%	*%	*%	*%	1%	1%	*%	_	-	-	1%	*%	1%	*%	-
John Delany	1%	*%	*%	1%	1%	1%	-	1%	1%	2%	-	-	2%	*%		*%	1%
Andrew Yang	1%	1%		2%	*%	1%	3%	2%	*%	3%	-	-	1%	1%	2%	1%	*%
Marianne พู่ไไliamson	1%	-	*%	1%	1%	1%	-	1%	1%	2%	-	-	1%	*%	2%	*%	*%
Steve Bullock	1%	-	_	1%	*%	1%	1%	*%	1%	2%	-	-	2%	-	*%	1%	-
Tim Ryan	*% 1%	2%	10/	*%	40/	*% 1%	_	*%	10/	20/	_	_	*% 1%	20/	÷0/	*%	20/
Bill de Blasio DON'T KNOW	1% 8%	2% 6%	1% 22%	2% 2%	4% 12%	1% 8%	4%	2% 9%	1% 8%	2% 12%	_	_	1% 8%	2% 9%	*% 6%	2% 5%	2% 12%
DON I KNOW	0/0	0/0	L L/0	2/0	12/0	0/0	1 /0	3/0	0/0	12/0	_	_	0/0	3/0	0/0	J /0	12/0

Q52. Among the candidates running for President, who are you currently planning to vote for?

	Latino	MV	DD	Cuba	DB	South			Both	Eng	ALIC.	HS	Some Coll	Co11			Knows
	National	MX 	PR 	Cuba	DR 	Amer	Ame r	места	med ra	Media	<h2< td=""><td>Grau</td><td></td><td></td><td>2020</td><td>2020</td><td>Undoc</td></h2<>	Grau			2020	2020	Undoc
Joe Biden	22%	19%	29%	20%	13%	23%	30%	19%	18%	25%	17%	24%	23%	20%	24%	15%	20%
Bernie Sanders	20%	21%	22%	24%	25%	17%	18%	23%	18%	21%	21%	23%	21%	16%	21%	19%	
Julian Castro	12%	14%	13%	3%	7%	6%	12%	11%	14%	11%	3%	17%	12%	11%	12%	11%	
Elizabeth Warren	11%	9%	14%	28%	15%	13%	8%	13%		11%	9%	8%	8%	18%	11%	8%	9%
Kamala Harris	8%	9%	6%	10%	1%	11%	7%	3%	9%	9%	8%	6%	10%	9%	8%	7%	8%
Beto O'Rourke	6% 3%	8%	2%	40/	_	4%	4%	7% 2%		5%	3% 1%	8%	8%	5% 1%	6%	7%	6%
Cory Booker	2% 1%	1% 2%	5% 1%	4%	2%	2% 1%	8%	Ζ%	3% *%	1% 2%	1%	3% 1%	2% 1%	1% 4%	2% 2%	3% *%	3% 1%
Pete Buttigieg Amy Klobuchar	1/0 *%	Z/0 -	±⁄∞ *%	_	2/0	1% 4%	_	1%		2/0 *%	- 1%	1∕ *%	1%	4/0	∠/∘ *%	1%	
Kristin Gillibrand	1%	1%	,o _	2%	2%		_	1%		1%	2%	-	1%	1%		2%	
Joe Sestak	*%		_	-/-	_,-	_	2%		_	*%	_,-	_	*%	_,-	-	1%	
Tom Steyer	1%	2%	*%	_	3%	1%	_	-	2%	1%	-	2%	1%	1%	1%	2%	2%
Tulsi Gabbard	1%	1%	*%	-	-	-	3%	*%	-	1%	_	-	1%	2%	1%	1%	1%
Michael_Bennet	*%	*%		1%	2%		-		1%	*%		-	1%	1%	*%	*%	1%
John Delany	1%	*%	*%	-	-	5%		1%		*%	3%	-	*%	2%	*%	3%	1%
Andrew Yang	1%	-	1%	-	-	2%	3%	-	1%	2%	-	*%	2%	1%	1%	*%	1%
Marianne Williamson	1%	1%	1%	-	-	*%	-	2%		1%	2%	*%	*%	1%	*%	3%	1%
Steve Bullock	1%	1%	1%	-	3%	1%	-	10/	*%	1%	_	1%		1%	1%	1%	1%
Tim Ryan	*%	÷0/	÷0/	-	100/	2%	20/	1%		20/	40/	20/	1%		10/	1%	
Bill de Blasio DON'T KNOW	1% 8%	*% 11%	*% 4%	8%	19% 7%	3% 6%	3% 3%	15%	2% 12%	2% 5%	4% 26%	2% 4%	7%	1% 5%	1% 8%	2% 11%	1% 9%
DON I KNOW	0/0	T T /0	7/0	3/0	1/0	0/0	J /0	1 J /0	12/0	J /0	20/0	7/0	1/0	J /0	0/0	T T/0	J /0



UNIVISION NOTICIAS Univision National Latino Pre-Debate Poll Houston, TX – September 2019



Q53. Regardless of how you might have voted in the last election, thinking back over all prior elections, have you ever voted a Republican for President, Congress, Governor or other major elected office?

				Eng [ntv	1st Gen	2nd Gen	3rd Gen	ма1е	Female	Dem	Rep	Ind/ Oth	Voted GOP	Nvr GOP	18- 29	30- 49	50+
Yes	46%	44%	39%	49%	43%	42%	58%	50%	43%	42%	65%	51%	100%		43%	52%	45%
No	54%	56%	61%	51%	57%	58%	42%	50%	57%	58%	35%	49%	_	100%	57%	48%	55%

Q53. Regardless of how you might have voted in the last election, thinking back over all prior elections, have you ever voted a Republican for President, Congress, Governor or other major elected office?

	Latino National	MX	PR	Cuba	DR	South Amer			Both Media	Eng Media	<hs< th=""><th>HS Grad</th><th>Some Coll</th><th>Co11</th><th>>Imp 2020</th><th><=Imp 2020</th><th>Knows Undoc</th></hs<>	HS Grad	Some Coll	Co11	>Imp 2020	<=Imp 2020	Knows Undoc
Yes	46%	43%	49%	63%	25%	55%	50%	29%	44%	51%	34%	40%	49%	58%	43%	54%	50%
No	54%	57%	51%	37%	75%	45%	50%	71%	56%	49%	66%	60%	51%	42%	57%	46%	50%

Q54. Generally speaking, how much of a problem do you think racism against Latinos and immigrants is today?

	Latino National								Female	Dem			Voted GOP	Nvr GOP			50+
Major problem Somewhat of a problem Not too much of a problem Not a problem at all	25% 10%	69% 21% 7% 3%	19% 8%	26% 10%	12%	28% 9%	22% 9%	24% 11%	25% 9%	23%	29% 19%	49% 34% 10% 8%	32% 16%	18% 5%	25% 10%	26% 10%	65% 22% 9% 4%

054. Generally speaking, how much of a problem do you think racism against Latinos and immigrants is today?

	Latino National	MX	PR	Cuba	DR	South Amer			Both Media	Eng Media	<hs< th=""><th>HS Grad</th><th>Some Coll</th><th>Co11</th><th></th><th></th><th>Knows Undoc</th></hs<>	HS Grad	Some Coll	Co11			Knows Undoc
Major problem	62%	63%	67%	49%	76%	57%	57%	69%	63%	60%	59%	69%	64%	53%	69%	45%	61%
Somewhat of a problem	25%	25%	20%	23%	13%	30%	28%	20%	25%	25%	27%	20%	23%	31%	22%	32%	27%
Not too much of a problem	10%	8%	8%	27%	11%	10%	13%	9%	8%	11%	10%	8%	10%	12%	7%	17%	8%
Not a problem at all	4%	4%	5%	1%	1%	3%	2%	2%	3%	4%	4%	3%	4%	3%	3%	6%	3%