LATINO VOTERS IN COLORADO AND THE 2016 ELECTION



Gabriel Sanchez, PhD Principal Latino Decisions



Overview

- Nationally, the Latino vote will approach 13 million in 2016. In Colorado, Latinos are 15% of the state electorate.
- What effect will positioning on immigration issues have on 2016 presidential and key senate races
- 1st of three AV/LD studies (July, October) on Latino voters in 2016 battlegrounds. Check back soon.....

The Research

Sponsored by



Implemented by Latino Decisions

- N= 400 Latino registered voters in Colorado
- Representative of Colorado's registered Latino electorate
- Conducted April 3-13, 2016
- Landline, cell and online blended sample
- Margin of error is +/- 4.9%
- Interview in Spanish or English at subject's discretion

The Research

Sponsored by

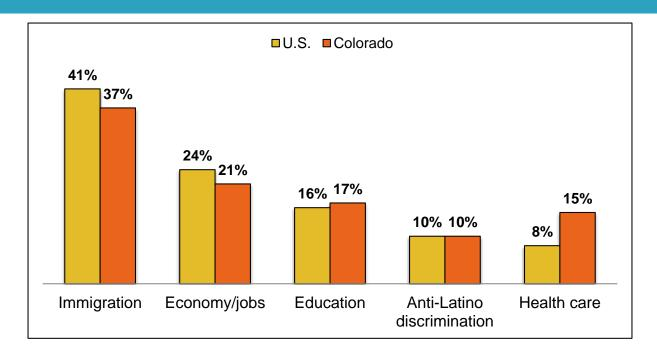
AMERICA'S VOICE

Implemented by Latino Decisions

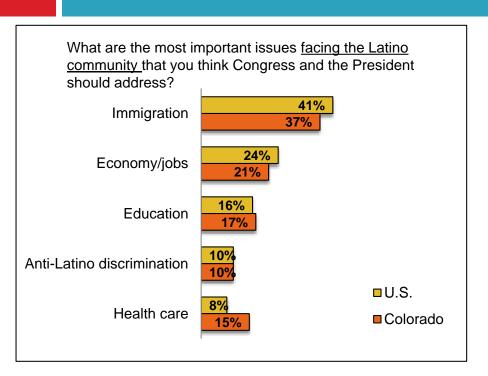
Disclosure note: In August 2015, Matt Barreto and Gary Segura of Latino Decisions were hired as consultants to the Hillary Clinton presidential campaign. This study was not coordinated, sponsored, or otherwise endorsed by any campaign, party, or political organization. This poll was directed by Dr. Sylvia Manzano, Principal at Latino Decisions

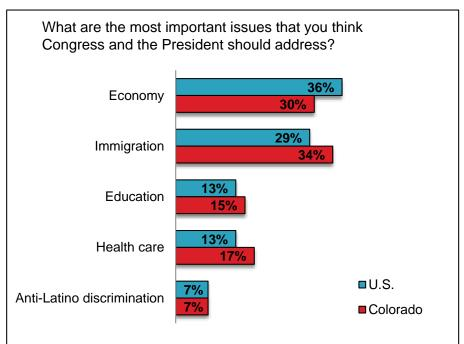
Most Important Issue Facing Latino Community: Immigration

What are the most important issues facing the Latino community that you think Congress and the President should address?



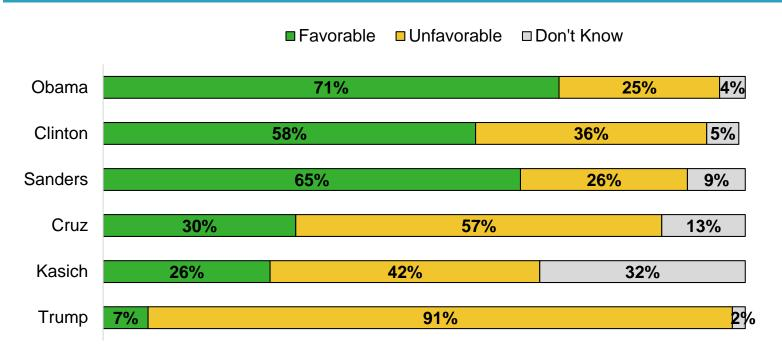
Immigration Remains High Priority



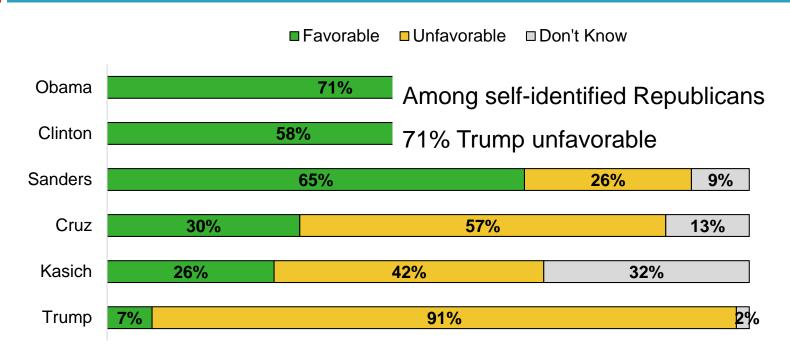


Source: America's Voice/Latino Decisions Colorado Survey April 2016 (State N=400, MoE +/-4.9%; National N=2,200, MoE +/-2.1%)

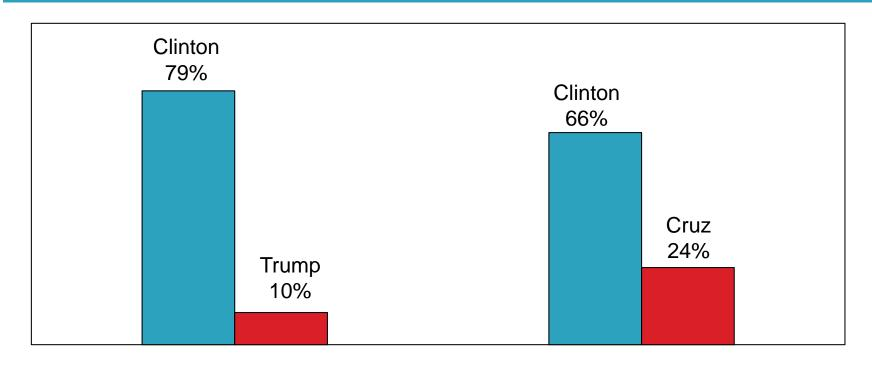
Favorability Indicators



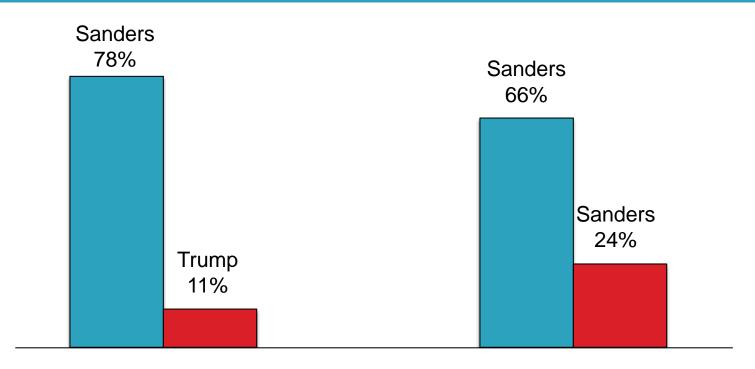
Favorability Indicators



Clinton Match-Ups



Sanders Match-Ups



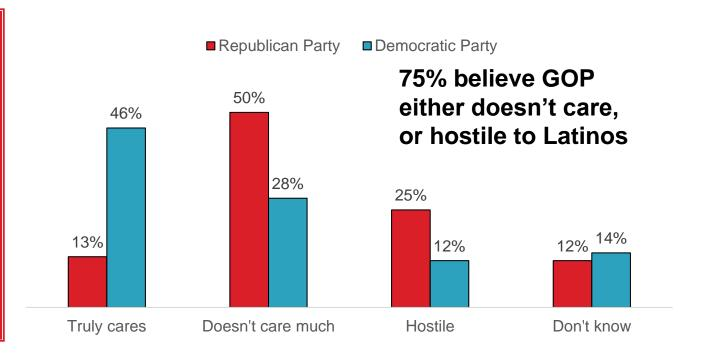
Perceptions of Party: Interest in Latino Community

Which statement do you agree with most: The Republican/ Democratic Party:

Truly cares about the Latino community

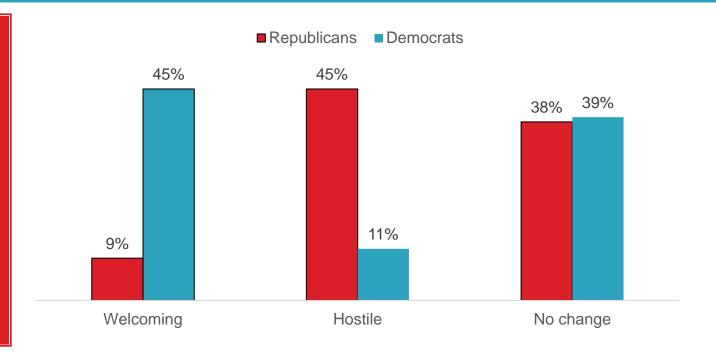
Doesn't care too much about Latinos

Is sometimes hostile to the Latino community



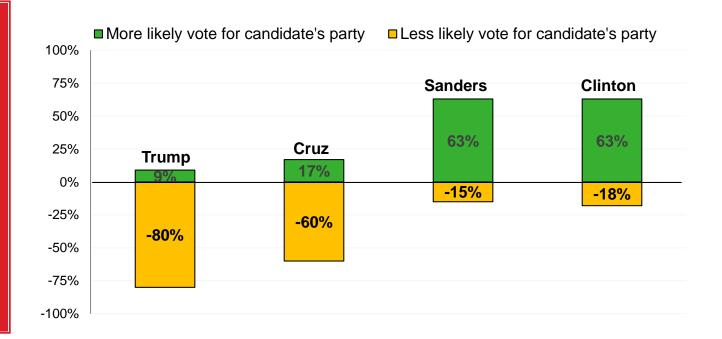
Perceptions of Party: Increasing Welcome or Hostility

In recent years, do you think the Republican/ Democratic party has become: **More** welcoming to Latinos, **More** hostile to Latinos, Or hasn't really changed



Candidate Immigration Views Impact Party

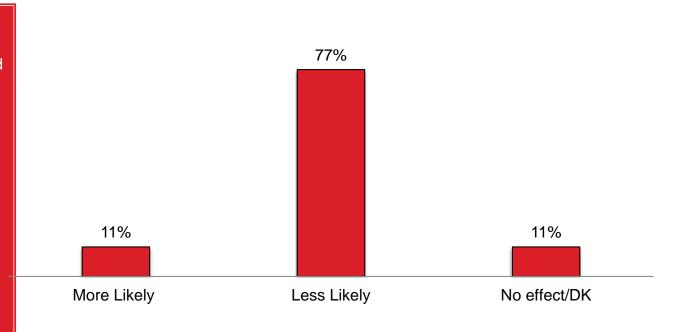
Do [candidate]
views on
immigrants or
immigration
make you
more-or-less
likely to vote for
the [candidate
party] in
November?



Impact of Presidential Candidates Support / Opposition to DACA on Vote

In June 2012 President Obama announced the deferred action for childhood arrivals program (DACA) that provides temporary legal work permits to undocumented immigrant youth, called DREAMers.

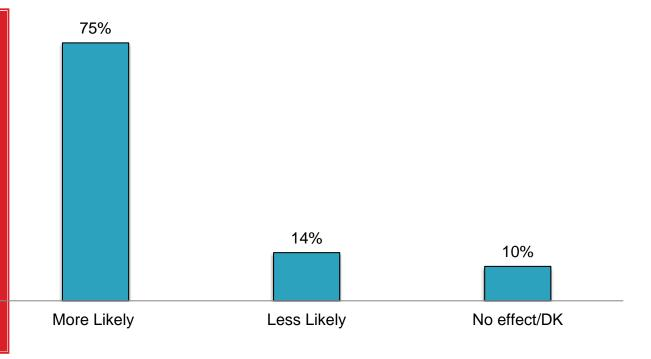
The Republican presidential candidates want to end this program. Does this make you more-or-less likely to vote for the Republican Party this November?



Impact of Presidential Candidates Support / Opposition to DACA on Vote

In June 2012 President
Obama announced the
deferred action for
childhood arrivals program
(DACA) that provides
temporary legal work
permits to undocumented
immigrant youth, called
DREAMers.

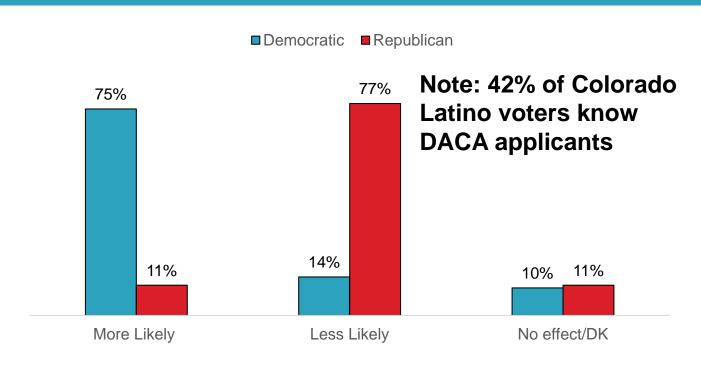
The Democratic presidential candidates want to continue this program. Does this make you more-or-less likely to vote for the Democratic Party this November?



Impact of Presidential Candidates Support / Opposition to DACA on Vote

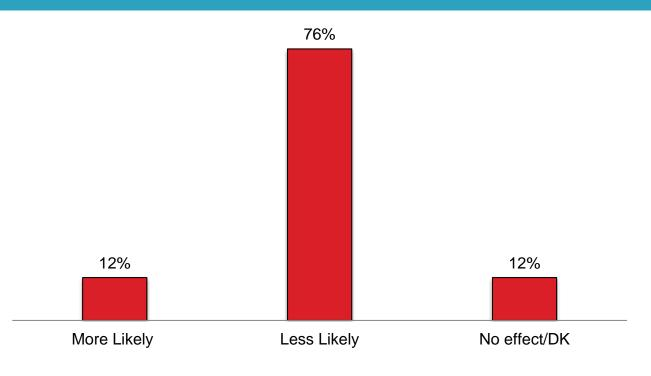
Democratic candidates want to continue DACA. Does this make you more/less likely to vote for a Democrat in November?

Republican candidates want to end DACA.
Does this make you more/less likely to vote for a Republican in November?



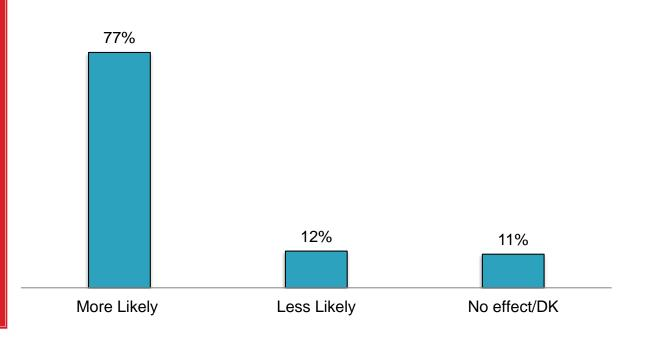
Impact of Presidential Candidates Support / Opposition to DAPA on Vote

In November of 2014 President Obama took executive action, known as DAPA, to stop the deportation of immigrant parents with American children who have been in the U.S. for five years or more. DAPA would allow these immigrants to apply for temporary work permits. The Republican presidential candidates want to end this program. Does this make you more-or-less likely to vote for the Republican Party this November?

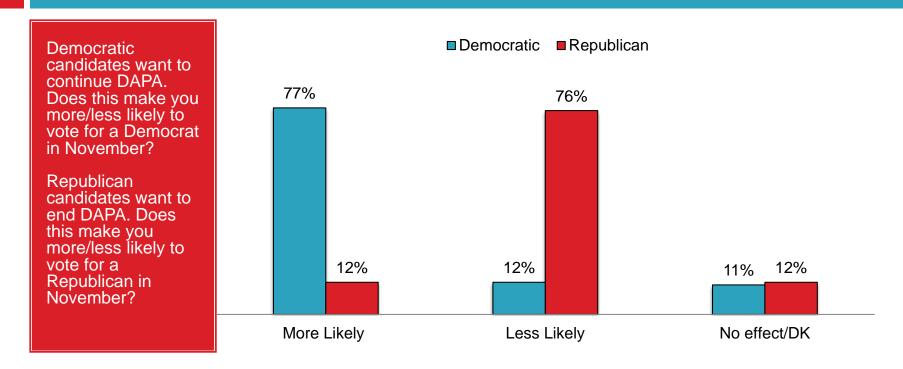


Impact of Presidential Candidates Support / Opposition to DAPA on Vote

In November of 2014 President Obama took executive action, known as DAPA, to stop the deportation of immigrant parents with American children who have been in the U.S. for five years or more. DAPA would allow these immigrants to apply for temporary work permits. The Democratic presidential candidates want to continue this program. Does this make you more-or-less likely to vote for the Democratic Party this November?

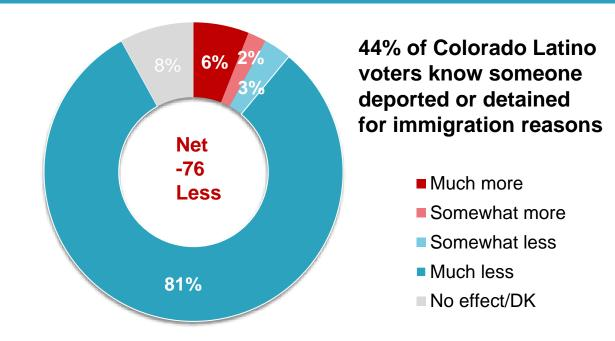


Impact of Presidential Candidates Support / Opposition to DAPA on Vote



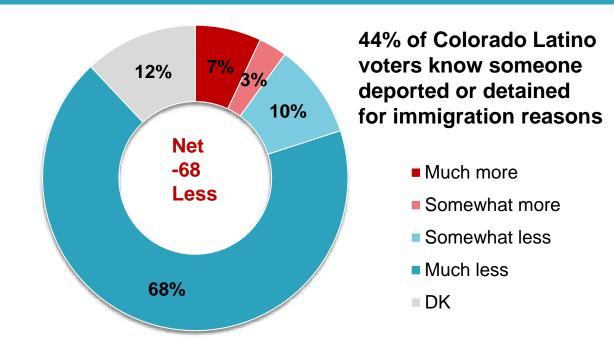
Trump: Deportation forces

Republican presidential candidate Donald Trump has promised that if he is elected, he will would deport every undocumented immigrant through the use of deportation forces. Does this make you more-or-less likely to vote for Trump?



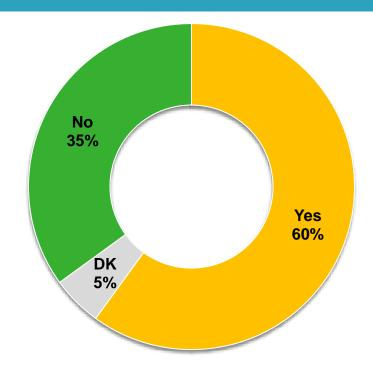
Cruz: Self-Deport

Republican presidential candidate Ted Cruz has promised that if he is elected president he will deport every undocumented immigrant through self-deportation. Does this make you more-or-less likely to vote for Cruz?



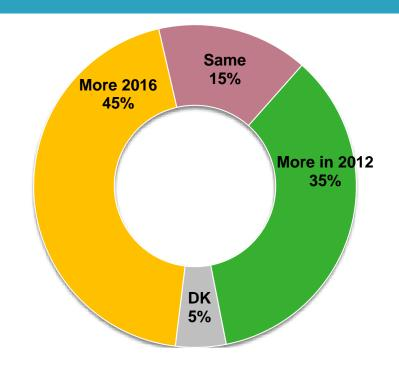
Latino Voter Ties to Undocumented Community

Thinking about all the people in your family, your friends, co-workers, and other people you know, do you know anyone who is an undocumented immigrant?



Interest and Enthusiasm 2016

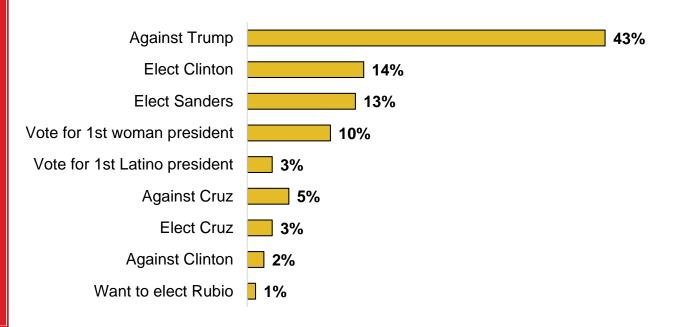
Thinking ahead to the November 2016 presidential election, would you say you are more enthusiastic about voting in 2016, or that you were more enthusiastic about voting back in 2012?



Source: America's Voice/Latino Decisions Colorado Survey April 2016 (N=400; MoE +/-4.9%)

Reason for Enthusiasm in 2016

What is different about 2016 that makes you more enthusiastic to vote this time?



Key Findings

- See parties heading in opposite directions on immigration, and general disposition towards them as Latinos.
 - Spike in concern about anti-Latino/immigrant discrimination
 - Enthusiasm largely driven by interest in stopping Trump.
- Ties to immigrant community at center of policy differences and political attacks:
 - 60% know someone undocumented
 - 44% know someone deported/detained
 - 42% know DACA applicants



TOPLINES AND CROSSTABS POSTED AT LATINODECISIONS.COM

