CHICAGO LATINO VOTERS AND THE 2015 MAYORAL RUNOFF









The Research







Implemented by Latino Decisions

- N=406 Latino registered voters in Chicago
- Conducted March 16-20, 2015
- □ Interview English (54%) or Spanish (46%), respondent's choice
- □ Live call interviews with fully bilingual interviewers
- Blended sample of landline and mobile telephones
- □ Margin of error +/-4.8 percentage points

Source: Chicago Latino Voters and the 2015 Mayoral Runoff Survey: LD/Latino Policy Forum/NALACC/Univision Chicago

Survey Content

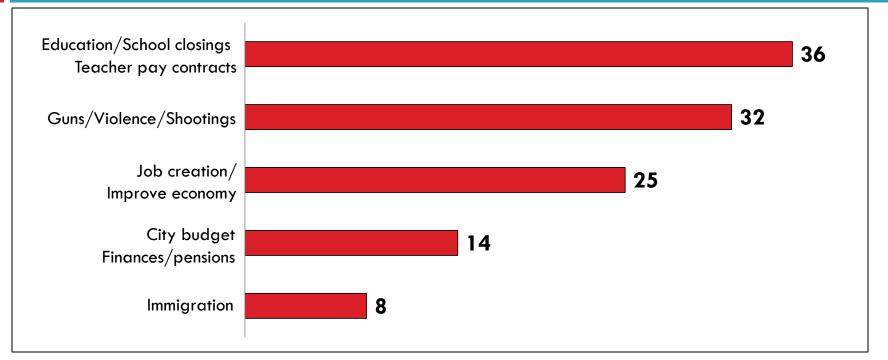
Issue Priorities and Candidate Evaluations

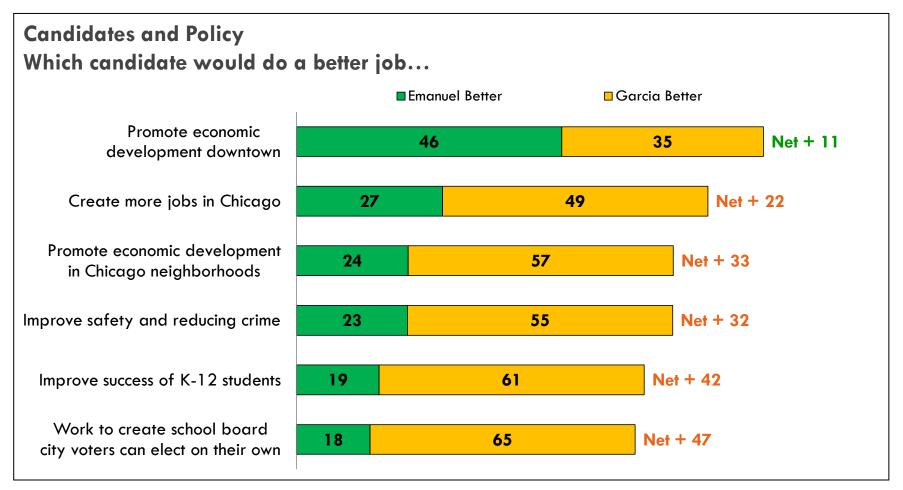
Enthusiasm

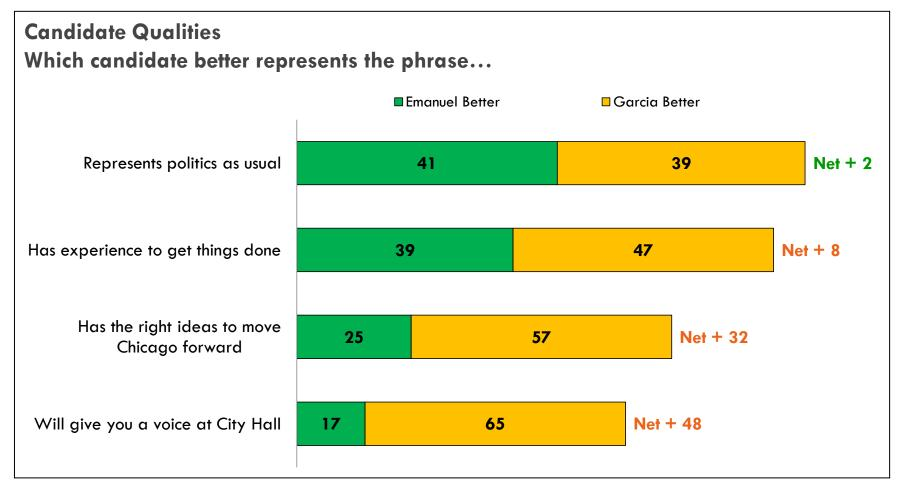
Outreach

Source: Chicago Latino Voters and the 2015 Mayoral Runoff Survey: LD/Latino Policy Forum/NALACC/Univision Chicago

Most important issues facing the city that the next Mayor of Chicago should address







Mayor Emanuel Job Approval

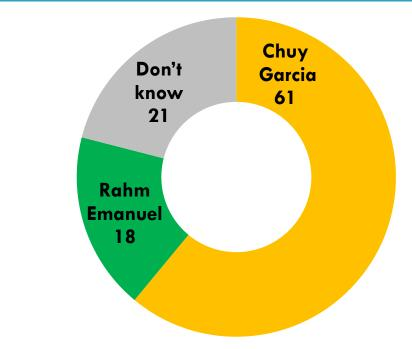
In general, do you approve or disapprove of the job Rahm Emanuel has been doing as mayor of Chicago?



Source: Chicago Latino Voters and the 2015 Mayoral Runoff Survey: LD/Latino Policy Forum/NALACC/Univision Chicago

Candidate Preference

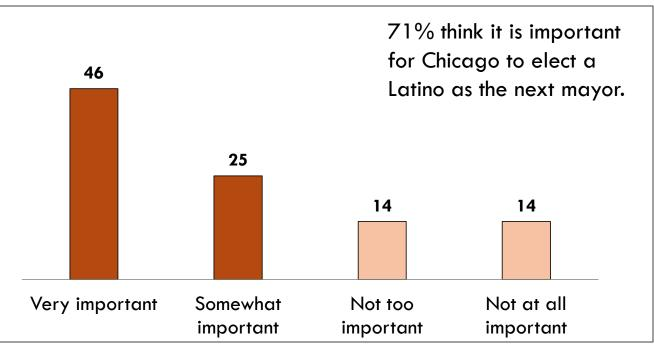
In the election for Mayor of Chicago, will you vote for Rahm Emanuel or Jesus "Chuy" Garcia?



Source: Chicago Latino Voters and the 2015 Mayoral Runoff Survey: LD/Latino Policy Forum/NALACC/Univision Chicago

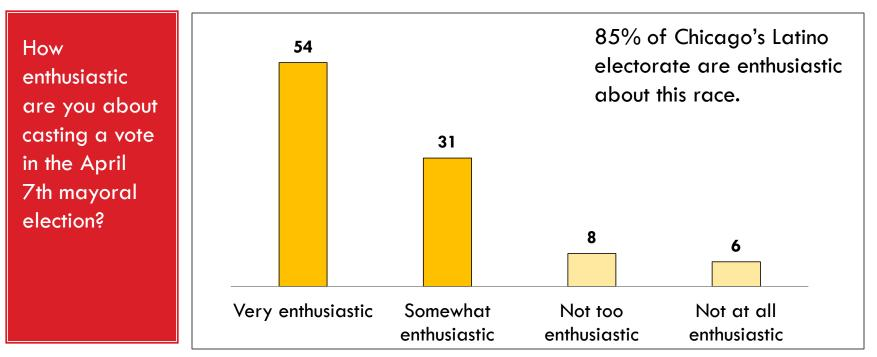
Representation

Though Chicago has a large latino population, the city has never elected a Latino as mayor. How important to you is it that Chicago elects a Latino as the next mayor?



Source: Chicago Latino Voters and the 2015 Mayoral Runoff Survey: LD/Latino Policy Forum/NALACC/Univision Chicago

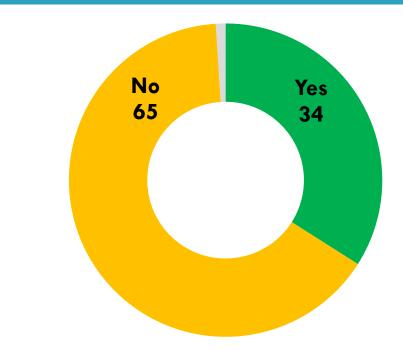
Enthusiasm



Source: Chicago Latino Voters and the 2015 Mayoral Runoff Survey: LD/Latino Policy Forum/NALACC/Univision Chicago

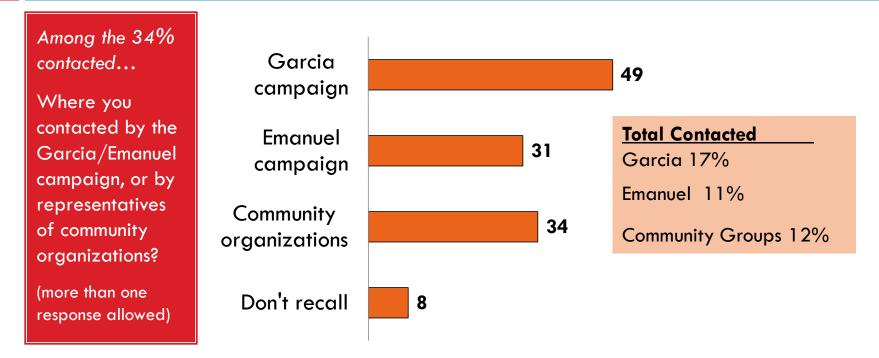
Campaign Outreach

Over the past few months or weeks, has anyone from a campaign, party, or community organization asked you to vote, or register to vote in the Chicago mayoral election?



Source: Chicago Latino Voters and the 2015 Mayoral Runoff Survey: LD/Latino Policy Forum/NALACC/Univision Chicago

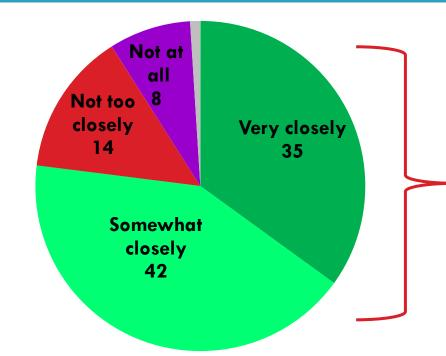
Outreach Among Those Contacted



Latino Decisions

Attention to the Election News

How closely have you been following news about the candidates and issues in the Chicago Mayoral election?

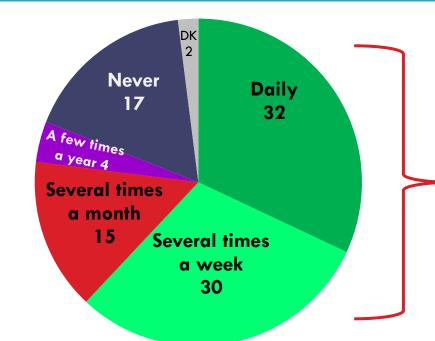


77% of Chicago's Latino electorate is closely following this contest.

Latino Decisions

Spanish Media News Consumption

When it comes to news and information about politics and elections, how often do you rely on Spanish language television, radio, websites, or newspapers?



62% of Chicago's Latino electorate <u>regularly</u> relies on Spanish language media outlets for news and information.

Latino Decisions

Key Findings

- □ Latinos prefer Garcia over Emanuel 61% to 18%.
- Schools, safety, and jobs are priority issues.
- The prospect of Latino representation at City Hall resonates strongly, adds enthusiasm and interest.
- Outreach is of the essence for both campaigns.
 - 65% of <u>registered Latino voters</u> don't recall being contacted.
 Municipal races hinge on turnout.

THANK YOU







Latino Decisions

March 23, 2015