

#### 2014 LATINO ELECTION EVE POLL

**Colorado Results** 

#### November 4, 2014

#### **ORIGINATING SPONSORS**







#### PARTNER ORGANIZATIONS



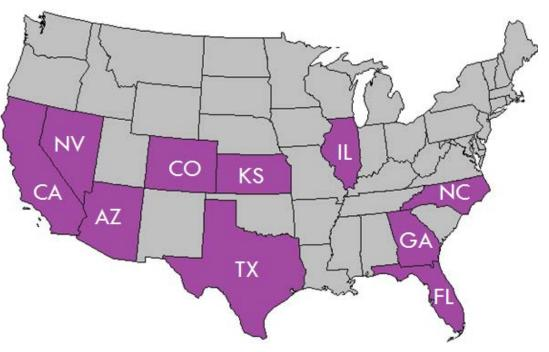






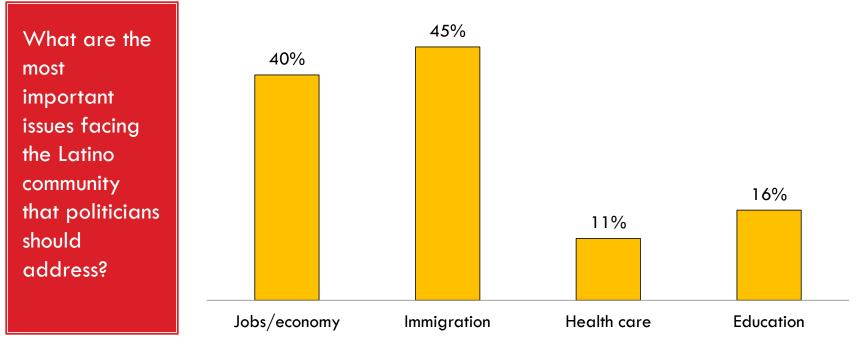
## 2014 Election Eve Poll: Colorado

4,200 Latino voters 10 state polls Oct 29th - Nov 3rd Colorado N = 400CO MoE +/- 4.9% National +/-1.9%



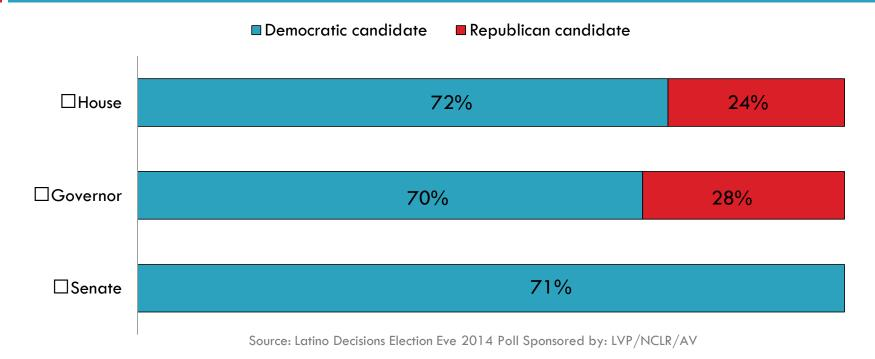
Sponsored by: Latino Victory Project, National Council of La Raza, America's Voice

## Most Important Issue



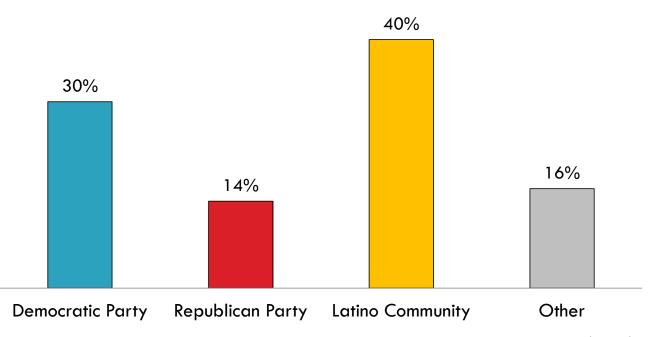
Source: Latino Decisions Election Eve 2014 Poll Sponsored by: LVP/NCLR/AV

#### Colorado Vote: Congress and Governor



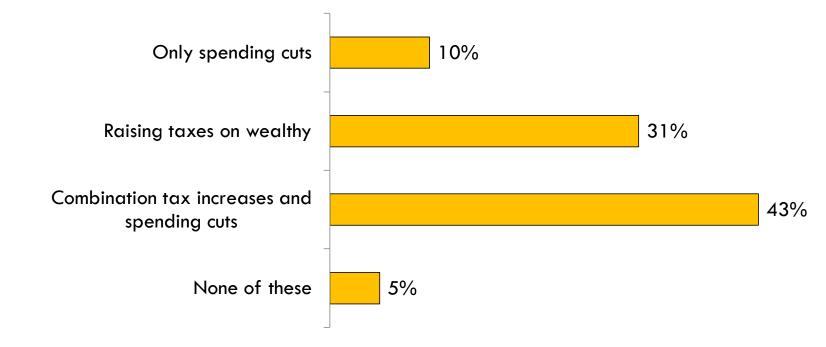
## Vote Motivation

Which of the following statements do you agree with most? I am voting in 2014 because I want to support the:



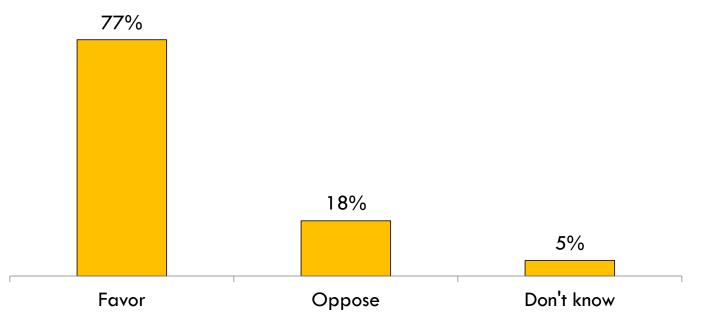
Source: Latino Decisions Election Eve 2014 Poll Sponsored by: LVP/NCLR/AV

# **Best Approach to Deficit**



Source: Latino Decisions Election Eve 2014 Poll Sponsored by: LVP/NCLR/AV

# Support Increase Minimum Wage

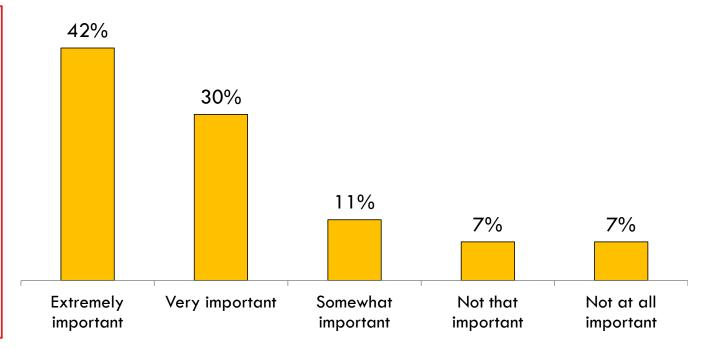


Source: Latino Decisions Election Eve 2014 Poll Sponsored by: LVP/NCLR/AV

Latino Decisions

#### Environment

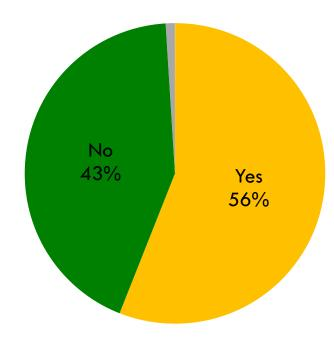
How important is it for federal government to take measures to reduce carbon pollution that causes climate change?



Source: Latino Decisions Election Eve 2014 Poll Sponsored by: LVP/NCLR/AV

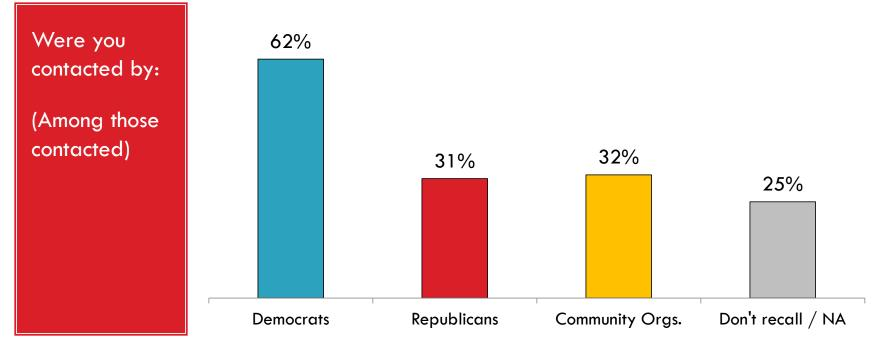
#### **Mobilization**

Were you contacted about voting or registering to vote?



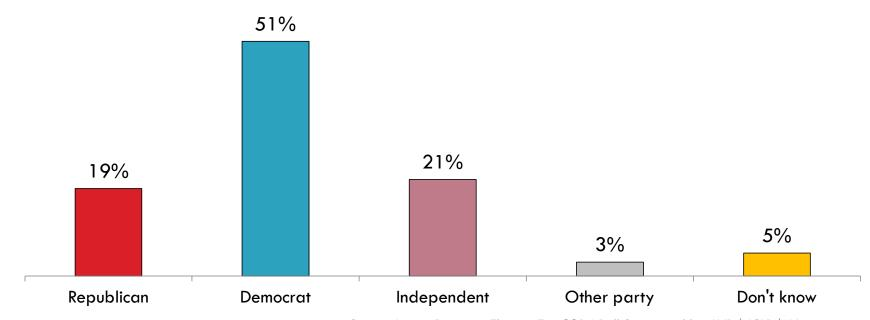
Source: Latino Decisions Election Eve 2014 Poll Sponsored by: LVP/NCLR/AV

# Mobilization by Source



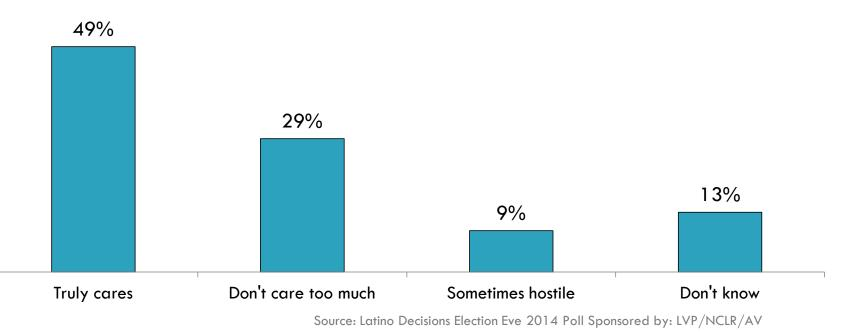
Source: Latino Decisions Election Eve 2014 Poll Sponsored by: LVP/NCLR/AV

#### Party Identification

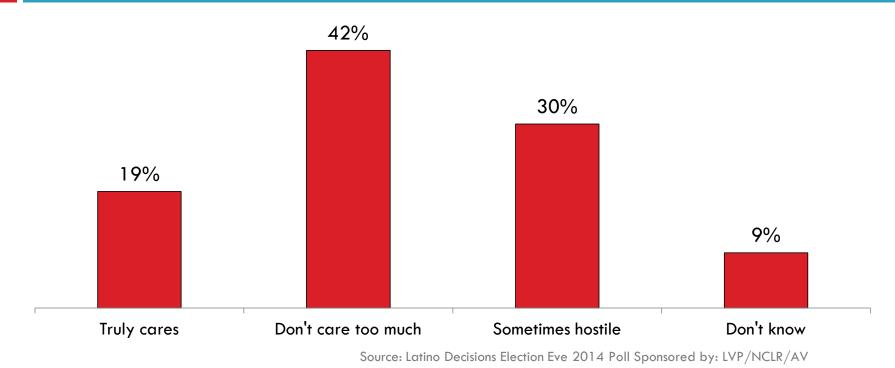


Source: Latino Decisions Election Eve 2014 Poll Sponsored by: LVP/NCLR/AV

#### View of Democratic Party Toward Latino Community

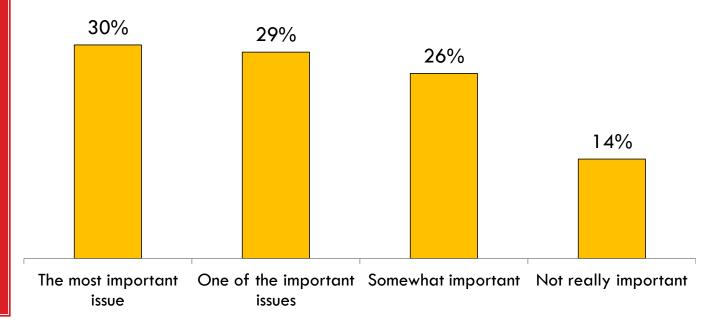


#### View of Republican Party Toward Latino Community



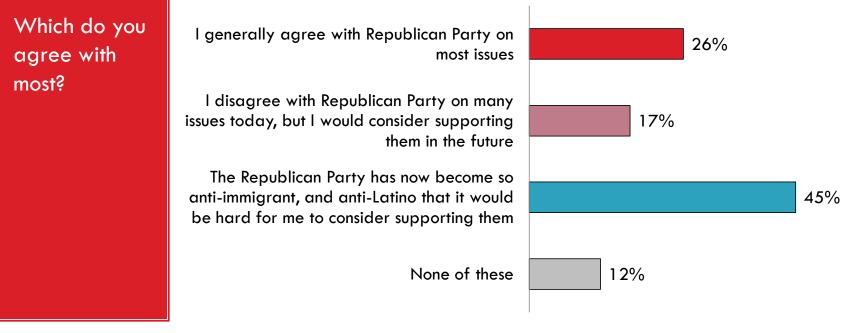
# **Immigration Salience**

How important is the issue of immigration in your decision to vote, and who to vote for in this election?



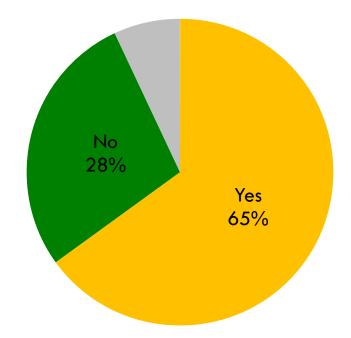
Source: Latino Decisions Election Eve 2014 Poll Sponsored by: LVP/NCLR/AV

# **Republican Party Standing**



## Ties to Undocumented Immigrants

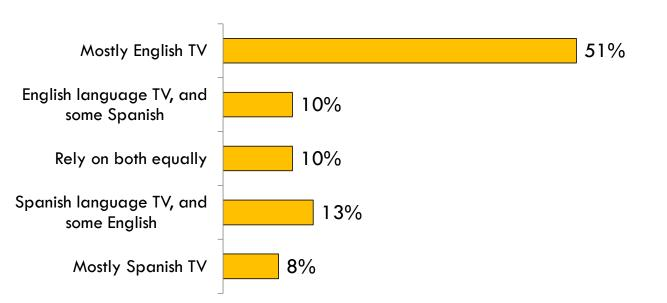
Do you happen to know somebody who is an undocumented immigrant?



Source: Latino Decisions Election Eve 2014 Poll Sponsored by: LVP/NCLR/AV

# Language Media Consumption

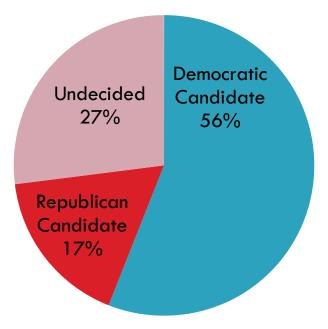
When it comes to news and information about politics and elections, how often do you use or rely on Spanish language television or English language television



Source: Latino Decisions Election Eve 2014 Poll Sponsored by: LVP/NCLR/AV

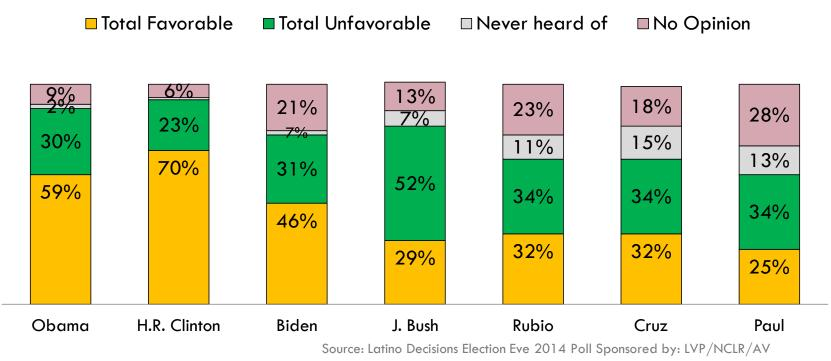
## 2016 Presidential Election

If the 2016 Presidential election were held today, would you vote for the Democratic candidate for President, or the Republican candidate for President?



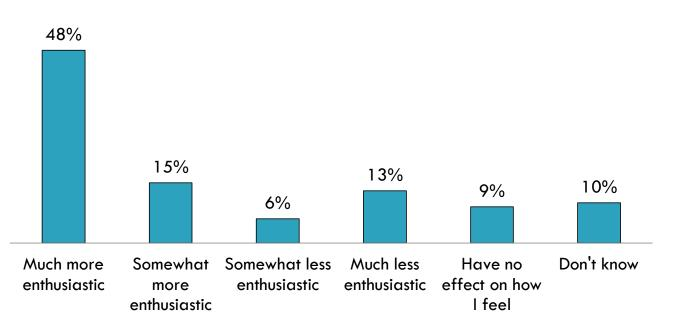
Source: Latino Decisions Election Eve 2014 Poll Sponsored by: LVP/NCLR/AV

#### **Favorability National Political Figures**



## **Executive Action Impact on Democrats**

If President **Obama enacts** this executive order before the end of this year would that make you feel more / less enthusiastic about the Democratic Party?



Source: Latino Decisions Election Eve 2014 Poll Sponsored by: LVP/NCLR/AV

#### Block Executive Action Impact on GOP

If Republicans 49% block President Obama from taking any action on immigration would that 19% make you feel 13% more / less 7% 6% 5% enthusiastic about the Republican Don't know Much more Somewhat Somewhat less Much less Have no Party? enthusiastic effect on how enthusiastic enthusiastic more enthusiastic l feel

Source: Latino Decisions Election Eve 2014 Poll Sponsored by: LVP/NCLR/AV

#### www.LatinoVote2014.com

#### LatinoDecisions.com

